



#### TOP QUALITY SINCE 1978

# MAINTENANCE & HYDRAULIC TOOLS FOR BEARINGS AND TRANSMISSION PARTS





The bearing is at the heart of the triangle. We have specialized in the development and supply of industrial special tools for the Monitoring, Mounting and Dismounting of bearings and transmission parts. In our philosophy, they are inseparable.

## MAINTENANCE AND HYDRAULIC TOOLS FOR BEARINGS AND TRANSMISSION PARTS

Bega Special Tools manufactures and distributes special tools for the safe and cost-effective mounting and dismounting of bearings and transmission parts. The tools are used in production and maintenance departments in MRO and OEM companies. We serve all types of industries, offering special solutions for the Wind, Rail, Mining and Steel industries. We aim to improve the quality of maintenance and installation of rotating parts in machines, thus extending their economic life.

BETEX® is a registered trademark of Bega International bv.



Dear reader,

In this catalogue you will find our BETEX® tools programme for maintenance (MRO) and production (OEM).

MOUNTING : induction heaters (low and middle frequency),

electrical heaters, mounting tools

DISMOUNTING : mechanical and hydraulic pullers up to 150 tonnes,

various auxiliary tools

HYDRAULICS : cylinders, pumps, jacks, workshop presses

ALIGNMENT & MONITORING : shims, alignment computers, checkers for bearings, temperature,

noise, vibration

LUBRICATION : Perma automatic lubrication systems

(catalogue on request)



For further information and details of a nearby dealer, please contact: sales@bega.nl.

# BEEK





6-45

**Mounting** 

46-79

**Dismounting** 





140-150

**Alignment / Monitoring** 







## **INDEX**

## **Mounting**

About Betex® induction heaters6-9	Betex ACHC – hollow90
Portable models	Betex ADHC - hollow, double acting91
Betex Cone heater	Aluminium cylinders with lock nut
Betex iDuctor 1 – handheld11-12	Betex ALNC – load return single acting92
Betex 24 XLDi portable – heating cap. 10 kg	Hand pumps 700 bar
Betex 22 ELDi portable – heating cap. 20 kg	Betex PB/HC – steel, heavy duty
Betex 24 RLDi TURBO – heating cap. 50 kg	Betex AHP – aluminium94
Bench top models	Betex HP 35 – steel heavy-duty 3.5 liter
Betex 22 ESDi – heating cap. 65 kg	Betex HP 80 – steel heavy-duty 8 liter
	Foot pumps 700 bar
Betex 24 RSDi TURBO – heating cap. 150 kg	Betex FHB steel
Betex 38 ESD – heating cap. 150 kg	Air pumps, air-hydraulic, 700 bar
Betex 40 RSD / 40 RSDm TURBO - heating cap. 350 kg	Betex AP 92198
Mobile models	Betex AP 1600/3000
Betex 38 ZFD – heating cap. 300 kg	
Betex 40 RMD TURBO – heating cap. 600 kg	Betex AP 8000
Heavy duty models	Electric pumps, electro-hydraulic, 700 bar
Betex SUPER – heating cap. 600 kg	Betex EP 13 – 3 liter
Betex SUPER TURBO – heating cap. 1200 kg	Betex EP 18 – 8 liter
Betex GIANT – heating cap. 3500 kg24	Betex EP 211 – 11 liter
Betex GIANT TURBO – heating cap. 12000 kg25	Betex EP 320 – 20 liter
Industrial applications induction heaters in industry	Betex EP 420 – 20 liter
Specials – custom made31	Ultra high pressure aluminium pumps
Middle frequency technology	Betex AHP/UHP hand pump – 1000/1500/2800 bar 106
Induction heaters for mounting & dismounting32-38	Betex UHAP / UHAP ultra high pressure air pump – 2800 bar 107
Technical details induction heaters	Accessories 700 bar
Portable models	Hydraulic accessories, oil
Bench top models	Jacks
Mobile, heavy duty models	Betex CJ series
Middle frequent	Betex Toe series – toe jacks
Betex Impact 33 & 39	
Detex impact 55 & 55 44-45	Betex PPK portable power kits
Dismounting	Hydraulic spreaders & lifting wedges  Betex 15 TL / 15 TLS / 25 TLS – hydr. spreaders / lifting wedges 116
Mechanical pullers	Betex HLW – 18t hydr. lifting wedge
Mechanical pullers	Betex HLW – 18t hydr. lifting wedge
Mechanical pullers Betex MSP	Betex HLW – 18t hydr. lifting wedge
Mechanical pullers         46           Betex MSP         46           Betex KZZ key-extractor         47	Betex HLW – 18t hydr. lifting wedge
Mechanical pullers         46           Betex MSP         47           Betex KZZ key-extractor         47           Betex mechanical pullers         48-53	Betex HLW – 18t hydr. lifting wedge
Mechanical pullers         46           Betex MSP         46           Betex KZZ key-extractor         47           Betex mechanical pullers         48-53           Hydraulic pullers	Betex HLW – 18t hydr. lifting wedge
Mechanical pullers         46           Betex MSP         46           Betex KZZ key-extractor         47           Betex mechanical pullers         48-53           Hydraulic pullers         54-59           Betex HP, HSP, HXP, Tri-section pullers, HPP         54-59	Betex HLW – 18t hydr. lifting wedge
Mechanical pullers         46           Betex MSP         46           Betex KZZ key-extractor         47           Betex mechanical pullers         48-53           Hydraulic pullers         54-59           Accessory sets         54-59	Betex HLW – 18t hydr. lifting wedge
Mechanical pullers         46           Betex MSP         46           Betex KZZ key-extractor         47           Betex mechanical pullers         48-53           Hydraulic pullers         54-59           Betex HP, HSP, HXP, Tri-section pullers, HPP         54-59           Accessory sets         54-59           Betex bearing spitters, tri-section plates         60-61	Betex HLW – 18t hydr. lifting wedge       117         Betex MFS – 7t mech. flange spreader       118         Betex PFS – 10t hydr. flange spreaders       119         Betex HNS – nut splitters       120         Workshoppresses       120         Betex WSP, hand, air, electric, 10, 25 ton       121         Betex WSPM, hand and/or feet operated, 15, 30, 50 ton       122-123
Mechanical pullersBetex MSP46Betex KZZ key-extractor47Betex mechanical pullers48-53Hydraulic pullers48-53Betex HP, HSP, HXP, Tri-section pullers, HPP54-59Accessory sets54-59Betex bearing spitters, tri-section plates60-61Mobile hydraulic pullers	Betex HLW – 18t hydr. lifting wedge       117         Betex MFS – 7t mech. flange spreader       118         Betex PFS – 10t hydr. flange spreaders       119         Betex HNS – nut splitters       120         Workshoppresses       120         Betex WSP, hand, air, electric, 10, 25 ton       121         Betex WSPM, hand and/or feet operated, 15, 30, 50 ton       122-123         Betex WSPE, electric, 30-300 ton       124-127
Mechanical pullersBetex MSP46Betex KZZ key-extractor47Betex mechanical pullers48-53Hydraulic pullers54-59Betex HP, HSP, HXP, Tri-section pullers, HPP54-59Accessory sets54-59Betex bearing spitters, tri-section plates60-61Mobile hydraulic pullers62-63Betex Mobipullers62-63	Betex HLW – 18t hydr. lifting wedge       117         Betex MFS – 7t mech. flange spreader       118         Betex PFS – 10t hydr. flange spreaders       119         Betex HNS – nut splitters       120         Workshoppresses       120         Betex WSP, hand, air, electric, 10, 25 ton       121         Betex WSPM, hand and/or feet operated, 15, 30, 50 ton       122-123         Betex WSPE, electric, 30-300 ton       124-127         Betex PFPE, portal presses, 80-300 ton       128-129
Mechanical pullers       46         Betex MSP       46         Betex KZZ key-extractor       47         Betex mechanical pullers       48-53         Hydraulic pullers       8         Betex HP, HSP, HXP, Tri-section pullers, HPP       54-59         Accessory sets       8         Betex bearing spitters, tri-section plates       60-61         Mobile hydraulic pullers       62-63         Betex HXPC 50 ton - 2/3-arm puller       64-65	Betex HLW – 18t hydr. lifting wedge       117         Betex MFS – 7t mech. flange spreader       118         Betex PFS – 10t hydr. flange spreaders       119         Betex HNS – nut splitters       120         Workshoppresses       120         Betex WSP, hand, air, electric, 10, 25 ton       121         Betex WSPM, hand and/or feet operated, 15, 30, 50 ton       122-123         Betex WSPE, electric, 30-300 ton       124-127         Betex PFPE, portal presses, 80-300 ton       128-129         Specials - rail workshop tools       128-129
Mechanical pullers       46         Betex MSP       46         Betex KZZ key-extractor       47         Betex mechanical pullers       48-53         Hydraulic pullers       54-59         Accessory sets       8         Betex bearing spitters, tri-section plates       60-61         Mobile hydraulic pullers       62-63         Betex MXPC 50 ton - 2/3-arm puller       64-65         Betex HXPM 50 ton - 2-arm puller       66-67	Betex HLW – 18t hydr. lifting wedge       117         Betex MFS – 7t mech. flange spreader       118         Betex PFS – 10t hydr. flange spreaders       119         Betex HNS – nut splitters       120         Workshoppresses       120         Betex WSP, hand, air, electric, 10, 25 ton       121         Betex WSPM, hand and/or feet operated, 15, 30, 50 ton       122-123         Betex WSPE, electric, 30-300 ton       124-127         Betex PFPE, portal presses, 80-300 ton       128-129         Specials - rail workshop tools       130         Hydraulic wheel set press Betex HWS       130
Mechanical pullers       46         Betex MSP       46         Betex KZZ key-extractor       47         Betex mechanical pullers       48-53         Hydraulic pullers       54-59         Betex HP, HSP, HXP, Tri-section pullers, HPP       54-59         Accessory sets       58         Betex bearing spitters, tri-section plates       60-61         Mobile hydraulic pullers       62-63         Betex Mobipullers       62-63         Betex HXPC 50 ton – 2/3-arm puller       64-65         Betex HXPM 50 ton – 2-arm puller       66-67         Betex HXPM 50 ton – 2/3-arm puller       68-69	Betex HLW – 18t hydr. lifting wedge       117         Betex MFS – 7t mech. flange spreader       118         Betex PFS – 10t hydr. flange spreaders       119         Betex HNS – nut splitters       120         Workshoppresses       120         Betex WSP, hand, air, electric, 10, 25 ton       121         Betex WSPM, hand and/or feet operated, 15, 30, 50 ton       122-123         Betex WSPE, electric, 30-300 ton       124-127         Betex PFPE, portal presses, 80-300 ton       128-129         Specials - rail workshop tools       128-129
Mechanical pullers       46         Betex MSP       46         Betex KZZ key-extractor       47         Betex mechanical pullers       48-53         Hydraulic pullers       48-53         Betex HP, HSP, HXP, Tri-section pullers, HPP       54-59         Accessory sets       8         Betex bearing spitters, tri-section plates       60-61         Mobile hydraulic pullers       62-63         Betex MObipullers       62-63         Betex HXPC 50 ton - 2/3-arm puller       64-65         Betex HXPM 50 ton - 2-arm puller       66-67         Betex HXPM 50 ton - 2/3-arm puller       68-69         Betex HXPM 100 ton - 2-arm puller       70-71	Betex HLW – 18t hydr. lifting wedge       117         Betex MFS – 7t mech. flange spreader       118         Betex PFS – 10t hydr. flange spreaders       119         Betex HNS – nut splitters       120         Workshoppresses       Betex WSP, hand, air, electric, 10, 25 ton       121         Betex WSPM, hand and/or feet operated, 15, 30, 50 ton       122-123         Betex WSPE, electric, 30-300 ton       124-127         Betex PFPE, portal presses, 80-300 ton       128-129         Specials - rail workshop tools       130         Hydraulic wheel set press Betex HWS       130         Hydraulic rims press       131
Mechanical pullers       46         Betex MSP       46         Betex KZZ key-extractor       47         Betex mechanical pullers       48-53         Hydraulic pullers       48-53         Betex HP, HSP, HXP, Tri-section pullers, HPP       54-59         Accessory sets       8         Betex bearing spitters, tri-section plates       60-61         Mobile hydraulic pullers       62-63         Betex Mobipullers       62-63         Betex HXPC 50 ton - 2/3-arm puller       64-65         Betex HXPM 50 ton - 2-arm puller       66-67         Betex HXPM 100 ton - 2-arm puller       70-71         Betex HXPM 100 ton - 2/3-arm puller       72-73	Betex HLW – 18t hydr. lifting wedge       117         Betex MFS – 7t mech. flange spreader       118         Betex PFS – 10t hydr. flange spreaders       119         Betex HNS – nut splitters       120         Workshoppresses       120         Betex WSP, hand, air, electric, 10, 25 ton       121         Betex WSPM, hand and/or feet operated, 15, 30, 50 ton       122-123         Betex WSPE, electric, 30-300 ton       124-127         Betex PFPE, portal presses, 80-300 ton       128-129         Specials - rail workshop tools       130         Hydraulic wheel set press Betex HWS       130
Mechanical pullers       46         Betex MSP       46         Betex KZZ key-extractor       47         Betex mechanical pullers       48-53         Hydraulic pullers       54-59         Betex HP, HSP, HXP, Tri-section pullers, HPP       54-59         Accessory sets       5         Betex bearing spitters, tri-section plates       60-61         Mobile hydraulic pullers       62-63         Betex Mobipullers       62-63         Betex HXPC 50 ton - 2/3-arm puller       64-65         Betex HXPM 50 ton - 2-arm puller       66-67         Betex HXPM 50 ton - 2/3-arm puller       68-69         Betex HXPM 100 ton - 2-arm puller       70-71         Betex HXPM 150 ton - 3-arm puller       72-73         Betex HXPM 150 ton - 3-arm puller       74-75	Betex HLW – 18t hydr. lifting wedge       117         Betex MFS – 7t mech. flange spreader       118         Betex PFS – 10t hydr. flange spreaders       119         Betex HNS – nut splitters       120         Workshoppresses       Betex WSP, hand, air, electric, 10, 25 ton       121         Betex WSPM, hand and/or feet operated, 15, 30, 50 ton       122-123         Betex WSPE, electric, 30-300 ton       124-127         Betex PFPE, portal presses, 80-300 ton       128-129         Specials - rail workshop tools       130         Hydraulic wheel set press Betex HWS       130         Hydraulic rims press       131         Betex Mobilift work benches       133
Mechanical pullers       46         Betex MSP       46         Betex KZZ key-extractor       47         Betex mechanical pullers       48-53         Hydraulic pullers       48-53         Betex HP, HSP, HXP, Tri-section pullers, HPP       54-59         Accessory sets       8         Betex bearing spitters, tri-section plates       60-61         Mobile hydraulic pullers       62-63         Betex Mobipullers       62-63         Betex HXPC 50 ton - 2/3-arm puller       64-65         Betex HXPM 50 ton - 2-arm puller       66-67         Betex HXPM 100 ton - 2-arm puller       70-71         Betex HXPM 100 ton - 2/3-arm puller       72-73	Betex HLW – 18t hydr. lifting wedge       117         Betex MFS – 7t mech. flange spreader       118         Betex PFS – 10t hydr. flange spreaders       119         Betex HNS – nut splitters       120         Workshoppresses       120         Betex WSP, hand, air, electric, 10, 25 ton       121         Betex WSPB, hand and/or feet operated, 15, 30, 50 ton       122-123         Betex WSPE, electric, 30-300 ton       124-127         Betex PFPE, portal presses, 80-300 ton       128-129         Specials - rail workshop tools       130         Hydraulic wheel set press Betex HWS       130         Hydraulic rims press       131         Betex Mobilift work benches       133         Hydraulics safety tips       134-135
Mechanical pullers       46         Betex MSP       46         Betex KZZ key-extractor       47         Betex mechanical pullers       48-53         Hydraulic pullers       54-59         Betex HP, HSP, HXP, Tri-section pullers, HPP       54-59         Accessory sets       5         Betex bearing spitters, tri-section plates       60-61         Mobile hydraulic pullers       62-63         Betex Mobipullers       62-63         Betex HXPC 50 ton - 2/3-arm puller       64-65         Betex HXPM 50 ton - 2-arm puller       66-67         Betex HXPM 50 ton - 2/3-arm puller       68-69         Betex HXPM 100 ton - 2-arm puller       70-71         Betex HXPM 150 ton - 3-arm puller       72-73         Betex HXPM 150 ton - 3-arm puller       74-75	Betex HLW – 18t hydr. lifting wedge       117         Betex MFS – 7t mech. flange spreader       118         Betex PFS – 10t hydr. flange spreaders       119         Betex HNS – nut splitters       120         Workshoppresses       Betex WSP, hand, air, electric, 10, 25 ton       121         Betex WSPM, hand and/or feet operated, 15, 30, 50 ton       122-123         Betex WSPE, electric, 30-300 ton       124-127         Betex PFPE, portal presses, 80-300 ton       128-129         Specials - rail workshop tools       130         Hydraulic wheel set press Betex HWS       130         Hydraulic rims press       131         Betex Mobilift work benches       133
Mechanical pullers       46         Betex MSP       46         Betex KZZ key-extractor       47         Betex mechanical pullers       48-53         Hydraulic pullers       8         Betex HP, HSP, HXP, Tri-section pullers, HPP       54-59         Accessory sets       8         Betex bearing spitters, tri-section plates       60-61         Mobile hydraulic pullers       62-63         Betex MObipullers       62-63         Betex HXPC 50 ton - 2/3-arm puller       64-65         Betex HXPM 50 ton - 2-arm puller       66-67         Betex HXPM 100 ton - 2/3-arm puller       70-71         Betex HXPM 100 ton - 2/3-arm puller       72-73         Betex HXPM 150 ton - 3-arm puller       74-75         Betex BPP & BPPS Bearing Puller Pusher       76-79	Betex HLW – 18t hydr. lifting wedge       117         Betex MFS – 7t mech. flange spreader       118         Betex PFS – 10t hydr. flange spreaders       119         Betex HNS – nut splitters       120         Workshoppresses       120         Betex WSP, hand, air, electric, 10, 25 ton       121         Betex WSPB, hand and/or feet operated, 15, 30, 50 ton       122-123         Betex WSPE, electric, 30-300 ton       124-127         Betex PFPE, portal presses, 80-300 ton       128-129         Specials - rail workshop tools       130         Hydraulic wheel set press Betex HWS       130         Hydraulic rims press       131         Betex Mobilift work benches       133         Hydraulics safety tips       134-135
Mechanical pullers       46         Betex MSP       46         Betex KZZ key-extractor       47         Betex mechanical pullers       48-53         Hydraulic pullers       54-59         Betex HP, HSP, HXP, Tri-section pullers, HPP       54-59         Accessory sets       5         Betex bearing spitters, tri-section plates       60-61         Mobile hydraulic pullers       62-63         Betex Mobipullers       62-63         Betex HXPC 50 ton - 2/3-arm puller       64-65         Betex HXPM 50 ton - 2-arm puller       66-67         Betex HXPM 50 ton - 2/3-arm puller       68-69         Betex HXPM 100 ton - 2-arm puller       70-71         Betex HXPM 150 ton - 3-arm puller       72-73         Betex HXPM 150 ton - 3-arm puller       74-75	Betex HLW – 18t hydr. lifting wedge       117         Betex MFS – 7t mech. flange spreader       118         Betex PFS – 10t hydr. flange spreaders       119         Betex HNS – nut splitters       120         Workshoppresses       120         Betex WSP, hand, air, electric, 10, 25 ton       121         Betex WSPM, hand and/or feet operated, 15, 30, 50 ton       122-123         Betex WSPE, electric, 30-300 ton       124-127         Betex PFPE, portal presses, 80-300 ton       128-129         Specials - rail workshop tools       130         Hydraulic wheel set press Betex HWS       130         Hydraulic rims press       131         Betex Mobilift work benches       133         Hydraulics safety tips       134-135         Selecting the right setup       136-139
Mechanical pullers       46         Betex MSP       47         Betex mechanical pullers       48-53         Hydraulic pullers       48-53         Betex HP, HSP, HXP, Tri-section pullers, HPP       54-59         Accessory sets       54-59         Betex bearing spitters, tri-section plates       60-61         Mobile hydraulic pullers       62-63         Betex Mobipullers       62-63         Betex HXPC 50 ton - 2/3-arm puller       64-65         Betex HXPM 50 ton - 2-arm puller       66-67         Betex HXPM 50 ton - 2/3-arm puller       68-69         Betex HXPM 100 ton - 2/3-arm puller       70-71         Betex HXPM 150 ton - 3-arm puller       72-73         Betex HXPM 150 ton - 3-arm puller       74-75         Betex BPP & BPPS Bearing Puller Pusher       76-79	Betex HLW – 18t hydr. lifting wedge       117         Betex MFS – 7t mech. flange spreader       118         Betex PFS – 10t hydr. flange spreaders       119         Betex HNS – nut splitters       120         Workshoppresses       120         Betex WSP, hand, air, electric, 10, 25 ton       121         Betex WSPM, hand and/or feet operated, 15, 30, 50 ton       122-123         Betex WSPE, electric, 30-300 ton       124-127         Betex PFPE, portal presses, 80-300 ton       128-129         Specials - rail workshop tools       130         Hydraulic wheel set press Betex HWS       130         Hydraulic rims press       131         Betex Mobilift work benches       133         Hydraulics safety tips       134-135         Selecting the right setup       136-139
Mechanical pullers       46         Betex MSP       46         Betex KZZ key-extractor       47         Betex mechanical pullers       48-53         Hydraulic pullers       8         Betex HP, HSP, HXP, Tri-section pullers, HPP       54-59         Accessory sets       8         Betex bearing spitters, tri-section plates       60-61         Mobile hydraulic pullers       62-63         Betex MObipullers       62-63         Betex HXPC 50 ton - 2/3-arm puller       64-65         Betex HXPM 50 ton - 2-arm puller       66-67         Betex HXPM 100 ton - 2/3-arm puller       70-71         Betex HXPM 100 ton - 2/3-arm puller       72-73         Betex HXPM 150 ton - 3-arm puller       74-75         Betex BPP & BPPS Bearing Puller Pusher       76-79	Betex HLW – 18t hydr. lifting wedge       117         Betex MFS – 7t mech. flange spreader       118         Betex PFS – 10t hydr. flange spreaders       119         Betex HNS – nut splitters       120         Workshoppresses       120         Betex WSP, hand, air, electric, 10, 25 ton       121         Betex WSPB, hand and/or feet operated, 15, 30, 50 ton       122-123         Betex WSPE, electric, 30-300 ton       124-127         Betex PFPE, portal presses, 80-300 ton       128-129         Specials - rail workshop tools       130         Hydraulic wheel set press Betex HWS       130         Hydraulic rims press       131         Betex Mobilift work benches       133         Hydraulics safety tips       134-135
Mechanical pullers       46         Betex MSP       46         Betex KZZ key-extractor       47         Betex mechanical pullers       48-53         Hydraulic pullers       54-59         Betex HP, HSP, HXP, Tri-section pullers, HPP       54-59         Accessory sets       5         Betex bearing spitters, tri-section plates       60-61         Mobile hydraulic pullers       62-63         Betex Mobipullers       62-63         Betex HXPC 50 ton - 2/3-arm puller       64-65         Betex HXPM 50 ton - 2-arm puller       66-67         Betex HXPM 100 ton - 2-arm puller       68-69         Betex HXPM 100 ton - 2/3-arm puller       70-71         Betex HXPM 150 ton - 3-arm puller       72-73         Betex BPP & BPPS Bearing Puller Pusher       76-79         Hydraulics         Explanation cylinders       80         Cylinders, spring return, single acting	Betex HLW – 18t hydr. lifting wedge       117         Betex MFS – 7t mech. flange spreader       118         Betex PFS – 10t hydr. flange spreaders       119         Betex HNS – nut splitters       120         Workshoppresses       120         Betex WSP, hand, air, electric, 10, 25 ton       121         Betex WSPM, hand and/or feet operated, 15, 30, 50 ton       122-123         Betex WSPE, electric, 30-300 ton       124-127         Betex PFPE, portal presses, 80-300 ton       128-129         Specials - rail workshop tools       130         Hydraulic wheel set press Betex HWS       130         Hydraulic rims press       131         Betex Mobilift work benches       133         Hydraulics safety tips       134-135         Selecting the right setup       136-139
Mechanical pullers       46         Betex MSP       47         Betex mechanical pullers       48-53         Hydraulic pullers       48-53         Betex HP, HSP, HXP, Tri-section pullers, HPP       54-59         Accessory sets       54-59         Betex bearing spitters, tri-section plates       60-61         Mobile hydraulic pullers       62-63         Betex Mobipullers       62-63         Betex HXPM 50 ton - 2/3-arm puller       64-65         Betex HXPM 50 ton - 2-arm puller       66-67         Betex HXPM 50 ton - 2/3-arm puller       68-69         Betex HXPM 100 ton - 2/3-arm puller       70-71         Betex HXPM 150 ton - 3-arm puller       72-73         Betex BPP & BPPS Bearing Puller Pusher       76-79         Hydraulics         Explanation cylinders       80	Betex HLW – 18t hydr. lifting wedge       117         Betex MFS – 7t mech. flange spreader       118         Betex PFS – 10t hydr. flange spreaders       119         Betex HNS – nut splitters       120         Workshoppresses       120         Betex WSP, hand, air, electric, 10, 25 ton       121         Betex WSPM, hand and/or feet operated, 15, 30, 50 ton       122-123         Betex WSPE, electric, 30-300 ton       124-127         Betex PFPE, portal presses, 80-300 ton       128-129         Specials - rail workshop tools       130         Hydraulic wheel set press Betex HWS       130         Hydraulic rims press       131         Betex Mobilift work benches       133         Hydraulics safety tips       134-135         Selecting the right setup       136-139         Alignment / Monitoring         Shims
Mechanical pullers       46         Betex MSP       46         Betex KZZ key-extractor       47         Betex mechanical pullers       48-53         Hydraulic pullers       54-59         Betex HP, HSP, HXP, Tri-section pullers, HPP       54-59         Accessory sets       5         Betex bearing spitters, tri-section plates       60-61         Mobile hydraulic pullers       62-63         Betex Mobipullers       62-63         Betex HXPC 50 ton - 2/3-arm puller       64-65         Betex HXPM 50 ton - 2-arm puller       66-67         Betex HXPM 100 ton - 2-arm puller       68-69         Betex HXPM 100 ton - 2/3-arm puller       70-71         Betex HXPM 150 ton - 3-arm puller       72-73         Betex BPP & BPPS Bearing Puller Pusher       76-79         Hydraulics         Explanation cylinders       80         Cylinders, spring return, single acting	Betex HLW – 18t hydr. lifting wedge       117         Betex MFS – 7t mech. flange spreader       118         Betex PFS – 10t hydr. flange spreaders       119         Betex HNS – nut splitters       120         Workshoppresses       120         Betex WSP, hand, air, electric, 10, 25 ton       121         Betex WSPB, hand and/or feet operated, 15, 30, 50 ton       122-123         Betex WSPE, electric, 30-300 ton       124-127         Betex PFPE, portal presses, 80-300 ton       128-129         Specials - rail workshop tools       130         Hydraulic wheel set press Betex HWS       130         Hydraulic rims press       131         Betex Mobilift work benches       133         Hydraulics safety tips       134-135         Selecting the right setup       136-139
Mechanical pullers       46         Betex MSP       46         Betex KZZ key-extractor       47         Betex mechanical pullers       48-53         Hydraulic pullers       8         Betex HP, HSP, HXP, Tri-section pullers, HPP       54-59         Accessory sets       8         Betex bearing spitters, tri-section plates       60-61         Mobile hydraulic pullers       62-63         Betex Mobipullers       62-63         Betex HXPC 50 ton - 2/3-arm puller       64-65         Betex HXPM 50 ton - 2-arm puller       66-67         Betex HXPM 100 ton - 2-arm puller       70-71         Betex HXPM 100 ton - 2/3-arm puller       72-73         Betex HXPM 150 ton - 3-arm puller       74-75         Betex BPP & BPPS Bearing Puller Pusher       76-79         Hydraulics         Explanation cylinders       80         Cylinders, spring return, single acting         Betex NSSS - standard       81         Betex NSLS - flat cylinder, low height       82	Betex HLW – 18t hydr. lifting wedge       117         Betex MFS – 7t mech. flange spreader       118         Betex PFS – 10t hydr. flange spreaders       119         Betex HNS – nut splitters       120         Workshoppresses       120         Betex WSP, hand, air, electric, 10, 25 ton       121         Betex WSPM, hand and/or feet operated, 15, 30, 50 ton       122-123         Betex WSPE, electric, 30-300 ton       124-127         Betex PFPE, portal presses, 80-300 ton       128-129         Specials - rail workshop tools       130         Hydraulic wheel set press Betex HWS       130         Hydraulic rims press       131         Betex Mobilift work benches       133         Hydraulics safety tips       134-135         Selecting the right setup       136-139         Alignment / Monitoring         Shims       Shims, solid or peel-off – case sets       140-142         Shaft alignment computers
Mechanical pullers       46         Betex MSP       46         Betex KZZ key-extractor       47         Betex mechanical pullers       48-53         Hydraulic pullers       48-53         Betex HP, HSP, HXP, Tri-section pullers, HPP       54-59         Accessory sets       8         Betex bearing spitters, tri-section plates       60-61         Mobile hydraulic pullers       62-63         Betex Mobipullers       62-63         Betex HXPC 50 ton - 2/3-arm puller       64-65         Betex HXPM 50 ton - 2-arm puller       66-67         Betex HXPM 50 ton - 2-arm puller       70-71         Betex HXPM 100 ton - 2-arm puller       70-71         Betex HXPM 150 ton - 3-arm puller       72-73         Betex HXPM 150 ton - 3-arm puller       74-75         Betex BPP & BPPS Bearing Puller Pusher       76-79         Hydraulics         Explanation cylinders       80         Cylinders, spring return, single acting         Betex NSSS - standard       81         Betex NSCS - low height cylinder, short stroke       83	Betex HLW - 18t hydr. lifting wedge
Mechanical pullers       46         Betex MSP       46         Betex KZZ key-extractor       47         Betex mechanical pullers       48-53         Hydraulic pullers       8         Betex HP, HSP, HXP, Tri-section pullers, HPP       54-59         Accessory sets       8         Betex bearing spitters, tri-section plates       60-61         Mobile hydraulic pullers       62-63         Betex Mobipullers       62-63         Betex HXPC 50 ton - 2/3-arm puller       64-65         Betex HXPM 50 ton - 2-arm puller       66-67         Betex HXPM 100 ton - 2-arm puller       70-71         Betex HXPM 100 ton - 2/3-arm puller       72-73         Betex HXPM 150 ton - 3-arm puller       74-75         Betex BPP & BPPS Bearing Puller Pusher       76-79         Hydraulics         Explanation cylinders       80         Cylinders, spring return, single acting         Betex NSSS - standard       81         Betex NSCS - low height cylinder, short stroke       83         Betex NSHS - hollow cylinder       84	Betex HLW – 18t hydr. lifting wedge       117         Betex MFS – 7t mech. flange spreader       118         Betex PFS – 10t hydr. flange spreaders       119         Betex HNS – nut splitters       120         Workshoppresses       120         Betex WSP, hand, air, electric, 10, 25 ton       121         Betex WSPM, hand and/or feet operated, 15, 30, 50 ton       122-123         Betex WSPE, electric, 30-300 ton       124-127         Betex PFPE, portal presses, 80-300 ton       128-129         Specials - rail workshop tools       130         Hydraulic wheel set press Betex HWS       130         Hydraulic rims press       131         Betex Mobilift work benches       133         Hydraulics safety tips       134-135         Selecting the right setup       136-139         Alignment / Monitoring         Shims       Shims, solid or peel-off – case sets       140-142         Shaft alignment computers       143         Laser kit       143         Easy-laser E420, E540       144
Mechanical pullers       46         Betex MSP       46         Betex KZZ key-extractor       47         Betex mechanical pullers       48-53         Hydraulic pullers       48-53         Betex HP, HSP, HXP, Tri-section pullers, HPP       54-59         Accessory sets       5         Betex bearing spitters, tri-section plates       60-61         Mobile hydraulic pullers       62-63         Betex Mobipullers       62-63         Betex HXPC 50 ton - 2/3-arm puller       64-65         Betex HXPM 50 ton - 2-arm puller       66-67         Betex HXPM 50 ton - 2-arm puller       70-71         Betex HXPM 100 ton - 2-arm puller       70-71         Betex HXPM 150 ton - 3-arm puller       72-73         Betex HXPM 150 ton - 3-arm puller       74-75         Betex BPP & BPPS Bearing Puller Pusher       76-79         Hydraulics         Explanation cylinders       80         Cylinders, spring return, single acting         Betex NSSS - standard       81         Betx NSCS - low height cylinder, short stroke       83         Betx NSHS - hollow cylinder       84         Cylinders, load return, lock nut, single acting	Betex HLW - 18t hydr. lifting wedge
Mechanical pullers       46         Betex MSP       46         Betex KZZ key-extractor       47         Betex mechanical pullers       48-53         Hydraulic pullers       8         Betex HP, HSP, HXP, Tri-section pullers, HPP       54-59         Accessory sets       60-61         Betex bearing spitters, tri-section plates       60-61         Mobile hydraulic pullers       62-63         Betex MSPC 50 ton - 2/3-arm puller       64-65         Betex HXPM 50 ton - 2-arm puller       66-67         Betex HXPM 50 ton - 2/3-arm puller       68-69         Betex HXPM 100 ton - 2/3-arm puller       70-71         Betex HXPM 150 ton - 3-arm puller       72-73         Betex BPP & BPPS Bearing Puller Pusher       76-79         Hydraulics         Explanation cylinders       80         Cylinders, spring return, single acting       81         Betex NSSS - standard       81         Betex NSCS - low height cylinder, short stroke       83         Betex NSCS - low height cylinder, short stroke       83         Betex NSHS - hollow cylinder       84         Cylinders, load return, lock nut, single acting         Betex JLLC - high tonnage       85	Betex HLW - 18t hydr. lifting wedge
Mechanical pullers       46         Betex MSP       46         Betex KZZ key-extractor       47         Betex mechanical pullers       48-53         Hydraulic pullers       8         Betex HP, HSP, HXP, Tri-section pullers, HPP       54-59         Accessory sets       60-61         Betex bearing spitters, tri-section plates       60-61         Mobile hydraulic pullers       62-63         Betex MSPC 50 ton - 2/3-arm puller       64-65         Betex HXPM 50 ton - 2-arm puller       66-67         Betex HXPM 50 ton - 2/3-arm puller       70-71         Betex HXPM 100 ton - 2/3-arm puller       72-73         Betex HXPM 150 ton - 3-arm puller       74-75         Betex BPP & BPPS Bearing Puller Pusher       76-79         Hydraulics         Explanation cylinders       80         Cylinders, spring return, single acting       81         Betex NSSS - standard       81         Betex NSCS - low height cylinder, short stroke       83         Betex NSCS - low height cylinder, short stroke       83         Betex JLLC - high tonnage       85         Betex JLLC - high tonnage compact       85	Betex HLW – 18t hydr. lifting wedge       117         Betex MFS – 7t mech. flange spreader       118         Betex PFS – 10t hydr. flange spreaders       119         Betex HNS – nut splitters       120         Workshoppresses       120         Betex WSP, hand, air, electric, 10, 25 ton       121         Betex WSPM, hand and/or feet operated, 15, 30, 50 ton       122-123         Betex WSPE, electric, 30-300 ton       124-127         Betex PFPE, portal presses, 80-300 ton       128-129         Specials - rail workshop tools       130         Hydraulic wheel set press Betex HWS       130         Hydraulic rims press       131         Betex Mobilift work benches       133         Hydraulics safety tips       134-135         Selecting the right setup       136-139         Alignment / Monitoring         Shims       Shims, solid or peel-off – case sets       140-142         Shaft alignment computers         Laser kit       143         Easy-laser E420, E540       144         Belt alignment computers       145         BTA Easy-laser D90, E180       145         PAT laser alignment system       146
Mechanical pullers       46         Betex MSP       46         Betex KZZ key-extractor       47         Betex mechanical pullers       48-53         Hydraulic pullers       8         Betex HP, HSP, HXP, Tri-section pullers, HPP       54-59         Accessory sets       6         Betex bearing spitters, tri-section plates       60-61         Mobile hydraulic pullers       62-63         Betex Mobipullers       62-63         Betex MXPC 50 ton - 2/3-arm puller       64-65         Betex HXPM 50 ton - 2/3-arm puller       66-67         Betex HXPM 50 ton - 2/3-arm puller       70-71         Betex HXPM 100 ton - 2/3-arm puller       72-73         Betex HXPM 150 ton - 3-arm puller       74-75         Betex BPP & BPPS Bearing Puller Pusher       76-79         Hydraulics         Explanation cylinders       80         Cylinders, spring return, single acting         Betex NSSS - standard       81         Betex NSCS - low height cylinder, short stroke       83         Betex NSCS - low height cylinder, short stroke       83         Betex NSHS - hollow cylinder       84         Cylinders, load return, lock nut, single acting         Betex JLLC - high tonnage       85 <td>Betex HLW – 18t hydr. lifting wedge       117         Betex MFS – 7t mech. flange spreader       118         Betex PFS – 10t hydr. flange spreaders       119         Betex HNS – nut splitters       120         Workshoppresses       120         Betex WSP, hand, air, electric, 10, 25 ton       121         Betex WSPM, hand and/or feet operated, 15, 30, 50 ton       122-123         Betex WSPE, electric, 30-300 ton       124-127         Betex PFPE, portal presses, 80-300 ton       128-129         Specials - rail workshop tools       130         Hydraulic wheel set press Betex HWS       130         Hydraulic rims press       131         Betex Mobilift work benches       133         Hydraulics safety tips       134-135         Selecting the right setup       136-139         Alignment / Monitoring         Shims       Shims, solid or peel-off – case sets       140-142         Shaft alignment computers       143         Laser kit       143         Easy-laser E420, E540       144         Belt alignment computers       145         BTA Easy-laser D90, E180       145         PAT laser alignment system       146         Monitoring</td>	Betex HLW – 18t hydr. lifting wedge       117         Betex MFS – 7t mech. flange spreader       118         Betex PFS – 10t hydr. flange spreaders       119         Betex HNS – nut splitters       120         Workshoppresses       120         Betex WSP, hand, air, electric, 10, 25 ton       121         Betex WSPM, hand and/or feet operated, 15, 30, 50 ton       122-123         Betex WSPE, electric, 30-300 ton       124-127         Betex PFPE, portal presses, 80-300 ton       128-129         Specials - rail workshop tools       130         Hydraulic wheel set press Betex HWS       130         Hydraulic rims press       131         Betex Mobilift work benches       133         Hydraulics safety tips       134-135         Selecting the right setup       136-139         Alignment / Monitoring         Shims       Shims, solid or peel-off – case sets       140-142         Shaft alignment computers       143         Laser kit       143         Easy-laser E420, E540       144         Belt alignment computers       145         BTA Easy-laser D90, E180       145         PAT laser alignment system       146         Monitoring
Mechanical pullers       46         Betex MSP       46         Betex KZZ key-extractor       47         Betex mechanical pullers       48-53         Hydraulic pullers       54-59         Betex HP, HSP, HXP, Tri-section pullers, HPP       54-59         Accessory sets       60-61         Betex bearing spitters, tri-section plates       60-61         Mobile hydraulic pullers       62-63         Betex Mobipullers       62-63         Betex MXPC 50 ton - 2/3-arm puller       64-65         Betex HXPM 50 ton - 2/3-arm puller       66-67         Betex HXPM 50 ton - 2/3-arm puller       70-71         Betex HXPM 100 ton - 2/3-arm puller       72-73         Betex HXPM 150 ton - 3-arm puller       74-75         Betex BPP & BPPS Bearing Puller Pusher       76-79         Hydraulics         Explanation cylinders       80         Cylinders, spring return, single acting       81         Betex NSLS - flat cylinder, low height       82         Betex NSCS - low height cylinder, short stroke       83         Betex NSHS - hollow cylinder       84         Cylinders, load return, lock nut, single acting       85         Betex JLLC - high tonnage       85         Betex NDAC	Betex HLW - 18t hydr. lifting wedge
Mechanical pullers       46         Betex MSP       46         Betex KZZ key-extractor       47         Betex mechanical pullers       48-53         Hydraulic pullers       8         Betex HP, HSP, HXP, Tri-section pullers, HPP       54-59         Accessory sets       6         Betex bearing spitters, tri-section plates       60-61         Mobile hydraulic pullers       62-63         Betex Mobipullers       62-63         Betex MXPC 50 ton - 2/3-arm puller       64-65         Betex HXPM 50 ton - 2/3-arm puller       66-67         Betex HXPM 50 ton - 2/3-arm puller       70-71         Betex HXPM 100 ton - 2/3-arm puller       72-73         Betex HXPM 150 ton - 3-arm puller       74-75         Betex BPP & BPPS Bearing Puller Pusher       76-79         Hydraulics         Explanation cylinders       80         Cylinders, spring return, single acting         Betex NSSS - standard       81         Betex NSCS - low height cylinder, short stroke       83         Betex NSCS - low height cylinder, short stroke       83         Betex NSHS - hollow cylinder       84         Cylinders, load return, lock nut, single acting         Betex JLLC - high tonnage       85 <td>Betex HLW – 18t hydr. lifting wedge       117         Betex MFS – 7t mech. flange spreader       118         Betex PFS – 10t hydr. flange spreaders       119         Betex HNS – nut splitters       120         Workshoppresses       120         Betex WSP, hand, air, electric, 10, 25 ton       121         Betex WSPM, hand and/or feet operated, 15, 30, 50 ton       122-123         Betex WSPE, electric, 30-300 ton       124-127         Betex PFPE, portal presses, 80-300 ton       128-129         Specials - rail workshop tools       130         Hydraulic wheel set press Betex HWS       130         Hydraulic rims press       131         Betex Mobilift work benches       133         Hydraulics safety tips       134-135         Selecting the right setup       136-139         Alignment / Monitoring         Shims       Shims, solid or peel-off – case sets       140-142         Shaft alignment computers       143         Laser kit       143         Easy-laser E420, E540       144         Belt alignment computers       145         BTA Easy-laser D90, E180       145         PAT laser alignment system       146         Monitoring</td>	Betex HLW – 18t hydr. lifting wedge       117         Betex MFS – 7t mech. flange spreader       118         Betex PFS – 10t hydr. flange spreaders       119         Betex HNS – nut splitters       120         Workshoppresses       120         Betex WSP, hand, air, electric, 10, 25 ton       121         Betex WSPM, hand and/or feet operated, 15, 30, 50 ton       122-123         Betex WSPE, electric, 30-300 ton       124-127         Betex PFPE, portal presses, 80-300 ton       128-129         Specials - rail workshop tools       130         Hydraulic wheel set press Betex HWS       130         Hydraulic rims press       131         Betex Mobilift work benches       133         Hydraulics safety tips       134-135         Selecting the right setup       136-139         Alignment / Monitoring         Shims       Shims, solid or peel-off – case sets       140-142         Shaft alignment computers       143         Laser kit       143         Easy-laser E420, E540       144         Belt alignment computers       145         BTA Easy-laser D90, E180       145         PAT laser alignment system       146         Monitoring

Decibel meter 1500, 1510 / tachometer 1620 / stethoscope ELS14 ... 150

## BETEX



### **BETEX® INDUCTION HEATERS**

Bega develops, manufactures and sells a wide range of BETEX® induction heaters for professional use in industry and industrial services

Our induction heaters are used around the world, are reliable and user friendly.

- Standard and TURBO heaters (low frequency) are used to heat bearings and other transmission components for mounting purposes.
- MF Quick-Heaters (middle frequency) are used to heat all kinds of parts for mounting and dismounting purposes.



#### **OUR RANGE INCLUDES**

- Portable models
- Benchtop models
- Roll-around models
- Heavy-duty models
- Custom-made models
- Middle frequency models for mounting and dismounting.



#### **ADVANTAGES OF BETEX® INDUCTION HEATERS**

- √ Safety first!
- ✓ Environmentally friendly: no smoke, no open flames, no fumes, no oil waste.
- √ The energy saving alternative to traditional methods.
- Evenly distributed heating: the microprocessor controlled electronics prevent overheating and explosive heating.
- √ Robust design for working in industrial environments.
- √ For sealed (2RS-ZZ) and pre-lubricated bearings.
- ✓ Automatic power reduction.
- ✓ Automatic demagnetisation to <2A/cm.
  </p>
- ✓ Automatic reheat mode.
- ✓ Unique, user-friendly swivel-arm construction.
- √ Suitable for continuous use (24/7).
- ✓ Designed for MRO and OEM departments.
- √ 3-year warranty on electronic unit.
- ✓ Large choice from STANDARD and TURBO series, from 3.6 to 100 kVA.
- √ TURBO models: high output, very energy efficient.
- ✓ Practical solutions based on more than 38 years of experience.
- ✓ Complying with CE and IEC requirements.











#### **BETEX® INDUCTION HEATERS**

#### WHY USE INDUCTION HEATING?

Induction heating is a superior, fast and controlled heating method. It is a safe and environmentally-friendly alternative for traditional heating methods such as ovens, oil baths or blow torches. These methods cause smoke, fumes or oil waste and are hazardous for personal health and safety.

#### FOR BEARINGS AND OTHER COMPONENTS

BETEX® induction heaters are versatile and can be used for the heating of gear wheels, bushes, couplings, etc. It is common knowledge that a correct mounting method extends bearing life. Even, tension-free heating prevents unnecessary damage and retains original lubrication. Ideal for sealed bearings (2RS-ZZ) and pre-lubricated bearings.

#### TEMPERATURE OR TIME CONTROLLED HEATING

Digital electronics ensure optimum control during the heating process. automatically regulating the most efficient use of power and ensuring even and rapid heating. No extra steps are necessary. This prevents explosive heating (no discoloration or pitting of material).

#### **DEMAGNETISATION**

Fail-safe demagnetisation is essential for bearings and transmission parts. The proven quality of BETEX® induction heaters guarantees maximum demagnetisation (< 2A/cm). This has a major positive effect on the life span of bearings, gears, etc.

#### **ENERGY EFFICIENT**

All BETEX® induction heaters are energy efficient in comparison with classic methods. The advantage of the TURBO series over the Standard series is that larger components can be heated in a relatively short time while consuming the same amount of energy.

#### **DEPENDABLE QUALITY**

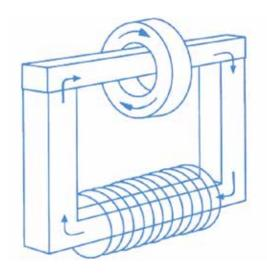
BETEX® induction heaters are proven to be reliable. Their sturdy styling and user-friendly design guarantees sustained, problem-free operation in an industrial environment. Our Standard series heaters are low frequency (50/60Hz). We also make use of the middle frequency (< 20kHz) principle for combined mounting and dismounting applications.

#### **SERVICE & WARRANTY**

Our expertise and experience ensure quality, reliability, professional advice and outstanding service. BETEX® induction heaters are supplied with clear instructions and a 3-year warranty on the electronic components.

#### **WORKING PRINCIPLE**

The heater works by inducing a (low frequency) current in the part to be heated. This is achieved by incorporating the component as a secondary winding in a transformer. The primary winding is connected to the mains power by means of an electronic control. The magnetic field induces a high current (short circuit current) through the component which consequently becomes hot. The work piece is automatically demagnetized after each heating cycle.













## **STANDARD or TURBO?**

TURBO models offer low energy consumption combined with high output as an added advantage. The maximum TURBO effect is achieved with heating in the horizontal position!

Comparison of heating times, Standard and TURBO induction heaters Heating in horizontal position, to 110°C, in minutes						
Bearing no. 22322	22332	23148	22348	175296	gearwheel	
Weight kg	18 kg	50 kg	65,5 kg	147 kg	220 kg	300 kg
Bore/OD mm	110/240	160/340	240/400	220/500	350/580	210/600
ELD 3.6 kVA 230V.	30.00					
24 RLDi TURBO 3.6 kVA, 230V	03.47	23.00				
22 ESDi 3.6 kVA, 230V	07.45	27.20	49.00			
24 RSDi TURBO 3.6 kVA, 230V		06.03	19.20	47.00		
38 ESD 8 kVA, 400V	02.58	07.10	11.50	31.20		
40 RSD TURBO 8 kVA, 400V		02.00	03.58	07.10	26.50	15.00
38 ZFD 12 kVA, 400V		10.40	10.38	22.15	39.50	48.45
40 RMD TURBO 12 kVA, 400V			01.45	02.35	08.40	06.35

#### Heating times are subject to the relationship between:

- Minimum bore and maximum outside diameter, width, weight
- Required temperature and material type
- Available power



#### All heaters are supplied with:

- Instruction manual
- Heat resistant gloves 150°C
- Magnetic temperature probe (240°C)
- Vaseline for maintenance

#### Optional:

- Trolley
- Adapter yokes
- Heat resistant gloves 300°C
- Magnetic temperature probe (350°C (higher on request)

BETEX





## **INDUCTION HEATERS**

Portable models

Benchtop models

Roll-around models

Heavy-duty models

Middle frequency technology





## **BETEX CONE HEATER, CH SERIES**

## For the heating of bearings, enabling easy mounting by means of shrinkage fitting.

Using the correct mounting method extends the bearing's life. Electrical heating is a safe alternative for traditional heating methods such as hammers, oil baths or blow torches. Suitable for the heating of gear wheels, bushes, couplings and other round metal components.

#### The affordable alternative!

If your budget is limited, then the BETEX Cone Heater is an affordable alternative to other heating systems. Easy to use and suitable for various sizes. In a lightweight aluminium housing. For quick and even heating.

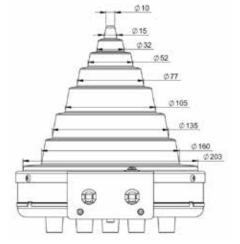
#### Advantages:

- Easy-to-use, just plug in and switch on
- · Light weight, easy to move around
- Reliable & flexible
- Safe & clean operation

#### Models with thermometer (CHC)

- With preset temperature 120°C / 248°F
- With temperature hold: the unit will keep the bearing at preset temperature.





Standard	diameter Ø	
mm	inch	
10	0.39	
15	0.59	
32	1.26	
52	2.05	
77	3.03	
105	4.13	
135	5.31	
160	6.30	
203	7.99	

Note: intermediate sizes also fit

Type BETEX Cone Heater	CHU	CHC
Art. No.	360600 - 120V 360610 - 230V	360700 - 120V 360710 - 230V
Power	725W	725W
Voltage/Amp;	120V / 6A 230V / 3.2A	120V / 6A 230V / 3.2A
Frequency Hz	50/60Hz	50/60Hz
Max. weight ± kg	5-7 kg	5-7 kg
Min. ID Ø, mm	10	10
Max. ID Ø, mm	203	203
Max. OD Ø, mm /	305	305
Temperature control in °C and °F Fixed temperature	-	120°C / 248°F
Heat retention function	-	Yes
Dimensions mm / " LxWxH	365x220x240	365x220x240
Weight heater kg / lbs	2.4 kg	2.6 kg



#### **PORTABLE**

#### **BETEX iDuctor 1- handheld induction heater**







#### The ultimate tool for flameless heating

The BETEX iDuctor is a new professional type of induction hand tool. All sorts of metal parts, such as drive components, bearing housings, bolts, nuts, pipes and small surfaces can be heated locally. Thanks to the precise heating the surroundings retain a normal temperature. Stuck parts that are heated will expand and loosen.

This is an ideal solution for stuck nuts and bolts, where often a conventional • Safe to use blow torch or grinder are used. Using an open fire entails some form of risk and may cause polution. A grinder can spark and cause damage to the area

• For hard to reach locations surrounding the part. All in all, workplaces become much safer, cleaner and faster with the iDuctor 1!

As standard the BETEX iDuctor comes in a handy carrying case, a 2-meter long flexible 'wrappable' inductor and a set of heat-resistant gloves (150°C).

#### Advantages

- Ergonomic design
- Time savings
- Cost savings
- Convenient
- Can be operated with one hand
- No open fire
- Versatile
- Maintenance free.

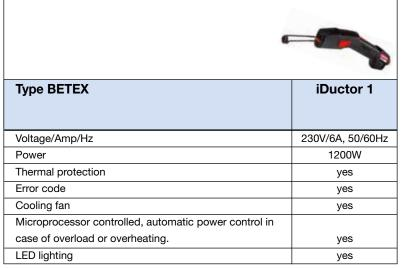
## Optional Set of 9 inductors, consisting of 8 induction spirals in sizes min/max ID: 18-52 mm (bolt sizes M8- M30) and 1 U-inductor, ID 160 mm; all easy to exchange Flexible inductor, 1.1 mtr iD-pad for heating flat surfaces to remove coating layers, decals Heat resistant gloves up to 300°C Spirals and flexible inductors Flexible inductor for heating different kinds of parts







## **TECHNICAL DETAILS - iDuctor 1, handheld**







Inductors						
Item	Article number	Conductor thickness mm	Internal diameter mm	Winding mm	Length mm	Temperature insulation
Inductor 1.1 mtr	231202	3.5	-	-	1100	650°C
Inductor 2.0 mtr	231203	3.5	-	-	2000	650°C
ID-pad	231205	3.5	-	-	-	250°C
Inductor Set 9 pcs.	231204	3.5	*	*	*	250°C
Spareparts *						
Set 9 pcs.						
M30	-	3.5	52	3.5	240	250°C
M24	-	3.5	47	3.5	240	250°C
M20	-	3.5	40	3.5	200	250°C
M16	-	3.5	32	3.5	200	250°C
M12	-	3.5	26	3.5	200	250°C
M10	-	3.5	23	3.5	250	250°C
M10	-	3.5	23	3.5	150	250°C
M08	-	3.5	18	3.5	150	250°C
Ucoil	-	3.5	160	0.5	600	250°C







## 3 = 1 = 3



## Portable - lightweight induction heater

BETEX 24 XLDi portable - heating cap. 10 kg







#### Light weight induction heater for use in workshops and on site.

Min. ID Ø: 0 mm Max. OD Ø: 180 mm

Max. width: 50 mm

Automatic demagnetisation

Shoulder strap

No yokes necessary

Weighs only 7 kg

Max. bearing weight: 10 kgMax. weight other parts: 7 kg

Technical details page 39

#### **AREAS OF APPLICATION:**

- Technical services
- MRO organisation
- Service engineers





### **STANDARD Portable**

BETEX 22 ELDi portable - heating cap. 20 kg







#### Portable heater for use in the workshop and on site.

Min. ID Ø: 10 mm Max. OD Ø: 240 mm Max. width: 120 mm

- Automatic demagnetisation
- Automatic power reduction. Including 5 induction yokes
- Shoulder strap

Max. bearing weight: 20 kg Max. weight other parts: 10 kg

Technical details page 39

#### **AREAS OF APPLICATION:**

- Technical services
- MRO organisation



## BETEX



#### **TURBO** Portable

BETEX 24 RLDi TURBO - heating cap. 50 kg





## Portable heater for use in the workshop and on site.

- Min. ID Ø: 10/100 mm
- Max. OD Ø: 380 mm
- Max. width: 130 mm
- Automatic demagnetisation
- Automatic power reduction.
- Including 5 yokes
- Max. bearing weight: 50 kg
- Max. weight other parts: 30 kg

Technical details page 39

#### **AREAS OF APPLICATION:**

- Technical services
- MRO organisation

Venergy efficient!







## **STANDARD Benchtop**

#### BETEX 22 ESDi - heating cap. 65 kg

#### **AREAS OF APPLICATION:**

- Chemical industry
- Steel industry
- Paper industry
- Gearbox manufacturers
- Machine construction
- Transport sector
- MRO/OEM sector



#### Basic bench-top type with swivel arm for use in the workshop.

Min. ID Ø: 15 mm Max. OD Ø: 380 mm

• Max. width: 150 mm

Automatic demagnetisation

Automatic power reduction.

Yokes: set of 3 or 5 sizes

Max. bearing weight: 65 kg Max. weight other parts: 30 kg

#### Optional:

Adaptor yokes

Max. OD Ø: 580 mm







## **TURBO** Benchtop

#### BETEX 24 RSDi TURBO - heating cap. 150 kg

#### **AREAS OF APPLICATION:**

- Chemical industry
- Steel industry
- Paper industry
- Gearbox manufacturers
- Machine construction
- Transport sector
- MRO/OEM sector



## Basic benchtop type with swivel arm for use in the workshop.

• Min. ID Ø: 15/120 mm

• Max. OD Ø: 520 mm

• Max. width: 200 mm

Automatic demagnetisation

• Automatic power reduction.

Yokes: set of 3 or 5 sizes

Max. bearing weight: 150 kg

Max. weight other parts: 80 kg

Technical details page 40

High output, energy efficient!



The TURBO effect only works when the component is in a horizontal position





## **STANDARD Benchtop**

BETEX 38 ESD - heating cap. 150 kg

#### **AREAS OF APPLICATION:**

- Chemical industry
- Steel industry
- Paper industry
- Gearbox manufacturers
- Machine construction
- Transport sector
- MRO/OEM sector



## Medium size benchtop type with swivel arm for use in the workshop.

Min. ID Ø: 30 mm
 Max. OD Ø: 500 mm

• Max. width: 200 mm

Automatic demagnetisation

Automatic power reduction.

Yokes: set of 2 or 3 sizes

• Max. bearing weight: 150 kg

Max. weight other parts: 75 kg

#### **Optional:**

Adaptor yokes

Max. OD Ø: 720 mm







## **TURBO** Benchtop

#### BETEX 40 RSD / 40 RSDm TURBO - heating cap. 350 kg

#### **AREAS OF APPLICATION:**

- Chemical industry
- Steel industry
- Paper industry
- Gearbox manufacturers
- Machine construction
- Transport sector
- MRO/OEM sector

Medium size benchtop type with swivel arm for use in the workshop.

- Min. ID Ø: 30/160 mm
- Max. OD Ø: 790 mm
- Max. width: 315 mm
- Automatic demagnetisation
- Automatic power reduction.
- Yokes: selection of 5 sizes
- Max. bearing weight: 350 kg
- Max. weight other parts: 250 kg





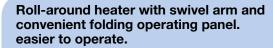


### **STANDARD Mobile**

BETEX 38 ZFD - heating cap. 300 kg

#### **AREAS OF APPLICATION:**

- Chemical industry
- Steel industry
- Paper industry
- Gearbox manufacturers
- Machine construction
- Transport sector
- MRO/OEM sector



Min. ID Ø: 30 mmMax. OD Ø: 720 mm

• Max. width: 340 mm

• Automatic demagnetisation







#### **TURBO** Mobile

#### BETEX 40 RMD TURBO - heating cap. 600 kg

#### **AREAS OF APPLICATION:**

- Chemical industry
- Steel industry
- Paper industry
- Gearbox manufacturers
- Machine construction
- Transport sector
- Railway sector
- MRO/OEM sector

Roll-around heater with swivel arm and convenient folding operating panel. easier to operate.

- Min. ID Ø: 60/175 mm
- Max. OD Ø: 920 mm
- Max. width: 365 mm
- Automatic demagnetisation
- Automatic power reduction.
- Yokes: selection of 3 sizes
- Max. bearing weight: 600 kg
- Max. weight other parts: 450 kg



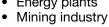


## **STANDARD Heavy duty**

#### BETEX SUPER - heating cap. 600 kg

#### **AREAS OF APPLICATION:**

- Chemical industry
- Steel industry
- Paper industry
- Gearbox manufacturers
- Machine construction
- Transport sector
- MRO/OEM sector
- Wind energy





#### Heavy duty heaters.

• Min. ID Ø:

• Max. OD Ø: 900/1300 mm

Max. width: 400/700 mm

• Automatic demagnetisation

Automatic power reduction.

Yokes: selection of 5 sizes

Max. bearing weight: 600 kg

Max. weight other parts: 350 kg

#### **Optional:**

• electric crane

• enlarged width 700 mm: DL700

NB: these technical data are indicative and dependent on the amount of power and type of heater.

Technical details page 41



#### Heating times are subject to the relationship between:

- Min. bore and max. outside diameter, width, weight.
- Required temperature and material type.
- Available power.





## **TURBO** Heavy duty

#### BETEX SUPER TURBO - heating cap. 1200 kg

#### **AREAS OF APPLICATION:**

- · Chemical industry
- Steel industry
- Paper industry
- Gearbox manufacturers
- Machine construction
- Transport sector
- MRO/OEM sector
- Wind energy
- Energy plants
- · Mining industry

#### Heavy duty heaters.

• Min. ID Ø: 175/200 mm

• Max. OD Ø: 1700 mm

• Max. width: 750 mm

- Automatic demagnetisation
- Automatic power reduction.
- Including 1 yoke
- Max. bearing weight: 1200 kg
- · Max. weight other parts: 900 kg

NB: these technical data are indicative and dependent on the amount of power and type of heater.







## **STANDARD Heavy duty**

#### BETEX GIANT - heating cap. 3500 kg

#### **AREAS OF APPLICATION:**

- Chemical industry
- Steel industry
- Paper industry
- Gearbox manufacturers
- Machine construction
- Transport sector
- MRO/OEM sector
- Wind energy
- Energy plants
- Mining industry

#### Heavy duty heaters.

Min. ID Ø: 85/215 mm

Max. OD Ø: 1400-2500 mm.

440-990 mm. Max. width:

Automatic demagnetisation

Automatic power reduction

Yokes: selection of 5 sizes

Max. bearing weight: 1500-3500 kg

Max. weight other parts: 900-2500 kg

#### **Optional:**

electric crane

enlarged width 700 mm: DL700

enlarged width 1000 mm: DL1000



relationship between:

- Min. bore and max. outside diameter, width, weight.
- Required temperature and material type.
- Available power.





## **TURBO** Heavy duty

#### BETEX GIANT TURBO - heating cap. 12000 kg

#### **AREAS OF APPLICATION:**

- Chemical industry
- Steel industry
- Paper industry
- Gearbox manufacturers
- Machine construction
- Transport sector
- MRO/OEM sector
- Wind energy
- · Energy plants
- Mining industry



#### Heavy duty heaters.

• Min. ID Ø: 115 - 240 mm

• Max. OD Ø: 1400-2500 mm.

Max. width: 450-1020 mm.

Automatic demagnetisation

Automatic power reduction

Including 1 yoke

Max. bearing weight: 1500-12000 kg

• Max. weight other parts: < 12000 kg

NB: these technical data are indicative and dependent on the amount of power and type of heater.





















## **Rail transport**

Bega has offered many solutions in the area of heating components in the rail transport sector.

The most important advantages for our customers are:

- Time and energy efficient.
- Can be immediately deployed, no pre-heating time needed.
- · Controlled heat, no quality loss.
- · Fast, safe, clean, stress-free heating.
- Environmentally friendly, no flames, smoke or noise.
- Capacities and types to the client's requirements.

References available on request.

For more information: www.begaspecialtools.com





#### BETEX 40 RSDm TURBO 8 kVA ▲

Client: manufacturer of drive systems for

trains

Component: gearwheel
Weight: 150 kg
Max. temp.: 150°C
Required time: 35 minutes



#### **■ BETEX GIANT**

Client: manufacturer of bogie sets

Component: train wheel Weight: 330 kg
Max. temp.: 240°C
Required time: 27 minutes

Optional: slide-in induction yoke



**BETEX GIANT** 

Client: supplier of rail components

Component: rail track
Max. temp.: 250°C
Required time: 7 minutes

## BETEX®



## Wind energy

Bega has been supplying induction heaters for many years for the sustainable manufacture of wind turbines. Here we show some examples of successful projects with manufacturers and suppliers in this sector.

The most important advantages for our customers are:

- Time and energy efficient.
- Can be immediately deployed, no pre-heating time needed.
- · Controlled heat, no quality loss.
- Fast, safe, clean, stress-free heating.
- Environmentally friendly, no flames, smoke or noise.
- Capacities and types to the client's requirements.

For more information: www.begaspecialtools.com



BETEX GIANT TURBO 48-100 kVA

#### **■ BETEX GIANT XL**

Client: manufacturer of wind turbines

Component: stainless steel ring

Weight: 1100 kg Temp.: 270°C Time: 3 hours



#### **BETEX GIANT** ▼

Client: manufacturer of wind turbines

Component: (main) bearing Temp.: 120°C


Temp.: 120°C Time: 25 min.







## Wind energy



#### **BETEX GIANT TURBO**

supplier of wind turbine components bearing housing 4300 kg 90°C 55 min. Client:

Component: Weight: Temp.: Time:



# BETEX®

## **Machine tool industry**

Our large heaters are very suitable for heavy and large components where safe, rapid and stress-free heating is a priority.

Bega Special Tools designs and produces customised, powerful and sturdy heaters for various industrial environments on request.







BETEX GIGANT DL-700 References available on request.

#### **■ BETEX GIGANT DL-1000**

Client: manufacturer of steel sections

Component: section roller Weight: up to 12000 kg

This company was using blow torches and was looking for an environmental friendly method. Opting for induction heating was obvious and satisfied the client's needs in several ways, also due to the controlled and stress-free heating of the sections.





# BEIEX®



## Specials - custom-made

Bega designs and builds custom-made heaters for serial heating of components such as bearings, gear wheels, bushes, rings and aluminium houses of E-motors.

When fast and accurate heating is imperative, these 'Specials' offer surprising solutions. For example, it is possible to integrate them into fully automated production processes, even with a pick-and-place unit if desired.

A huge advantage is the use of low frequency (50/60Hz), which costs much less than middle or high frequency solutions.

The most important advantages for our customers are:


- Heating times from 30 seconds to temperatures up to < 300°C.</li>
- Energy-saving production method
- Increase in production capacity
- Safe, rapid, simple operation

References available on request.

For more information: www.begaspecialtools.com









Heating bores in housings For mounting bearings and pins (including in frames and gearboxes).





#### BETEX MF QUICK-HEATERS - MIDDLE FREQUENCY TECHNOLOGY

For mounting & dismounting of bearings, labyrinth rings, bearing inner rings, bearing rings, bushes, couplings, gears ...

Middle frequency induction heating is a safe and cost effective heating method, which improves the quality of installation or maintenance. This method is fast, simple and energy efficient, compared to conventional methods. Middle frequency technology makes it easier and quicker to transfer effective energy in the work piece. The MF Quick-Heater is compact and mobile so it's easier for you move around.

This system is also clean and operates very quietly. The MF Quick-Heater saves you time as it can be deployed very rapidly (fewer actions) and heats faster than conventional methods. Energy use is much lower thanks to its more efficient electricity consumption. Each heater is customised to your needs and supplied with required size(s) of inductors.



## BENEFITS OF BETEX MIDDLE FREQUENCY INDUCTION HEATERS

- ✓ Economic: One device for mounting and dismounting.
- ✓ Choice between two standard generators: 22 or 44 kW.
  Low connection power (32/63 Amp).
- √ Choice between fixed and/or flexible inductors.
- ✓ Safe: Temperature-controlled heating: overheating is not possible because demand is constantly monitored and adjusted if necessary. When the preset temperature is reached, the device will switch off automatically.
- Energy efficient operation: Short heating times and process optimization.
- Clean and environment friendly: No oil, gas, no pre-heating necessary (lower CO2 emissions).
- √ Flexible operation: Compact and easy to transport on site.
- ✓ Versatile: The inductors can be placed both in and around the component. You can also place a component on a flat surface (table model) or work with flexible inductors. The inductors are supplied in various diameters, fixed or flexible according to your requirements.
- ✓ Smart Inductor recognition: When a fixed inductor is connected to the generator for a second time, the correct settings are selected automatically. Simply press the START button to get the job done.
- ✓ Air-cooled: No need for unreliable water cooling.
- ✓ Automatic demagnetisation









#### **BETEX MF QUICK-HEATERS - MIDDLE FREQUENCY TECHNOLOGY**



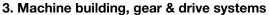
Middle frequency induction heating is a superior, fast and controlled heating method. It prevents unnecessary damage to parts and reduces wear and tear.

#### 1. Steel industry

Couplings were removed using a 22 kW generator and a flexible inductor. In 3 minutes temperature of 100°C was reached. The old method lasted 2 hours so time saving was tremendous. The new method also caused improvement in working conditions: cleaner and quieter!

#### 2. Rail/Metro industry

Easy disassembly of inner rings, NU-NJ bearings, labyrinth rings. Perfectly even heating results in a safe, fast and clean job.



Flexible inductors are used to heat the bore of this large cable pulley so the bearing can be installed properly.

#### 4. Paper/printing industry

This printing company could not dismantle bearing sleeves in-house – not without serious damage to part and paper roll – so the job was outsourced. This was not very efficient as it involved transport back and forward, costs for getting the job done etc. The customer can now do the job on location with their own MF Quick-Heater and is rapidly earning back the investment.



4



#### **MOUNTING & DISMOUNTING**

- Bearings
- Labyrinth rings
- Bearing inner rings
- Bearing rings
- Bearing housings
- Rollers
- Pipes
- Train wheels / rims
- Bushes
- Couplings





Flexible inductors may be used IN or AROUND a part.

Find more application examples on www.begaspecialtools.com/industries

4.





#### BETEX MF QUICK-HEATERS, MIDDLE FREQUENCY TECHNOLOGY - 22 KW, 44 KW

#### MF Quick-Heaters 3.0

- Compact design with large 7" display
- · Heats according to preset temperature/time curve
- Shows temperature development in chart form
- Option of logging the heating cycle
- USB connection for software upgrading
- Login option for remote servicing
- Smart electronics ensure optimal operating frequency
- Adjustable power control
- Advises user on optimal heating (more/fewer windings)
- Dual temperature sensing (monitoring ΔT)
- · Option to operate several heaters together





#### **Testing**

For special applications, we carry out tests in advance with components that you make available to us. And we supply custom jobs where needed.

For standard applications, we have a large database with examples of different applications. But we also use simulation programs.

We supply optimal solutions to you so you can enjoy major savings. Measurable savings are realised not just by avoiding any damage to the job in the first place, but also by making it possible to reuse those components!



Request our product questionnaire for sound advice and quotations





BETEX MF QUICK-HEATERS, MIDDLE FREQUENCY TECHNOLOGY - 22 KW, 44 KW



**Fixed Inductors** are used in series operations.

**Flexible Inductors** have multifunctional applications. Ideal when working with different designs or sizes.





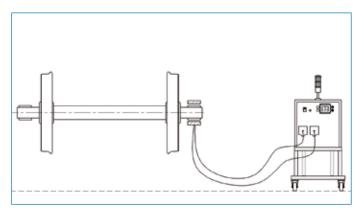
- For mounting, dismounting and preheating
- Controlled heating
- Low connection power (32/63 Amp)
- Generators adjustable from 2.5 44 kW
- Easy to use, flexible and mobile
- Suitable for production and maintenance applications
- NO: residual magnetism, fire hazard, excessive noise or polluting fumes



## BETEX®



## MIDDLE FREQUENCY HEATING METHODS



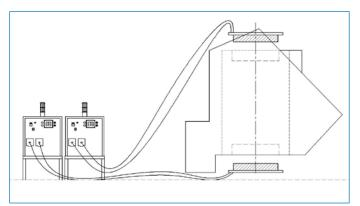
#### Method 1

• Fixed inductor

Heating with fixed inductor around the component. Energy input from outside to inside.

For bearing rings, pipes and rings.





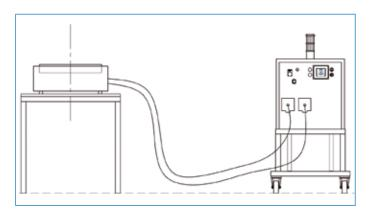
#### Method 2

Fixed inductor

Heating with fixed inductor in the component. Energy input is outwards.

For example, bored holes for gearboxes or bearing bores in housings/frames.





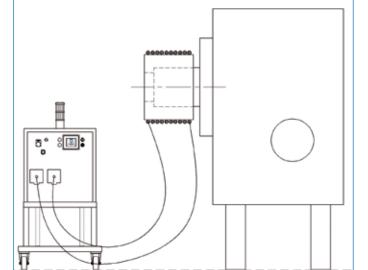
#### Method 3

• Table inductor

The part is lying flat on an inductor table and is heated in a very short time to the required temperature.

This method is suitable for light products that require serial heating.





#### Method 4

Flexible inductor

The flexible inductor is wrapped around a component, for example, a gear coupling which was removed smoothly, with no damage to the shaft.

Suitable for noncylindrical shapes or extreme dimensions.































# **TECHNICAL DETAILS - Portable**





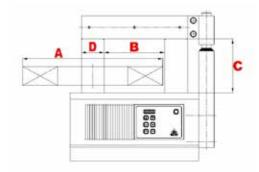


			4		
Type BETEX		24 XLDi Portable	22 ELDi Standard Portable	24 RLDi TURBO Portable	
Facility power: standard		1200W	3.6 kVA	3.6 kVA	
Voltage/Amp*: standard		230V/6A	230V/16A	230V/16A	
Voltage/Amp*: optional		-	120V/15A	120V/15A	
Frequency Hz		50/60Hz	50/60Hz	50/60Hz	
Yokes, standard mm / set 1		-	7,10,14,20,40	7,10,14,20,40	
Yokes, standard mm / set 2		-	in box	in heater	
Swivel arm		-	-	-	
Max. weight ± kg					
- bearings		10	20	50	
- other drive components		7	10	30	
Min. ID Ø: mm: vertical/horizontal		0	10	10/Ø100	
Max. OD Ø: mm	*A	180	240	380	
Max. width, mm	*B	-	120	130	
Max. width at	*C	50	-	135	
horizontal heating, mm					
Cross section poles mm	*D	-	40	Ø100	
Pole height mm		-	130	165	
Temperature control in °C or °F					
- max reach*		150°C	150°C	240°C	
- magnetic probe		yes	yes	yes	
- digital display		yes	yes	yes	
Time control					
- max reach		0-45 min.	0-30 min.	0-45 min.	
- digital display		yes	yes	yes	
Sound signal		yes	yes	yes	
Error code		yes	yes	yes	
Temperature hold		yes	yes	yes	
Automatic power reduction		-	-	yes	
Automatic demagnetization, <2A/cm		yes	yes	yes	
Thermal protection		yes	yes	yes	
Support for horizontal heating		-	-	yes	
Dimensions mm (lxwxh)		460x240x280	460x240x280	600x220x275	
Weight heater kg		7	21	23	
excl. Yokes			(incl. yokes)	(incl. yokes)	
Electric crane for yokes		-	-	-	
Alarm signal		-	-	-	
Mobile		-	-	-	
Alarm signal		-	- - -	-	

Heating times are subject to the relationship between:

- Minimum bore and maximum outside diameter, width, weight
- Required temperature and material type
- Available power

TURBO design: high output, very energy efficient!







# **TECHNICAL DETAILS - Workshop models**







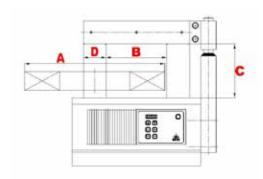


		111	No.	11.	A STATE OF THE PARTY OF THE PAR
Type BETEX		22 ESDi	24 RSDi TURBO	38 ESD	40 RSD and RSDm (mobile) TURBO
Facility power: standard		3.6 kVA	3.6 kVA	8 kVA	8 kVA
Voltage/Amp*: standard		230V/16A	230V/16A	2 ~ 400V/20A	2 ~ 400V/20A
Voltage/Amp*: optional		120V/15A	120V/15A	2 ~ 500V/16A	2 ~ 500V/16A
Voltage/Amp*: optional				2 ~ 600V/14A	2 ~ 600V/14A
Frequency Hz		50/60Hz	50/60Hz	50/60Hz	50/60Hz
Yokes, standard mm / set 1		14,30,60	14,30,60	30.70	optional
Yokes, standard mm / set 2		10,14,20,30,60	10,14,20,30,60	20,30,70	20,30,40,60,80
Swivel arm		yes	yes	yes	yes
Max. weight ± kg					
- bearings	İ	65	150	150	350
- other drive components		30	80	75	250
Min. ID Ø: mm: vertical/horizontal		15/Ø100	15/Ø120	30/Ø110	30/Ø160
Max. OD Ø: mm	*A	380/580 *1	520	500/720 *1	790
Max. width, mm	*B	150	130	200	315
Max. width at	*C	125	230	180	280
horizontal heating, mm					
Cross section poles mm	*D	60	Ø120	70	Ø160
Pole height mm		140	230	210	320
Temperature control in °C or °F					
- max reach*		240°C	240°C*2	240°C*2	240°C*2
- magnetic probe	İ	yes	yes	yes	yes
- digital display		yes	yes	yes	yes
Time control		<u> </u>		-	
- max reach	•	0-45 min.	0-45 min.	0-60 min.	0-60 min.
- digital display		yes	yes	yes	yes
Sound signal		yes	yes	yes	yes
Error code		yes	yes	yes	yes
Temperature hold		yes	yes	yes	yes
Automatic power reduction		-	yes	yes	yes
Automatic demagnetization, <2A/cm		yes	yes	yes	yes
Thermal protection		yes	yes	yes	yes
Support for horizontal heating		yes	yes	yes	yes
Dimensions mm (lxwxh)		340x290x380	440x370x420	630x365x470	1200x640x1000
Weight heater kg		31	37	53	65/105
excl. Yokes					
Electric crane for yokes		-	-	-	-
Alarm signal		-	-	optional	optional
Mobile		-	-	-	yes (40RSDm)

Heating times are subject to the relationship between:

- Minimum bore and maximum outside diameter, width, weight
- Required temperature and material type
- Available power

TURBO design: high output, very energy efficient!







# **TECHNICAL DETAILS - Roll around, heavy duty**















3		N N	1		P	Co
38 ZFD	40 RMD TURBO	SUPER Standard and DL-700	SUPER TURBO	GIANT Standard and DL-700	GIANT Standard DL-700/DL-1000	GIANT XL TURBO
12 kVA	12 kVA	24 kVA	24 kVA	40 kVA	48, 100 kVA	40, 48, 100kVA
2 ~ 400V/30A	2 ~ 400V/30A	2 ~ 400V/30A	2 ~ 400V/60A	2 ~ 400V/100A	2 ~ 400V/120,250A	2~400V/100,120,250A
2 ~ 500V/24A	2 ~ 500V/24A	2 ~ 500V/24A	2 ~ 500V/48A	2 ~ 500V/80A	2 ~ 500V/100,200A	2~500V/80,100,200A
2 ~ 600V/20A	2 ~ 600V/20A	2 ~ 600V/20A	2 ~ 600V/40A	2 ~ 600V/65A		
50/60Hz	50/60Hz	50/60Hz	50/60Hz	50/60Hz	50/60Hz	50/60Hz
optional	optional	optional	included	optional	optional	included
20,30,40,60,80	40,60,80	40,50,60,80,100*3	1 yoke	60,80,100,150*3	60,80,100,150,200*3	1 yoke
yes	yes	-	-	-	-	-
300	600	600	1200	1500/2000*³	3000/3500*3	1500/12000* <sup>3</sup>
200	450	350	900	900/1500*3	1500/2500*3	<12000*3
30/Ø130	60/Ø175	60/85*3	175/Ø200	85*3	85/215*3	115/240*3
720/1080 *1	920	900/1300*3	1700	1400/1700*3	1700/2500*3	1400/2500*3
340	365	400/700*3	750	620/700*3	700/900*3	450/1020* <sup>3</sup>
290	305 adj. supports	390/690*3	600	440/730*3	730/990*3	450/1000* <sup>3</sup>
	320 fixed supports					
80	Ø175	100*3	Ø200	150*3	150/200*3	200*3
340	305	390*3	595	660/740*3	740/1000*3	900*3
240°C*2	240°C*2	240/350°C*2	240/350°C*2	240/350°C*2	240/350°C*2	240/350°C*2
yes	yes	yes	yes	yes	yes	yes
yes	yes	yes	yes	yes	yes	yes
0-99 min.	0-99 min.	0-99 min.	0-99 min.	0-99 min.	0-99 min.	0-99 min.
yes	yes	yes	yes	yes	yes	yes
yes	yes	yes	yes	yes	yes	yes
yes	yes	yes	yes	yes	yes	yes
yes	yes	yes	yes	yes	yes	yes
yes	yes	yes	yes	yes	yes	yes
yes	yes	yes	yes	yes	yes	yes
yes	yes	yes	yes	yes	yes	yes
yes	yes	yes	yes	yes	yes	yes
1200x640x1000	1200x640x1000	1000x500x1350*3	1600x700x1300	1750x600x1470*3	2150x900x2210*3	2350x1000x1875*3
125	205 adj. supports	220/320 kg*3	450 kg	660/800 kg*3	800/1700 kg*3	1800 kg* <sup>3</sup>
	185 fixed supports		(incl. yoke)	_		
-	-	optional	-	optional	optional	optional
optional	optional	optional	optional	optional	optional	optional
yes	yes	optional	optional	optional	optional	optional

<sup>\*1</sup> With adaptor yokes, only available for the Standard models









On request:other voltage/ amperage/ higher temperature up to 480°C

Reference list available on request

For more information: www.begaspecialtools.com



<sup>\*2</sup> On request: 350°C, with heavy duty sensor and extra isolation

<sup>\*3</sup> Subject to power and execution





# **TECHNICAL DETAILS - Middle frequency**





Type BETEX MF Quick-Heater	MF Quick-heater 2.0, 22 kW	MF Quick-heater 2.0, 44 kW
Forced air cooling	yes	yes
Power	22kW	44kW
Frequency reach	10-20 kHz	10-20kHz
Voltage/Amperage	3 ~ 400V/32A	3 ~ 400V/63A
Voltage/Amperage	3 ~ 500V/28A	3 ~ 500V/55A
Voltage/Amperage	3 ~ 600V/23A	3 ~ 600V/45A
Frequency	50/60Hz	50/60Hz
Temperature measurement	for type K thermocouple	for type K thermocouple
Accuracy	± 3.5°C	± 3.5°C
Inductor recognition	yes	yes
Temperature sensor	yes, for max 300°C	yes, for max 300°C
Extra thermocouple input	optional	optional
Dimensions generator LxWxH	553 x 500 x 700 mm	640 x 1050 x 1856 mm
Weight:	135 kg	185 kg
Trolley	yes	yes
Operation:		
Dimensions display	3,5"	3,5"
Heat curve in display	no	no
Setpoint power	via touchscreen	via touchscreen
Setpoint temperature	via touchscreen	via touchscreen
Setpoint temperature curve	no	no
Setpoint timer	via touchscreen	via touchscreen
Selection operating mode	via touchscreen	via touchscreen
Digital readings temperature	setpoint and actual value on the touchscreen	setpoint and actual value on the touchscreen
Digital readings time	setpoint and actual value on the touchscreen	setpoint and actual value on the touchscreen
Digital readings power	actual value on the touchscreen	actual value on the touchscreen
Digital readings frequency	actual value on the touchscreen	actual value on the touchscreen
USB connection	no	no
Network connection	no	no
Signaling by:		
Ready message	green continuous light	green continuous light
Installation in operational state	green flash light	green flash light
Error message	red continuous light	red continuous light
End of heating cycle	acoustic signal	acoustic signal

Min. winding diameter flexible inductors 22kW					
Type m / °C Diameter cable Min. winding diameter					
15/20/25/30m/180°C	Ø 12 mm	ca. 75 mm			
15/20/25/30m/180°C	Ø 15 mm	ca. 100 mm			
15/20/25/30m/300°C	Ø 20 mm	ca. 120 mm			

Min. winding diameter flexible inductors 44kW						
Type m / °C Diameter cable Min. winding diameter						
15/20/25/30m/180°C	Ø 19 mm	ca. 140 mm				
15/20/25/30m/300°C	Ø 28 mm	ca. 220 mm				







Type BETEX MF Quick-Heater	MF Quick-heater 3.0, 22 kW	MF Quick-heater 3.0, 44 kW
Forced air cooling	yes	yes
Power	22kW	44kW
Frequency reach	10-25 kHz	10-25 kHz
Voltage/Amperage	3 ~ 400V/32A	3 ~ 400V/63A
Voltage/Amperage	3 ~ 500V/28A	3 ~ 500V/55A
Voltage/Amperage	3 ~ 600V/23A	3 ~ 600V/45A
Frequency	50/60Hz	50/60Hz
Temperature measurement	for type K thermocouple	for type K thermocouple
Accuracy	± 3.5°C	± 3.5°C
Inductor recognition	yes	yes
Temperature sensor	yes, for max 300°C	yes, for max 300°C
Extra thermocouple input	optional	optional
Dimensions generator LxWxH	600 x 300 x 596 mm	600 x 650 x 596 mm
Weight:	46 kg	85 kg
Trolley	optional	optional
Operation:		
Dimensions display	7"	7"
Heat curve in display	yes	yes
Setpoint power	via touchscreen	via touchscreen
Setpoint temperature	via touchscreen	via touchscreen
Setpoint temperature curve	yes	yes
Setpoint timer	via touchscreen	via touchscreen
Selection operating mode	via touchscreen	via touchscreen
Digital readings temperature	setpoint and actual value on the touchscreen	setpoint and actual value on the touchscreen
Digital readings time	setpoint and actual value on the touchscreen	setpoint and actual value on the touchscreen
Digital readings power	actual value on the touchscreen	actual value on the touchscreen
Digital readings frequency	actual value on the touchscreen	actual value on the touchscreen
USB connection	yes	yes
Network connection	yes	yes
Signaling by:		
Ready message	optional	optional
Installation in operational state	optional	optional
Error message	optional	optional
End of heating cycle	acoustic signal	acoustic signal













### FITTING TOOL SETS

#### **BETEX IMPACT 33 & 39**

For safe, precise and quick mounting of bearings, bushings, sealing rings, cam wheels and pulleys the use of an Impact fitting tool set is an absolute necessity.

Specially for bearings it is important that during mechanical mounting the bearing is supported on its inner and outer ring in order to avoid unnecessary damage and premature failure.

In this way mounting forces are not transmitted via balls or rollers of the bearings and hence the raceways are not damaged.

By using the impact resistant plastic collets, made of unbreakable sheet material (instead of easily breaking injection moulded collets), metal to metal contact is avoided and also damaging of the shaft. The sets can be used for bore diameters of 10 to 60 mm or parts thereof. Impact is also suitable for safe, precise and quick mounting of other machine parts, like bushings, sealing rings cam wheels and pulleys.

#### **IMPACT 33**

- with 3 sleeves
- with 33 rings, suitable for +/- 375 bearings.

#### **IMPACT 39**

- with 4 sleeves
- with 39 rings, suitable for +/- 600 bearings.



**TIP!** Use in combination with Betex induction heaters





# **FITTING TOOL SETS**

#### **BETEX IMPACT 33 & 39**

#### Your benefits:

- · Quick, precise and safe mounting
- No more damage to shafts, bearing houses or sealing rings
- Extended life-cycle of bearings
- The impact resistant plastic collets are made of unbreakable sheet material
- The collet numbers are clearly engraved and marked

Impact	33	39
Art. no.	399900-2	399900-4
Collet bore mm	10-50	10-60
Collet OD mm	26-110	26-130
Sleeve bore mm	18, 32, 52	18, 32, 52, 62
Dead blow hammer	0.7 kg, absorbs shocks and vibrations	
Weight kg	4.8	6.5





Collets are engraved and marked clearly









BETEX MSP 2/3-arm pullers, self-centering



Safe and easy dismounting of bearings, couplings, rings etc.

#### Ergonomic design, easily operated by one person!

#### Practical!

Self-centering 2 or 3-arm puller with self-locking system.

Easy to convert and easy to use in every position.

#### Safe!

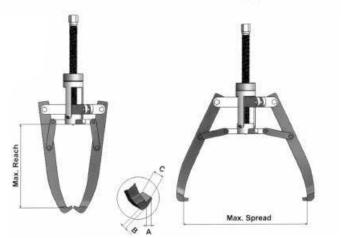
The arms adjust themselves simultaneously, either inwards or outwards. Self-locking system guarantees arms neither bend nor deflect.

#### • Economical!

2- or 3-arm combination puller. Two pullers for the price of one.

#### • Strong!

The harder the force, the tighter the jaws grip!



#### Advantages of self centering puliers:

- Prevent damage to shaft and workpiece being pulled.
- Work efficient and save time.

2, 3, 5, 8, 10 en 12 ton capacity!

#### BETEX MSP 2/3-arm mechanical self-centering pullers

Туре	Art. no.	Cap. ton	Max. shaft length mm	Max. spread mm mm	A mm	B mm	C mm	Weight Kg
MSP 2/3-120	798250	2	80	120	8	6	15	1.6
MSP 2/3-180	798300	3	120	180	6	7	15	2.3
MSP 2/3-270	798350	5	160	270	11	10	25	4.3
MSP 2/3-300	798400	8	210	300	13	14	27	6.1
MSP 2/3-380	798450	10	250	380	14	10	29	9.6
MSP 2/3-440	798500	12	250	440	14	10	29	11.2




# BETEX TO SERVICE STATES

### **KEY-EXTRACTOR**

#### **BETEX KZZ**







### For professional removal of parallel keys.

The Betex KZZ Key-extractor (Item No. 4900011) is used for the safe removal of keys from the shafts of any type of machine, motor, blower, compressor, etc. For keys to 35 mm in width.

#### Safe!

You no longer need a hammer and chisel.

#### Advantages

- Safe and fast removal.
- Perpendicular removal. No damage to shafts or keys.
- Shafts remain straight.
- Saves time, labour and costs.
- Jaws are made from specially tempered steel.
- · Screw has left and right trapezium thread.

#### Easy to use

- 1. Turn wheel (A) to move the jaws (1) up or down so that they are aligned with housing (2).
- 2. Turn wheel (B) to fit the size of the key allowing ± 1 mm space.
- 3. Turn wheel (B) **hand tight** to secure the key with the jaws.
- Then turn wheel (A) to extract the key perpendicularly.
- 5. Turn wheel (A) to move the jaws down; turn wheel (B) to open the jaws and free the key.

Туре	Art. no.	Max. Spread mm	Weight kg
KZZ	4900011	35	2.2



#### **BETEX 46**

Simple, handy 2-arm puller for parts gripped externally

like pulleys, bearings, rings, etc. Suitable for removing fans from electric motors.

During operation the arms cannot slip because they are pressed against the cross bar. The higher the necessary pulling force, the stronger the arms are pressed against the cross bar.

One-hand operation. A spring inside the housing guarantees a continual clamping of the forged alloy steel arms.



Туре	Art. no.	Max. diam. mm	Max. shaft length mm
46 -200	046200	60	40
46 -000	046000	75	60
46 -010	046010	110	100
46 -020	046020	220	200



#### **BETEX 47**

#### Patented special 2-arm bearing pullers

This bearing puller is particularly suitable for extracting bearings, bearing rings etc. that **fit flushly with other parts.** This is due to the special jaws construction.

You prevent damage and save time. This system is generally applied when dismantling bearings from anchors, pump, shafts etc.



Туре	Art. no.	Max. diam. mm	Max. shaft length mm
47 -100	047100	45	65
47 -200	047200	90	100
47 -300	047300	150	150



#### **BETEX 48/49**

#### 2/2 bearing splitters and pullers

Betex no. 48/49 is designed for dismantling flush-fitting bearings and other parts where an ordinary puller would be unable to get a proper grip. Suitable for various applications.

# BETEX 48 is available in 5 types BETEX 49 is available in 4 types

Туре	Art. no.	Max. diam.	Counter sup-	Max. shaft	length mm
		mm	port	standard	with extension
48 -060	048060	60	49 -100	150	250
48 -075	048075	75	49 -100	150	250
48 -115	048115	115	49 -200	200	300
48 -150	048150	150	49 -300	300	400
48 -210	048210	210	49 -400	300	400







#### **BETEX 52**

# Patented self-centering 3-arm pullers (mechanical and hydraulic) for diameters Ø40 mm to Ø640 mm

The three arms of these pullers adjust themselves simultaneously and symmetrically, inwards or outwards. **Bending or deflecting** is impossible. The higher the pulling force, the stronger the arms are clamping the workpiece. For 20-ton hydraulic screws are available for the two largest pullers in case of heavy-duty applications or corrosion. capacity 20 or 1000 kg. They have a 15 mm stroke, which creates a **shock effect**, moving the workpiece from its position. The thread of the screws is in no way affected by the building up of hydraulic pressure, thus keeping wear and tear to the screws down to a minimum.



# BETEX 52 with mechanical screw is available in 6 types

Туре	Art. no.	Max. diam. mm	Max. shaft length: mm
52 -085	052085	85	65
52 -130	052130	130	105
52 -230	052230	230	150
52 -295	052295	295	235
52-390/394*	052390/394	390	270
52-640/644*	052640/644	640	300

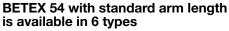
<sup>\*</sup> These types may be converted into hydraulic tools simply by replacing the mechanical screw and the screw-bush with a 20 ton mechanical hydraulic screw.

#### **BETEX 54**

### Patented 2-arm pullers for diameters Ø40 mm to Ø350 mm

This 2-arm puller is extremely well-suited for applications involving the extraction of bearing-rings, inner rings, gear wheels, couplings etc. Reversal of the arms makes internal dismantling also possible.

The **self-locking system** guarantees that the arms will not deflect. Extended and extra-extended arms can be supplied for long shafts.



	71							
Туре	Art. no.	Max. diam. mm	Ma standard	ax. shaft length m with extension	m with extra extension			
54 -100	054100	80	100	100 200				
54 -200	054200	120	125	200	250			
54 -300	054300	160	150	250	300			
54 -400	054400	200	175	250	300			
54 -500	054500	250	200	300	400			
54 -600	054600	350	250	300	400			

Also available as a complete set with free stand: art. no. 054009





#### **BETEX 56**

Internal 4-arm bearing pullers with interchangeable claws (in case) for total 66 bearings up to Ø105 mm

This 4-arm bearing puller has been specially developed to extract ball-bearings from casings and shafts using a single action. The 6000, 6200, 6300 and 6400 series are used most commonly. These three sets of pullers will remove 66 different ball-bearings from Ø10 up to Ø105 mm shafts.

#### BETEX 56 is available in 3 sets

Set	Art. no.	Max. shaft length mm	Claws (4 per set)	No. of bear- ings
56 -020	056020	65	3 sets	12
56 -120	056120	90	5 sets	30
56 -220	056220	150	5 sets	24
Set	Ball-bearing 6000	Ball-bearing 6200	Ball-bearing 6300	Ball-bearing 6400
56 -020 56 -120	6004 to 6006 6007 to 6020	6200 6205 6206 6212	6300 6302 6303 6308	- 6403 6405



#### **BETEX 44**

#### Hydraulic 8/15 tons mini-press

When using mechanical screws, much of the force is lost as a result of the friction caused by the thread. This minipress administers a 'shock' to the part which is to be extracted. This enables optimal use to be made of BETEX pullers 52 and 54, without loss of force or wear and tear to screws. Note: may be used from 49-200, 52-230 and 54-300 and upwards.

#### BETEX 44 is available in 2 types

Туре	Art. no.	Cap. ton	Stroke mm
44 -080	044080	8	7
44 -150	044150	15	10

#### **BETEX 625/630**

#### Shaft protector sets for shaft centers and hollow shafts

These shaft protectors are indispensable between shaft and bearing puller while dismantling bearings, couplings etc.

There are two types: 625 for protecting shaft centers and 630 for hollow shafts.

Use of shaft protectors prevents:

- distortion to the shaft centers and the screw
- puller overload due to tilting (e.g. the 3-arm puller 52)



'D' min. =  $\emptyset$  19 mm 'H' min. =  $\emptyset$  16 mm 'D' max. =  $\emptyset$  38 mm 'H' max. =  $\emptyset$  19 mm


BETEX 630 'S' consists of a 11-piece set

'Db' min. = Ø 19 mm 'Du' min. = Ø 25 mm 'Db' max. = Ø 51 mm 'Du' max. = Ø 64 mm

BETEX 630 'T' consists of a 6-piece set

'Db' min. = Ø 54 mm 'Du' min. = Ø 67 mm 'Db' max. = Ø 76 mm 'Du' max. = Ø 89 mm











#### **BETEX 62**

#### Internal expander-puller up to a bore of Ø150 mm

This special expander system has been developed to facilitate rapid and effective dismantling under difficult conditions, e.g. in 'blind holes'. The multiple adjustable jaws (up to 6) ensure the correct grip from behind the bearing, bush etc. Deflection is impossible.

The counter supports are universal, which means that the arms can be twisted in any direction to find the best point of pressure.

The marger type are equipped with a conical puller adapter in the expander, which prevents friction when tightening the screw.

Bearings, bushings, sealing rings etc. are extracted effortlessly.

#### Larger and longer sizes on request.





#### BETEX 62 is available in 3 sets Set 62/105 comes in a free carrying case

Туре	Suitable for	Expander	For diameter	For max.		
counter sup- port	expanders	Expander	mm	depth mm		
62 -100	62-005 <del>→</del>	62 -005	5 -7	35	*	****
	62 -030	62 -007	7 -10	35	*	****
		62 -010	10 -14	35	*	****
		62 -014	14 -20	45	*	****
		62 -020	20 -30	50	*	****
		62 -030	30 -40	90	*	****
62 -200	62-040 <del>→</del>	62 -040	40 -50	95	**	****
	62 -070	62 -050	50 -60	95	**	****
		62 -060	60 -70	95	**	****
62-200/62-300	62-070 <del>→</del>	62 -070	70 -80	95	**	****
	62 -0125	62 -080	80 -100	140	***	
		62 -0100	100 -125	140	***	
		62 -0125	125 -150	140	***	

= set 1 62-101 = set 2 62-201

= set 3 62-301

= combination set 62-105, including free carrying case

#### **BETEX 62-9**

Slide hammer puller, used in combination with internal expander puller.

Weight: 0.9 kg

2 sizes with strokes of 90 mm and 300 mm

2 connecting threads (M10 and M14x1.5) The advantage of the slide hammer puller is that it can be used independently from any supporting face.

After positioning the internal puller the slide hammer is connected through the hexagon adaptor.

We recommend:

up to bore diameter 39.5 mm no. 62-9092 up to bore diameter 79.5 mm no. 62-9392





#### BETEX 63, 64 / TRACTA

These systems are unique and suitable for difficult dismounting jobs of roller bearings.

#### The benefits are:

- For all kinds of roller bearings
- Shaft Ø10.5 mm up to Ø100 mm, larger sizes on request
  Dismounting from house and shaft in one act
- Also for flush fit bearings
- Unlimited shaft lengths through extensions 360°C grip over full bearing

- Hydraulic type on requestSuitable for serial dismounting
- Prevents damage to bearing, bearing house and shaft!

#### BETEX 63, 64 / TRACTA

Туре	Shaft diam. mm	Outer diam. mm	Max. stroke mm	Max. shaft length mm	Max. shaft length with extra extension
63 -100	10.5	26	62	95	165
63 -200	18	35	64	100	180
64 -400	30.5	60	78	135	235
64 -500	46	75	80	150	250
64 -600	66	100	92	170	270
64 -700	77	125	120	205	305
63 -800	100	140	150	240	390

Larger models on request



BETEX 63

BETEX 64





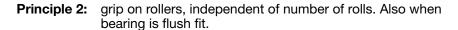
#### Collets for BETEX 63, 64 / TRACTA

There are 4 different pulling principles that can be applied, depending on bearing type. To define the correct collet the following details must be available:

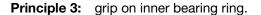
- bearing bore Ø
- · outer diameter
- · bearing number
- mounting method
- drawing

**Principle 1:** grip on inner bearing ring. Bearing is dismantled in one act, from shaft and bearing house.

**Example:** self aligning ball bearings, four-point bearings and ball bearings with split inner ring.



**Example:** wheel bearings, tapered bearings.



**Example:** tapered roller bearings.

**Principle 4:** grip in or behind inner bearing, or behind outer bearing ring.

**Example:** cylindrical roller bearing, lowest inner ring of the ball bearings, outer ring of needle roller bearings, spherical roller bearings, NU-, NJ-bearing bushes, ABS-rings, bushes, gear wheels.



Principle 1



Principle 2



Principle 3



Principle 4



#### BETEX HP 2/3-arm pullers, with integrated pump and cylinder



# Compact, ergonomic design, easily operated by one person!

#### • Multifunctional!

These HP-pullers are ideal for pulling a wide variety of parts, including bearings, bushings, wheels, gears and pulleys. Appllications for HP-pullers will be found in motor repair shops, service companies, maintenance shops, industry, mining, paper milis, chemical plants, shipping, offshore, etc.

#### Compact!

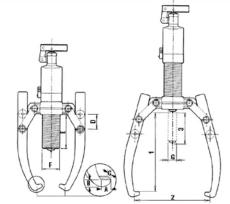
The self contained hydraulic pump saves space, as you don't need a separate pump, hose or cylinder.

#### Strong!

The harder the force, the tighter the jaws grip! The arms cannot bend or deflect.

#### • Economical!

2- or 3-arm combination puller, two pullers for the price of one, including integrated pump and cylinder!



#### • Safe!

The integral safety release valve prevents overloading and ensures you never exceed maximum power capacity.

#### Versatile!

Various accessories are available. The sets are supplied in a practical PE case and consist of a puller block, connecting rods and a set of bearing splitters.

#### 4, 6, 8, 12, 20 and 30 ton capacity!

#### BETEX HP 2/3-arm hydraulic pullers

TIP! For accessory sets see page 60-61

		-	-										
Туре	Art. no.	Cap. ton	Max. shaft length mm	Max. spread mm	Stroke mm	A mm	B mm	C mm	D mm	E mm	F mm	G mm	Weight Kg
HP 43 *	791000	4	185	255	60	11	6	22	32	84	42	22	4.5
HP 63 *	792000	6	220	330	70	13	10	25	51	122	45	25	6.5
HP 83 *	793000	8	230	350	85	11	10	25	51	122	50	25	6.5
HP 123 *	794000	12	270	375	85	14	10	29	51	118	60	28	8.0
HP 203**	796000	20	360	520	111	20	27	33	60	161	80	40	22.0
HP 303**	797000	30	360	550	111	20	27	38	60	155	98	50	32.0

<sup>\*</sup> incl. safety net \*\* incl. safety blanket





BETEX HSP 2/3-arm pullers, self-centering, with integrated pump and cylinder



# Compact, ergonomic design, easily operated by one person!

#### • Practical!

Self-centering, easy to convert, 2-arm or 3-arm puller. The arms slide inwards or outwards simultaneously.

#### • Compact!

The self contained hydraulic pump saves space, as you don't need a separate pump, hose or cylinder.

#### • Strong!

The harder the force, the tighter the jaws grip. The arms cannot bend or deflect.

#### Economical!

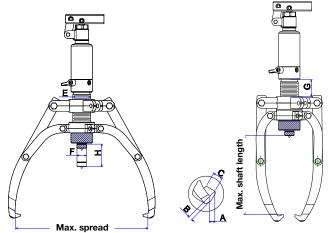
2/3-arm combination puller, two pullers for the price of one, including integrated pump and cylinder!

#### Safe!

The integral safety release valve prevents overloading and ensures you never exceed maximum power capacity.

#### Versatile!

Various accessories are available. The sets are supplied in a practical PE case and consist of a puller block, connecting rods and a set of bearing splitters.



#### Advantages of these self-centering pullers:

- Prevent damage to shaft and workpiece being pulled.
- Efficient and saves time.
- Can be used in any position.
- Adapters included.

### 4, 6, 8, 12, 20 and 30 ton capacity!

#### BETEX HSP 2/3-arm hydraulic self-centering pullers

TIP! For accessory sets see page 60-61

		_									-		
Туре	Art. no.	Cap. ton	Max. shaft length mm	Max. spread mm	Stroke mm	A mm	B mm	C mm	D mm	E mm	F mm	G mm	Weight Kg
HSP 43*	791500	4	190	315	60	13	10	22	-	40	42	22	8.0
HSP 63*	792500	6	230	390	70	13	10	22	-	50	45	23	10.0
HSP 83*	793500	8	280	463	85	13	13	27.5	-	70	50	25	12.0
HSP 123*	794500	12	300	515	85	15	16.5	29	-	70	60	28	15.0
HSP 203**	796500	20	325	520	111	20	27	33	-	62	80	40	25.0
HSP 303**	797500	30	415	620	111	20	27	38	-	85	98	50	36.0

<sup>\*</sup> incl. safety net \*\* incl. safety blanket





# Safe and user-friendly dismounting of bearings, couplings, rings etc.

#### Separate 2-stage handpump available

#### • Practical!

Self-centering, easy to convert 2- or 3-arm puller. The arms slide inwards or outwards simultaneously.

#### • Safel

Arms can never deflect!

#### • Economical!

2- or 3-arm combination puller. Two pullers for the price of one.

#### Strong!

The greater the pulling force, the tighter the jaws grip! The arms cannot bend or deflect.

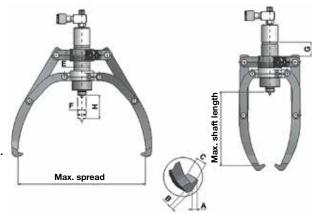
• HXP503 also available with mobile crane (see page 64 + 65).

#### Advantages of self centering pullers:

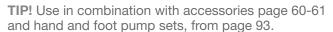
- Prevent damage to shaft and workpiece being pulled.
- Work efficient and save time.
- Accessory sets are available for the 8 and 12 ton pullers.
- Supplied in handy carrying case.

#### 8, 12, 20, 30 and 50 ton capacity!

#### **BETEX HXP hydraulic self-centering pullers**



58



Туре	Art. no.	Cap. ton	Max. shaft length	Max. Spread	Stroke	Pu	Pump tip mm		J	aw tip m	m	Weight
			mm	mm	mm H mm	E	F	G	Α	В	С	Kg
HXP 83*	793600	8	280	460	85	42	22	40	13	10	22	9.0
HXP 123*	794600	12	300	515	85	50	25	70	13	13	27.5	11.7
HXP 203**	796600	20	325	520	111	60	28	70	15	16.5	29	24.0.
HXP 303**	797600	30	415	620	111	80	40	62	20	27	33	34.0
HXP 503**	799600	50	455	860	330	98	50	85	20	27	38	140.0

<sup>\*</sup> incl. safety net \*\* incl. safety blanket





#### **BETEX TRI-SECTION PULLERS**



#### **BETEX Tri-section pullers**

- The complete hydraulic tri-section puller set includes the Tri-section Plate for safe and easy dismantling.
- The narrow plate edges enable the dismantling of hard-to-grip components.
- The Tri-section Plate grip behind the inner and outer rings of the bearing, preventing the pulling force from being transmitted through the moving parts, minimizing the risk of bearing damaged.
- Most parts are forged SCM440 alloy steel, creating a very safe and durable product.

# This complete puller set is available in 4 capacities and consists of:

- Integrated pump and cylinder
- Handle 360° adjustable
- Tri-section plate
- Puller block
- Connection rods
- Steel storage case

#### 4, 6, 8 and 12 ton capacity!



Туре	Art. no.	Cap. ton	Max. shaft length mm	Min. Spread mm	Max. Spread mm	Weight Kg
Tri-section set 4t	792160	4	211	30	160	20
Tri-section set 6t	792210	6	243	50	210	30
Tri-section set 8t	792340	8	243	50	270	34
Tri-section set 12t	792495	12	284	90	340	68





#### BETEX HPP, self-centering 3-in-1 PUSH PULLER







Pull





Self-centring design of the inner puller always pro-



This unique patented design provides end users with a three-in-one tool to easily and safely fit or mount/dismount bearings and sleeves using either their inner or outer edges.

The push puller is specially designed for combined pushing and pulling. The forces are evenly distributed, creating a perfectly axial process.

The pushing jaws fit on the bearing's inner ring, preventing the transmission of forces and/or heat through the outer ring to the moving parts, minimizing the risk of bearing damage.

#### **User-friendly**

- Unique, patented double-acting cylinder.
- Unique jaw design for mounting and outer ring pulling without removing and changing.
- Three-jaw structure always provides an even and constant force, whether mounting, outer-ring pulling or inner-ring pulling.
- The extension bars can be used where necessary for extra reach.

 Self-centring design of the inner puller always provides an even force and prevents jaws sliding off during operation.

#### Safe

- The built-in safety valve ensures user safety and prevents damage to tool and job, prevents overload and ensures that you never exceed the maximum power capacity.
- Most parts are forged SCM440 alloy steel, creating a very safe and durable product.

#### **Cost-reducing**

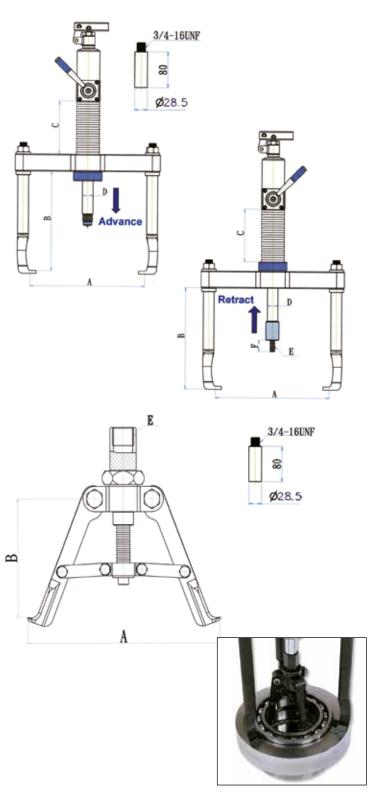
- Three-in-one design reduces preparation, tool-reset time and duration of operation.
- This push puller is ideal for fitting and removing a wide variety of press-fit parts, including bushings, wheels, bearings, gears and pulleys.





# BETEX HPP, self-centering 3-in-1 PUSH PULLER





BETEX Push Puller / 3-in-1

**TIP!** Use in combination with: page 60 + 61.

Туре	Art. no.	Operations	Output ton	A mm	B mm	C mm	D mm	E	F mm	Weight Kg
		Installing	8	44 -280	270	140	28	M12-P1.75	30	
HPP 123	794200	Outer pulling	12	85 -300	260	140	28	-	-	19.5
		Inner pulling	8	110 -210	130 -150	_	-	1"-12UNF	-	





# **ACCESSORY SETS**

#### **BETEX BEARING SPLITTERS**

This accessory set consists of:


1 puller block

2 connection rods (legs) 2 sets of bearing splitters for a min./max. Ø15-290 mm

You can use the cylinder from the HP/HSP/HXP series.







### Accessory sets for 4,6, 8,12 ton pullers HP, HSP, HXP, HPP

Туре			Art. no.	Cap. ton	Shaft length mm	Min/max spread mm	Weight kg
Acc. Set HP 43,	HSP 43		791100	4	250	Ø 15-110	8.5
Acc. Set HP 63,	HSP 63,		792100	6	270	Ø 25-180	11.5
Acc. Set HP 83,	HSP 83, HXP 83		793100	8	270	Ø 40-220	12.6
Acc. Set HP 123,	HSP 123, HXP 123,	HPP 123	794100	12	380	Ø 45-290	18.0



### **ACCESSORY SETS**

#### **BETEX TRI-SECTION PLATES**





The tri-section plates are specially designed to be used in conjunction with the three-armed hydraulic pullers. The unique and patented swivel design creates maximum spread and applies even force at the most efficient point. De plates grip behind the inner and outer rings of the bearing, preventing the pulling force from being transmitted through the moving parts, minimizing the risk of bearing damage.

#### **User-friendly**

- Unique, patented swivel design creates maximum spread.
- The tri-section construction provides even-force distribution, preventing bearings from locking and/or tilting on the shaft during removal.
- Suitable for use in conjunction with all three-armed hydraulic pullers.
- Available in a wide range, covering the most common shaft sizes.

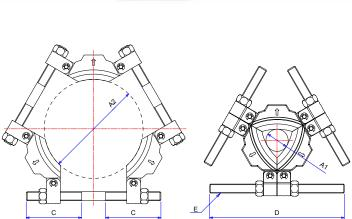
The Tri-section plates series consists of 4 different sizes of tri-section plates that are suitable for shafts ranging from 26 to 495 mm (2" to 19.5").

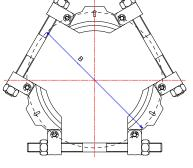
#### Use in combination with

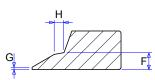
Tri-section 160: HP/HSP 43, 63 Tri-section 210: HP/HSP 63, 83

Tri-section 340: HP/HSP/HXP 83, 123, 203, HPP 123

Tri-section 495: HP/HSP/HXP 203, 303







Туре	Art. no.	Cap. ton	Available s A1 mm	shaft diam A2 mm	Spread B (mm max)	C mm	D mm	E	F mm	G mm	H mm mm	Weight kg
Tri-section 160	791160	6	26	160	216	105	240	5/8"-11UNC	8	2	6.5	3.5
Tri-section 210	791210	8	50	210	280	117	285	7/8" -14UNF	10	2	9	5.5
Tri-section 340	791340	20	90	340	460	175	430	1 1/4" -12UNF	14	2	8	18
Tri-section 495	791495	30	140	495	660	235	610	1 3/4" -12UNF	20	2	12	45

















#### **BETEX MOBIPULLER**

THE BETEX MOBIPULLER is a heavy duty, mobile hydraulic puller. It is used for dismantling bearings, couplings, gears and other parts, with relative speed and ease. The Mobipuller excels through functional and ergonomic operation. It is stable, mobile and adjustable in height. A maximum tractive force of either 25 or 50 tons can be applied with diameters of up to 430 mm. To ensure safe and easy operation the electrical models are equipped with remote control, safety cage and pressure gauge.

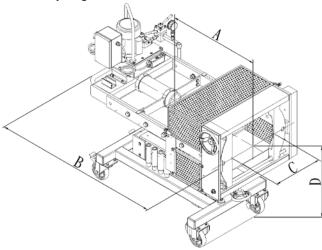
Double acting electric





#### All models are standard equipped with

- an oil-filled pressure gauge
- 4 adaptors with an ID of 40 mm (2pcs) and 50 mm (2pcs)
- 4 stable wheels with polyurethane tires, 2 swiveling wheels with double functioning brake
- Safety cage



In standard position mm: see table In extended position mm: A: see table Frame length in standard pos. mm: B: 1560 Frame length in extended pos. mm: 1940 Position low / high mm: 1510/2040 Dimensions L x B mm: 1570x990 Diameter of jaws mm: 430 Set-up height mm: 900/1430 Adapters mm (155 mm): 2xØ40, 2xØ50

Single acting electric





Single acting manual







Auxiliary tools for dismantling of inner rings and delicate components (option).

Meani	ng of codes:
25-50	tractive force in tons
430	max. diameter in mm
Н	manual hydraulic
E	electrical hydraulic
V	mobile
Α	remote control
S	max. stroke in mm
D	double acting

Туре	Art. no.	Cap. ton	Stroke cylinder	Pump hydraulic manual/electrical	In standard position A1 mm	In extended position A2 mm	Weight kg
25 HV 430 S 260	700001	25	260	manual	770	1150	415
25 EVA 430 S 260	700002	25	260	single acting electrical	770	1150	430
50 HV 430 S 260	700003	50	260	manual	740	1120	435
50 EVA 430 S 260	700004	50	260	single acting electrical	740	1120	450
50 EVA 430 S 340	700005	50	340	single acting electrical	660	1040	455
50 EVAD 430 S 340	700006	50	340	doucle acting electrical	615	995	470
50 EVAD 430 S 460	700007	50	460	doucle acting electrical	470	850	485

# BETEX



# **MOBILE HYDRAULIC PULLER**



Practical

The puller is self-centering, easy to manoeuver and adjustable in height. Easy to convert to 2- or 3-arm puller. The arms slide inwards or outwards simultaneously.

#### Fast

The complete stroke is 159 mm. Two adapters (extensions) for a total length of 310 mm are included.

#### Strong

The greater the pulling force, the tighter the jaws grip the object concerned! There is no possibility of the arms bending or deflecting.

#### Safe

Integral safety release valve prevents overload and and ensures you never exceed maximum power capacity.

#### **Advantages**

- Prevent damage to shaft and component
- Easily operated by one person.
- Efficient and saves time
- · Can be used in any position
- Including 2 adapters
- Including remote control
- · Including safety blanket





# BETEX HXPC 2/3-arm puller, self-centering, with crane, 50 ton capacity

- Electro-hydraulic pump, 230V 700 bar, operates the cylinder.
   This is a 2-stage pump with oil delivery 4.2 liters/minute at 7 bar pressure
- The design prevents the puller jaws from slipping or deflecting
- The crane has two swivel castors {self-locking} and two rigid castors
- The hydraulic cylinder is of spring-return type with a max. working pressure of 700 bar (50 tons).
- Two adapters (extensions) with a total length of 310 mm are included







Valve block

Туре	HXPC 50
Art.no.	700016
Capacity ton	50
Max. stroke length mm	159
Max. spread mm	830
Min. spread mm	140
Max. shaft length mm	455
Operation: - Main cylinder	electro-hydraulic pump EP18S, 230V, 5A, 50 Hz,
- Height adjustment	with remote control
Operating self-centering jaws	manual
Adapters 2 items total length: 310 mm	1 x Ø 40: length 155, 1 x Ø 50: length 155
Min. height from centre mm	210
Max. height from centre mm	1550
Gauge bar	700
Dimensions LxWxH mm	1850 x 970 x 1550
Weight kg	280







BETEX HXPM 50 - 2-arm puller, self-centering, 50 ton capacity



For dismounting of all kinds of transmission parts such as bearings, couplings, gears, wheels etc.

#### • Practical

The puller is self-centering, easy to manoeuver and adjustable in height. The arms slide inwards or outwards simultaneously.

#### Fast

The complete stroke is 330 mm. Four adapters (extensions) with a total length of 620 mm are included.

#### • Strong

The greater the pulling force, the tighter the jaws grip the object concerned! The arms cannot bend or deflect.

#### Safe

Integral safety release valve prevents overload and and ensures you never exceed maximum power capacity.

#### **Advantages**

- Prevent damage to shaft and component
- Easily operated by one person.
- · Efficient and saves time
- Including 4 adapters
- Including remote control
- Including safety blanket





#### BETEX HXPM 50 - 2-arm puller, self-centering, 50 ton capacity

- Double-acting cylinder for holding, opening and closing the arms for safe, secure grip on job
- Electro-hydraulic pump, 230V 700 bar, operates the cylinder This is a 2-stage pump with oil delivery 4.2 liters/minute at 7 bar pressure
- The design prevents the puller jaws from slipping or deflecting
- The cart has two swivel castors (self-locking) and two rigid castors
- The hydraulic cylinder is of spring-return type with a max. working pressure of 700 bar (50 tons)
- Four adapters (extensions) with a total length of 620 mm are included





Adapters

Туре	HXPM 50 - 2 arm
Art. no.	700019
Capacity ton	50
Max. stroke length mm	330
Max. spread mm	1250
Min. spread mm	200
Max. shaft length mm	780
Operation: - Main cylinder	electro-hydraulic pump EP18S, 230V - 5A, 50 Hz,
- Height adjustment	with remote control
Operating self-centering jaws	hand pump, double acting
Adapters 4 items total length: 620 mm	2 x Ø 40: length 155, 2 x Ø 50: length 155
Min. height from centre mm	310
Max. height from centre mm	1045
Gauge bar	700
Dimensions LxWxH mm	2700 x 655 x 900
Weight kg	315

# BETEX



# **MOBILE HYDRAULIC PULLER**

BETEX HXPM 50 - 2/3-arm puller, self-centering, 50 ton capacity



For dismounting of all kinds of transmission parts such as bearings, couplings, gears, wheels etc.

#### Practical

The puller is self-centering, easy to manoeuver and adjustable in height. The arms slide inwards or outwards simultaneously.

#### Fast

The complete stroke is 330 mm. Four adapters (extensions) with a total length of 620 mm are included.

#### Strong

The greater the pulling force, the tighter the jaws grip the object concerned! The arms cannot bend or deflect.

#### Safe

Integral safety release valve prevents overload and and ensures you never exceed maximum power capacity.

#### **Advantages**

- Prevent damage to shaft and component
- Easily operated by one person.
- Efficient and saves time
- Including 4 adapters
- Including remote control
- · Including safety blanket





#### BETEX HXPM 50 - 2/3-arm puller, self-centering, 50 ton capacity

- Double-acting cylinder for holding, opening and closing the jaws for safe, secure grip on job
- Electro-hydraulic pump, 230V 700 bar, operates the cylinder.
   This is a 2-stage pump with oil delivery 4.2 liters/minute at 7 bar pressure
- The design prevents the puller jaws from slipping or deflecting
- The puller is easy to convert into a 2- or 3-arm version
- The puller is adjustable 5° vertically
- The cart has two swivel castors (self-locking) and two rigid castors
- The hydraulic cylinder is of spring-return type with a max. working pressure of 700 bar (50 tons)
- Four adapters (extensions) are included with a total length of 620 mm



Valve block



Adapters

Туре	HXPM 50 - 2/3 arm SHORT	HXPM 50 - 2/3 arm LONG			
Art. no.	700017	700014			
Capacity ton	50	50			
Max. stroke length mm	330	330			
Max. spread mm	950	1250			
Min. spread mm	200	200			
Max. shaft length mm	500	780			
Operation: - Main cylinder	electro-hydraulic pump EP18S, 230V - 5A, 50 Hz,				
- Height adjustment	with remote control				
Operating self-centering jaws	hand pump	o, double acting			
Adapters 4 items total length: 620 mm	2 x Ø 40: length 155, 2 x Ø 50: length 155				
Min. height from centre mm	820	820			
Max. height from centre mm	1370	1370			
Gauge bar	700	700			
Dimensions LxWxH mm	2245 x 800 x 1155	2545 x 800 x 1155			
Weight kg	385	400			





HXPM 50 - 2/3 arm SHORT



HXPM 50 - 2/3 arm LONG





BETEX HXPM 100 - 2-arm puller, self-centering, 100 ton capacity



For dismounting of all kinds of transmission parts such as bearings, couplings, gears, wheels etc.

#### • Practical

The puller is self-centering, easy to manoeuver and adjustable in height. The arms slide inwards or outwards simultaneously.

#### Fast

The complete stroke is 270 mm. Seven adapters (extensions) with a total length of 1125 mm are included.

#### Strong

The greater the pulling force, the tighter the jaws grip the object concerned! The arms cannot bend or deflect.

#### Safe

The safety release valve prevents overloading and ensures you never exceed maximum force.

#### **Advantages**

- Prevent damage to shaft and component
- Easily operated by one person.
- Efficient and saves time
- Including 7 adapters
- · Including remote control





#### BETEX HXPM 100 - 2-arm puller, self-centering, 100 ton capacity

- Double-acting cylinder for holding, opening and closing the jaws for safe, secure grip on job
- Electro-hydraulic pump, 400V 700 bar, operates the cylinder This is a 2-stage pump with oil delivery 9.5 liters/minute at 7 bar pressure





- The design prevents the puller jaws from slipping or deflecting
- The cart has two swivel castors (self-locking) and two rigid castors
- The hydraulic cylinder is of spring-return type with a max. working pressure of 700 bar (100 tons).

Adjustable jaw tips for extra grip



- Seven adapters (extensions) with a total length of 1125 mm are included
- · Adjustable jaw tips for optimal grip

TIP: use in combination with UHAP2800 high pressure pump, see page 107.




Valve block

Туре	HXPM 100 - 2-arm
Art. no.	700021
Capacity ton	100
Max. stroke length mm	270
Max. spread mm	1500
Min. spread mm	200
Max. shaft length mm	1215
Operation: - Main cylinder	electro-hydraulic pump EP420D, 400V - 6A, 50 Hz,
- Height adjustment	with remote control
- self-centering jaws	
Seven adapters mm	2x Ø70 L=300 mm, 2x Ø70 L=150 mm
Total length: 1125 mm	1x Ø70 L=100 mm, 1x Ø70 L=75 mm, 1x Ø70 L=50 mm
Min. height from centre mm	320
Max. height from centre mm	790
Gauge bar	700
Dimensions LxWxH mm	2450 x 1350 x 1200
Weight kg	870





BETEX HXPM 100 - 2/3-arm puller, self-centering, 100 ton capacity



#### Practical

The puller is self-centering, easy to manoeuver and adjustable in height. The puller is easy to convert into a 2- or 3-arm version. The arms slide inwards or outwards simultaneously.

#### Fast

The complete stroke is 270 mm. Seven adapters (extensions) with a total length of 1125 mm are included.

#### • Strong

The greater the pulling force, the tighter the jaws grip the object concerned! The arms cannot bend or deflect.

#### Safe

Integral safety release valve prevents overload and and ensures you never exceed maximum power capacity.

#### **Advantages**

- · Prevent damage to shaft and component
- Easily operated by one person.
- · Efficient and saves time
- · Including 7 adapters
- · Including remote control





# MOBILE HYDRAULIC PULLER

#### BETEX HXPM 100 - 2/3-arm puller, self-centering, 100 ton capacity

- Double-acting cylinder for holding, opening and closing the jaws for safe, secure grip on job
- Electro-hydraulic pump, 400V 700 bar, operates the cylinder.
   This is a 2-stage pump with oil delivery 9.5 liters/minute at 7 bar pressure
  - Self-centering: the arms slide inwards or outwards simultaneously
- The design prevents the puller jaws from slipping or deflecting
- The puller is easy to convert into a 2- or 3-arm version
- The puller is adjustable 5° vertically
- The cart has two swivel castors (self-locking) and two rigid castors
- The hydraulic cylinder is 2-stage, spring-return type with a max. working pressure of 700 bar (100 tons)
- Seven adapters (extensions) are included with a total length of 1125 mm
- · Adjustable jaw tips for optimal grip

TIP: use in combination with UHAP2800 high pressure pump, see page 107.



Valve block



Pump detail



Adjustable jaw tips for more grip

Туре	HXPM 100 - 2/3-arm
Art. no.	700015
Capacity ton	100
Max. stroke mm	270
Max. spread mm	1500
Min. spread mm	200
Max. shaft length mm	1215
Operation: - Main cylinder	electro-hydraulic pump EP420D, 400V - 6A, 50 Hz,
- Height adjustment	with remote control
- self-centering jaws	
Seven adapters mm	2x Ø70 L=300 mm, 2x Ø70 L=150 mm
Total length: 1125 mm	1x Ø70 L=100 mm, 1x Ø70 L=75 mm, 1x Ø70 L=50 mm
Min. height from centre mm	820
Max. height from centre mm	1320
Gauge bar	700 bar
Dimensions LxWxH mm	2790 x 1030 x 1410
Weight kg	1120







# BETEX



# **MOBILE HYDRAULIC PULLER**

BETEX HXPM 150 - 3-arm puller, self-centering, 150 ton capacity



For dismounting of all kinds of transmission parts such as bearings, couplings, gears, wheels etc.

#### Practical

The puller is self-centering, easy to manoeuver and adjustable in height. The arms slide inwards or outwards simultaneously.

#### Fast

The complete stroke is 325 mm. Seven adapters (extensions) with a total length of 1125 mm are included.

#### Strong

The greater the pulling force, the tighter the jaws grip the object concerned! The arms cannot bend or deflect.

#### Safe

Integral safety release valve prevents overload and and ensures you never exceed maximum power capacity.

#### **Advantages**

- Prevent damage to shaft and component
- Easily operated by one person.
- Efficient and saves time
- Including 7 adapters
- Including remote control





# MOBILE HYDRAULIC PULLER

#### BETEX HXPM 150 - 3-arm puller, self-centering, 150 ton capacity

- Double-acting cylinder for holding, opening and closing the jaws for safe, secure grip on job
- Electro-hydraulic pump, 400V 700 bar, operates the cylinder.

  This is a 2-stage pump with oil delivery 9.5 liters/minute at 7 bar pressure
- The design prevents the puller jaws from slipping or deflecting
- The cart has two swivel castors (self-locking) and two rigid castors
- The hydraulic cylinder is of spring-return type with a max. working pressure of 700 bar (150 tons)
- Seven adapters (extensions) with a total length of 1125 mm are included
- Adjustable jaw tips for extra grip

TIP: use in combination with UHAP2800 high pressure pump, see page 107.







Pump block



Adjustable jaw tips for extra grip


Туре	HXPM 150 - 3-arm
Art. no.	700025
Capacity ton	150
Max. stroke length mm	325
Max. spread mm	1600
Min. spread mm	250
Max. shaft length mm	1150
Operation: - Main cylinder	electro-hydraulic pump EP420D, 400V - 6A, 50 Hz,
- Height adjustment	with remote control
- self-centering jaws	
Seven adapters mm	2x Ø70 L=300 mm, 2x Ø70 L=150 mm
Total length: 1125 mm	1x Ø70 L=100 mm, 1x Ø70 L=75 mm, 1x Ø70 L=50 mm
Min. height from centre mm	830
Max. height from centre mm	1330
Gauge bar	700
Dimensions LxWxH mm	2990 x 1030 x 1390
Weight kg	1200



Adapters







#### **INSTALLATION AND REMOVAL OF RAILWAY AND METRO BEARINGS**

Specially for rail- and metro workshops. Use the right equipment to remove or install tapered roller bearings. This hydraulic aid will allow you to save valuable time and help you work safely and efficiently. Easy to use roll-around model for both **mounting**and **dismounting**.

Туре	BPP 100
Art. no.	700018: incl. manual valve / excl. accessories
	700020: incl. solenoid valve / excl. accessories
Pulling capacity, dismantling tons	adjustable to 100 t max.
Pushing capacity, mounting tons	adjustable to 68 t max.
Max. stroke mm	398
Max. shaft diameter mm depending on accessories	178
Min. shaft diameter mm depending on accessories	120
Operating main cylinder & height adjustment	electro-hydraulic pump BETEX EP211D,
	230V, 12A, 50Hz, with remote control
Min. height centre line towards floor mm	380
Max. height centre line towards floor mm	1050
Gauge bar	700
4 castors	2 rigid castors, 2 swivel castors
Dimensions LxWxH mm	1300 x 520 x 905
Weight kg	560






#### BETEX BPP BEARING PULLER PUSHER, MAX. 100 T CAP.

Step by step dismounting of TBU / SP / TAROL bearing sets









Step by step mounting of TBU / SP / TAROL bearing sets









#### BETEX BPP BEARING PULLER PUSHER

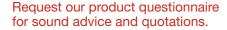
- Mobile and easy to use by one person
- Pulling capacity (dismantling) adjustable to 100 t max.
- Pushing capacity (mounting) adjustable to 68 t max.
- · Suitable for locomotives, passenger and freight cars
- For safe, simple and fast mounting and dismounting of e.g. TBU, SP and TAROL bearing sets
- Wide range of accessories available. The accessory sets are available in various sizes, metric and inch versions (housing-type locomotives and passenger cars)



#### **ACCESSORY SET**

To order the correct accessory set to service bearings (housing-type locomotives and passenger cars), please provide us with the following information:

- · Bearing number and manufacturer number
- · Drawing of bearing and shaft (ask for the questionnaire)
- Railroad name and location



#### **VALVES**

You can choose from 2 models which are equipped with a **manual valve** or a **solenoid valve** 



Manual valve



Solenoid valve

For more information and videos visit our website www.begaspecialtools.com





BETEX BPPS BEARING PULLER PUSHER, SIDE-SHIFT, MAX 100 T CAP.



#### **INSTALLATION AND REMOVAL OF RAILWAY AND METRO BEARINGS**

Specially for rail- and metro workshops. Use the right equipment to remove or install tapered roller bearings. This hydraulic aid will allow you to save valuable time and help you work safely and efficiently. Easy to use roll-around model for both **mounting**.

The BPPS Side-Shift model is compact and easy to roll around because of the four swivelling castors.

Туре	BPPS SIDE-SHIFT
Art. no.	700023: incl. manual valve & side shift / excl. accessories
	700024: incl. solenoid valve & side shift / excl. accessories
Pulling capacity, dismantling tons	adjustable to 100 t max.
Pushing capacity, mounting tons	adjustable to 68 t max.
Max. stroke mm	255
Max. shaft diameter mm depending on accessories	178
Min. shaft diameter mm depending on accessories	90
Operating main cylinder & height adjustment	electro-hydraulic pump BETEX EP211D,
	230V, 12A, 50Hz, with remote control
Min. height centre line towards floor mm	435
Max. height centre line towards floor mm	780
Gauge bar	700
4 castors	4 swivel castors
Dimensions LxWxH mm	1300 x 520 x 955
Weight kg	400





#### BETEX BPPS BEARING PULLER PUSHER, SIDE-SHIFT, MAX 100 T CAP.

Step by step dismounting of TBU / SP / TAROL bearing sets









Step by step mounting of TBU / SP / TAROL bearing sets









#### BETEX BPPS BEARING PULLER PUSHER

- Mobile and easy to use by one person
- Pulling capacity (dismantling) adjustable to 100 t max.
- Pushing capacity (mounting) adjustable to 68 t max.
- · Suitable for locomotives, passenger and freight cars
- For safe, simple and fast mounting and dismounting of e.g. TBU, SP and TAROL bearing sets
- Wide range of accessories available. The accessory sets are available in various sizes, metric and inch versions (housing-type locomotives and passenger cars)
- The side-shift model is an extra compact model and easy to roll around because of the 4 swivel castors



#### **ACCESSORY SET**

To order the correct accessory set to service bearings (housing-type locomotives and passenger cars), please provide us with the following information:

- Bearing number and manufacturer number
- Drawing of bearing and shaft (ask for the questionnaire)
- Railroad name and location

Request our product questionnaire for sound advice and quotations.

#### **VALVES**

You can choose from 2 models which are equipped with a **manual valve** or a **solenoid valve** 



Manual valve



Solenoid valve

For more information and videos visit our website www.begaspecialtools.com





# **EXPLANATION CYLINDERS**



#### **FEATURES:**

- Betex® offers a wide selection of cylinder design, capacity and stroke to match your daily requirements.
- 2. Built for Rugged Industrial/Construction use. All Betex® cylinders meet worldwide safety standards.
- 3. Stop rings, plated pistons and heavy duty construction provide trouble-free operation and long life.
- 4. Heavy duty, wound steel-plated springs provide fast and complete retraction, cycle after cycle, and retain their tension longer. Long-lasting springs contribute substantially to cylinder life.
- 5. Threaded collars and internal plunger threads withstand full loading for maximum flexibility in fixturing.
- 6. All Betex<sup>®</sup> cylinders incorporate a positive piston stop to limit piston travel at the end of the stroke, allowing the cylinder to be operated at full stroke. Piston stops add strength and safety.
- 7. Rod wiper cleans the rod surface during retraction, protecting the inner cylinder assembly from dirt moisture and other contaminants.
- 8. Most Betex® cylinders have a black nitride coating, which provides sustainable protection against moisture and other contaminants. All aluminium cylinders have a hard anodized finish.

#### Cylinders overview

Series	Description	Туре	Capacity ton	Stroke mm	Page
NSSS	General purpose, spring return	Single acting	4.5 -100	25.4 -406	81
NSLS	Low profile, spring return	Single acting	5 -150	6 -17	82
NSCS	Compact, spring return	Single acting	10 -100	38 -62	83
NSHS	Hollow, spring return	Single acting	12 -100	8 -160	84
JLLC	Lock nut, load return	Single acting	50 -1000	50 -300	85
JLPC	Lock nut, load return	Single acting	60 -520	45 -50	86
NDAC	General purpose	Double acting	10 -100	150 -470	87
NDAH	Hollow	Double acting	30 -100	76 -257	88
SSA	Aluminium, spring return	Single acting	20 -100	50 -250	89
ACHC	Aluminium, hollow, spring return	Single acting	30 -60	50 -150	90
ADHC	Aluminium, hollow	Double acting	30 -60	50 -250	91
ALNC	Aluminium, lock nut, load return	Single acting	20 -100	50 -250	92



# BETEX OF THE POWER

# **CYLINDERS**

#### BETEX NSSS series, standard cylinder, spring return, single acting



Model: NSSS series

Capacity : 4.5 - 100 ton Stroke : 25.4 - 406 mm

Max. operating pressure : 700 bar

All rams are single acting with spring return.
 Pistons hard chromed.

• Rams inside roll-polished, outside blasted with black nitride coating.

#### **Power sources:**

Handpumps, footpumps and air/hydraulic pumps and electric pumps.

#### Pump and cylinder sets:

All cylinders are available as sets: cylinder, gauge, couplers, hose and pump, for your ordering convenience.



NSSS 51-NSSS 7513

**NSSS** series

Туре	Cap.		Oil cap	Α	В	D	E	F	Н	J	K	0	Р	U	V	W	Χ	Z	Weight
	ton	mm	cm <sup>3</sup>		ght	mm	mm	mm	mm	mm	mm	ø un	mm	mm	UNC	Ø	mm	mm	Kğ
				Min.	Max.										UNC	un			
NSSS 51	4.5	26	17	110	136		28.6						14						1
NSSS 53	5	76	54	165	241		30					2, ,,	14		4	.1			1.5
NSSS 55	5	127	90	216	343	38	30	25.4	19	25	6	<sup>3</sup> ⁄4"-16	14	25	'/4" -20	1 <sup>1</sup> /2"-16	28	14	1.9
NSSS 57	5	183	129	273	456		30						16						2.4
NSSS 59	5	232	164	324	556		30						16						2.8
NSSS 101		25.4	36.5	90	115.4		42.8			-	-	#10-24un							1.8
NSSS 102		51	73	121	172		42.8			40	6	1"-8	19						2.3
NSSS 104		101	145	171	272		42.8		4.0	40	6	1"-8	19		5,	_1,			3.3
NSSS 106	10	152.5	242	247	399.5	57	45	38	19	40	6	1"-8	19	39	<sup>3</sup> /16"-18	2 <sup>1</sup> /4"-14	30	13	4.4
NSSS 108		203.5	323	298	501.5		45			40	6	1"-8	19						5.4
NSSS 1010		255.5	406	350	605.5		45			40	6	1"-8	19						6.4
NSSS 1012		305.5	486	400	705.5		45			40	6	1"-8	19						6.8
NSSS 1014		356.5	567	451	807.5		45		10	40	6	1"-8	19						8.2
NSSS 151		26.5	63	124	150.5				19										3.3
NSSS 152		52.5	125	149.6	202.1				19										4.1
NSSS 154		102.5	243	200	302.5				19				l	l					5.0
NSSS 156	15	153	363	271.6	424.6	73	55	40	25	38	9.6	1"-8	25.4	47.7	<sup>3</sup> ⁄ <sub>8"</sub> -16	2 <sup>3</sup> /4"-16	30	13	6.8
NSSS 158		203.5	483	322	525.5				25										8.2
NSSS 1510		254.5	604	373	627.5				25										9.5
NSSS 1512		305	724	424	729				25										10.9
NSSS 1514		355.7	845	474.6	830.3				25										11.8
NSSS 1516		406	824	523	829				25										12.8
NSSS 251		25.5	98	139.5	165														5.9
NSSS 252		51	196	165	216														6.4
NSSS 254		102	392	216	318		70		٥٦		40.5	.1,			1, ,,	-5/a			8.2
NSSS 256	25	158.5	610	273	431.5	88	70	55	25	50	10.5	1 <sup>1</sup> /2"-16	25.4	58	'/2" -13	3 <sup>5</sup> /16"12	50	19	10
NSSS 258		209.5	806	324	533.5														12.2
NSSS 2510		260.5	1002	375	636.5														14.1
NSSS 2512		311	1196	425.5	736.5														16.3
NSSS 2514		361.5	1390.5	476	837.5	100	75				10.5					411.40			17.7
NSSS 308	30	209.5	925	387.5	597	103	75	60	57	50	10.5	1 <sup>1</sup> /2"-16	25.4	-	-	4"-12	50	-	18.1
NSSS 502		51	361	177	228														15
NSSS 504		101.5	719	229	330.5	407													19.1
NSSS 506	50	157.5	1116	283	440.5	127	95	80	33	70	3	-	-	95	<sup>1</sup> / <sub>2"</sub> -13	5"-12	55	19	23.1
NSSS 508		203	1446	349	552														27.1
NSSS 5010		260	1853	385	645														30.4
NSSS 5013		335.5	2377	461	796.5	150	100	0.5	00	70						=3/	4-	-	37.6
NSSS 756	75	155	1752	285	440	152	120	95	30	70	3	-	-	-	-	5 <sup>3</sup> /4"-12	45	-	29.5
NSSS 7513	4.5	333.5	3770	491	824.5	4	105	405	10	70	_				2,	67			59
NSSS 1006	100	170	2432	358	528	177	135	105	40	70	3	-	-	139	%" -10	6 <sup>7</sup> /8"-12	45	25	59
NSSS 10010		260	3720	448	708														72.6





BETEX NSLS series, flat cylinder, low height, spring return, single acting



# NSLS series

Туре	Cap. ton	Stroke mm	Oil cap cm³	A Hei Min.	B ight Max.	C	D mm	E ø mm	F Ø mm	G ø mm	H mm	K	L mm	M mm	O Ø mm	P Ø mm	U mm	V ø mm	Weight Kg
				IVIII1.	IVIAX.			1111111	1111111						1111111	1111111			
NSLS 50	5	6	4.5	33	39	28.5	58.5x44	31	25.4	9.5	16	1	22	22	-	-	-	5.3	1.0
NSLS 100	10	12	18.0	42	54	36.5	82.5x60	44	38	11	19	1	30	34	-	-	-	7.5	1.4
NSLS 200	20	12	34.0	51	63	49.3	100x78	60	50.8	15	19	1	39	39	-	-	-	10	3.1
NSLS 300	30	13	54.0	58	71	52.3	117.5x95	73	63.5	16	19	2	47.5	47.5	-	-	-	10	4.5
NSLS 500	50	16	113.0	66	82	66.5	145x115	95	70	19	19	2	57.5	58	-	-	-	11	6.8
NSLS 750	75	16	180.0	79	95	76.2	170x145	120	82.5	20.5	19	2	72.5	70	-	-	-	13.5	11.3
NSLS 1000	100	16	229.0	85	101	76.2	185x160	135	92	20.5	19	2	80	78	-	-	-	13.5	14.5
NSLS 1500	150	17	363.0	100	117	117	225x195	165	115	20.5	23	2	97.5	85	-	-	-	13.5	26.3

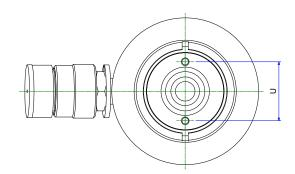


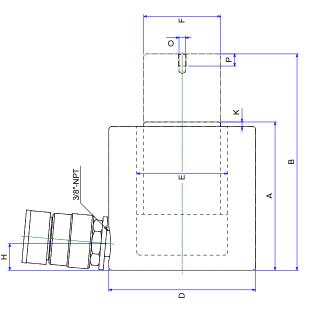


BETEX NSCS series, low height cylinder, short stroke, spring return, single acting









#### **Model: NSCS series**

Capacity : 10 - 100 ton Stroke : 38 - 62 mm Max. operating pressure : 700 bar

- All cylinders are single acting with spring return.
- · Pistons hard chromed.
- Cylinders inside roll-polished, outside blasted with black nitride coating.

#### **NSCS** series

**TIP!** Use in combination with hand and foot pumps, pages 93-105. Accessories, pages 108-112

Туре	Cap. ton	Stroke mm	Oil cap cm3	A Hei	B ght	C mm	D mm	E	F	G	H	K mm	L mm	M	O ø	P ø	U mm	V	Weight Kg
				Min.	Max.			mm	mm	mm					mm	mm		mm	
NSCS 101	10	38	55.0	88	126	-	78	42.8	38	-	17.5	5	-	-	M4	8	26	-	4.1
NSCS 201	20	45	127.0	98	143	-	97	60	50.8	-	17.5	3	-	-	M5	9	39	-	5.0
NSCS 302	30	62	274.0	117	179	-	107	75	63.5	-	19	3	-	-	M5	8	39	-	6.8
NSCS 502	50	60.5	429.0	122	182	-	127	95	70	-	19	2	-	-	M5	8	39	-	10.9
NSCS 1002	100	58	830.0	141.5	199.5	-	165	135	92	-	19	1.5	-	-	M8	10	55	-	22.7





# BETEX NSHS series, hollow cylinder, spring return, single acting



#### **NSHS** series

**TIP!** Use in combination with hand and foot pumps, pages 93-105. Accessories, pages 108-112

centre hole

																		- 1		
Туре	Cap. ton	Stroke mm	Oil cap cm³		B ght Max.	D ø mm	E ø mm	F ø mm	H mm	J mm	K mm	O ø un	P mm	U mm	V ø unc	W ø un	X mm	Y Ø mm	Z mm	Weight Kg
NSHS 120	12	8	14.8	60	68	73	54.1	35	12.5	-	-	<sup>3</sup> / <sub>4</sub> "-16	16	50.8	<sup>5</sup> /16"-18	2 <sup>3</sup> / <sub>4</sub> "-16	33	19.5	9	1.5
NSHS 121	12	42	79	120	162	73	55	35	19	-	-	-	-	50.8	<sup>5</sup> /16"-18	2 <sup>3</sup> / <sub>4</sub> "-16	33	19.5	12.7	3
NSHS 123	12	76	143.2	184	260	73	55	35	19	-	-	-	-			2 <sup>3</sup> /4"-16		19.5	12.7	4.2
NSHS 202	20	51	173	162	213	98.5	75	55	19	54	7	1 <sup>9</sup> / <sub>16</sub> "-16	25	82.6	<sup>3</sup> ⁄8"-16	3 <sup>7</sup> /8"-12	38	27	9.4	7.5
NSHS 206	20	155	527	306	461	98.5	75	55	19	54	7	1 <sup>9</sup> / <sub>16</sub> "-16	25	82.6	<sup>3</sup> ⁄8"-16	3 <sup>7</sup> / <sub>8"</sub> -12	38	27	9.4	13.5
NSHS 302	30	65	310	178.5	243.5	117	90	65	21.5	59.9	0.5	1 <sup>7</sup> /8"-16	25	92		4 <sup>1</sup> / <sub>2</sub> "-12		34	14	11
NSHS 306	30	160	763	330	490	117	90	65	21.5	59.9	0.5	17/8"-16	25	92	<sup>3</sup> ⁄8"-16	41/2"-12	42	34	14	20.4
NSHS 603	60	76	680	247.5	323.5	158.6	125	90	32	89	12.5	23/4"-16	25	130	<sup>1</sup> /2"-13	61/4"-12	50	54	14	26.4
NSHS 606	60	152	1360	323.5	475.5	158.6	125	90	32	89	12.5	23/4"-16	25	130		61 <sub>/4"</sub> -12		54	14	34
NSHS 1003	100	76	1085	254	330	213	165	125	38	125	14	4"-16	30	178	<sup>5</sup> /8" -11	8 <sup>3</sup> / <sub>8"</sub> -12	60	79	19	50.1

BETEX®



# **CYLINDERS WITH LOCK NUT**

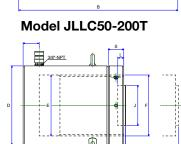
BETEX JLLC series, high tonnage cylinder,

load return, single acting



Stroke

: 50-1000 ton : 50-300 mm.



Model JLLC300-1000T

Single-acting, load return

Max. operating pressure

• Locknut for positive and safe load holding over a long period of time.

: 700 bar

• Chrome plated to prevent corrosion and to lower friction for smoother operation

 Withstands side-load forces up to 5% of rated cylinder capacity without scoring

Stop ring for piston blow-out protection

• Interchangeable, hardened, grooved saddle as standard

High flow coupler and dust cap included on all models

Cylinders outside blasted with black nitride coating.



Туре	Cap.	Stroke	Oil cap.	A Overall h	B	D	E	F	Н	J	K	L	S	Weight	Opti	onal Til	t Saddle
	lon	mm	Cili	Min.	Max.	ø mm	ø mm	mm	mm	mm	mm	mm	mm	Kğ	J1 mm	K1 mm	Туре
JLLC 502	50	50	354.5	164	214	125	95	Tr95x4	20	70	4	13	35	15	70	24	TSA-100
JLLC 506	50	150	1063.5	264	414	125	95	Tr95x4	20	70	4	13	35	25	70	24	TSA-100
JLLC 5010	50	250	1772.5	364	614	125	95	Tr95x4	20	70	4	13	35	35	70	24	TSA-100
JLLC 1002	100	50	665	187	237	165	130	Tr130x4	32	70	4	13	45	30	70	24	TSA-100
JLLC 1006	100	150	1995	287	437	165	130	Tr130x4	32	70	4	13	45	48	70	24	TSA-100
JLLC 10010	100	250	3325	387	637	165	130	Tr130x4	32	70	4	13	45	64	70	24	TSA-100
JLLC 1502	150	50	1005	209	259	205	160	Tr160x6	49	125	4	25	45	53	125	20	TSA-200
JLLC 1506	150	150	3015	309	459	205	160	Tr160x6	49	125	4	25	45	78	125	20	TSA-200
JLLC 15012	150	300	6030	459	759	205	160	Tr160x6	49	125	4	25	45	117	125	20	TSA-200
JLLC 2002	200	50	1345	243	293	235	185	Tr185x6	52	125	4	25	50	83	125	20	TSA-200
JLLC 2006	200	150	4035	343	493	235	185	Tr185x6	52	125	4	25	50	117	125	20	TSA-200
JLLC 20012	200	300	8070	493	793	235	185	Tr185x6	52	125	4	25	50	170	125	20	TSA-200
JLLC 3002	300	50	2167.5	295	345	305	235	Tr235x6	62	160	5	25	60	173	195	75	TSA-300
JLLC 3006	300	150	6502.5	395	545	305	235	Tr235x6	62	160	5	25	60	233	195	75	TSA-300
JLLC 30012	300	300	13005	545	845	305	235	Tr235x6	62	160	5	25	60	323	195	75	TSA-300
JLLC 4002	400	50	2755	335	385	355	265	Tr265x6	76	160	5	25	70	250	225	85	TSA-400
JLLC 4006	400	150	8265	435	585	355	265	Tr265x6	76	160	5	25	70	327	225	85	TSA-400
JLLC 40012	400	300	16530	585	885	355	265	Tr265x6	76	160	5	25	70	441	225	85	TSA-400
JLLC 5002	500	50	3532.5	375	425	395	300	Tr300x6	81	180	5	25	80	367	250	90	TSA-500
JLLC 5006	500	150	10597.5	475	625	395	300	Tr300x6	81	180	5	25	80	466	250	90	TSA-500
JLLC 50012	500	300	21195	625	925	395	300	Tr300x6	81	180	5	25	80	617	250	90	TSA-500
JLLC 6002	600	50	4274	395	445	425	330	Tr330x6	89	195	5	25	85	446	275	95	TSA-600
JLLC 6006	600	150	12823	495	645	425	330	Tr330x6	89	195	5	25	85	562	275	95	TSA-600
JLLC 60012	600	300	25646	645	945	425	330	Tr330x6	89	195	5	25	85	737	275	95	TSA-600
JLLC 8002	800	50	5970	455	505	505	390	Tr390x6	105	225	5	25	100	709	320	120	TSA-800
JLLC 8006	800	150	17910	555	705	505	390	Tr390x6	105	225	5	25	100	870	320	120	TSA-800
JLLC 80012	800	300	35820	705	1005	505	390	Tr390x6	105	225	5	25	100	1110	320	120	TSA-800
JLLC 10002	1000	50	7257	495	545	555	430	Tr430x6	108	250	5	25	110	949	360	135	TSA-1000
JLLC 10006	1000	150	21772	595	745	555	430	Tr430x6	108	250	5	25	110	1141	360	135	TSA-1000
JLLC 100012	1000	300	43544	745	1045	555	430	Tr430x6	108	250	5	25	110	1430	360	135	TSA-1000





# **CYLINDERS WITH LOCK NUT**

BETEX JLPC series, high tonnage cylinder, load return, compact, single acting

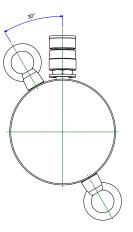


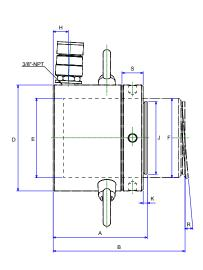


**Model: JLPC series** 

Capacity : 60 - 520 ton Stroke : 45 - 50 mm Max. operating pressure : 700 bar

- Extremely low height for use in confined areas
- Single-acting, load return
- Locknut for positive and safe load holding over a long period of time
- Chrome plated to prevent corrosion and to lower friction for smoother operation
- Withstands side-load forces up to 3% of rated cylinder capacity without scoring
- · Overflow port functions as a stroke limiter
- High flow coupler and dust cap included on all models
- Cylinders inside roll-polished, outside blasted with black nitride coating.





#### JLPC series

Туре	Cap. ton	Stroke mm		A Overall h Min.	B eight mm   Max.	D mm	E ø mm	F ø mm	H mm	J ø mm	K mm	R mm	S mm	Weight Kg
JLPC 602	60	50	433	124	174	140	105	Tr105×6	20	96	5	5°	28	15
JLPC 1002	100	50	715	137	187	175	135	Tr135x6	21	126	8	5°	31	26
JLPC 1502	150	45	963	148	193	220	165	Tr165x6	27	150	9	5°	40	44
JLPC 2002	200	45	1273.5	155	200	245	190	Tr190x6	30	180	10	5°	43	57
JLPC 2502	250	45	1633	159	204	275	215	Tr215x6	32	200	11	5°	44	74
JLPC 4002	400	45	2574	178	223	350	270	Tr270x6	39	250	11	5°	55	134
JLPC 5002	520	45	3179	192	237	400	300	Tr300x6	48	285	10	5°	62	189

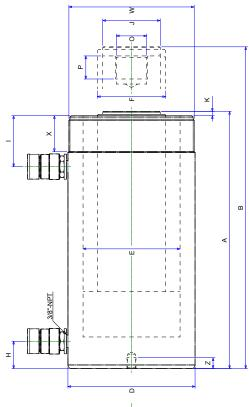




# **BETEX NDAC** series, double acting







#### **Model: NDAC series**

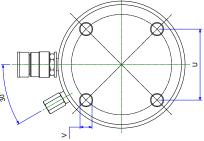
Capacity Stroke

Max. operating pressure

: 10 - 100 ton : 150 - 470 mm : 700 bar

- Perfect for construction, shil yards, utilities, mining and maintenance shops.
- Pistons hard chromed.
- Ram inside roll-polished, outside blasted with black nitride coating.





Overpressure valve

**NDAC** series

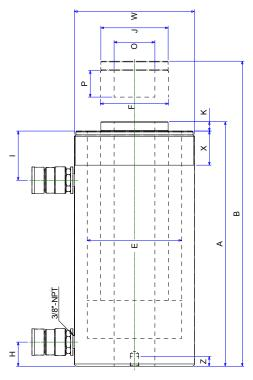
Туре	Ca to Push	n	Stroke mm	cr	cap n³ n Pull	A Hei Min.	B ght Max.	D ø mm	E ø mm	F ø mm	H mm	l mm	J ø mm	K mm	O ø un	P mm	U mm	V ø unc	Z mm	W ø un	X mm	Weight Kg
NDAC 1010	10	4	251	399	144	408	659	78	45	36	36.5	55	40	8	1"-8	25.4	-	-	-	2 <sup>1</sup> /4"-14	27	13
NDAC 1012	10	4	301	478	172	458	759	78	45	36	36.5	55	40	8	1"-8	25.4	-	-	-	2 <sup>1</sup> /4"-14	27	15
NDAC 2512	25	10	305	1175	450	476.5	781.5	103	70	55	25	75	50	11.5	1 <sup>1</sup> /2"-16	25	69.85	<sup>1</sup> /2"-13	19	4"-12	40	29
NDAC 308	30	14	209	923	426	387	596	103	75	55	25	75	50		1 <sup>1</sup> /2"-16			-	-	4"-12	50	20
NDAC 3014	30	14	368	1625	751	547	915	103	75	55	25	75	50	12	1 <sup>1/</sup> 2"-16	25.4	-	-	-	4"-12	50	29
NDAC 506	50	14	150	1062	309	331	481	127	95	80	30	70	70	5	1"-12	25.4	-	-	-	5"-12	50	29
NDAC 5013	50	14	330	2338	680	511	841	127	95	80	30	70	70	5	1"-12	25.4	-	-	-	5"-12	50	43
NDAC 5018	50	14	470	3330	968	675	1145	127	95	80	52	70	70	5	1"-12	25.4	88.9	<sup>5</sup> /8"-11	22	5"-12	50	59
NDAC 756	75	29.5	155	1752	654	348	503	152	120	95	30	75	70	5	1"-12	38		<sup>3</sup> ⁄4"-10		5 <sup>3</sup> / <sub>4</sub> "-12	45	40
NDAC 7513	75	29.5	333	3764	1405	526	859	152	120	95	30	75	70	5	1"-12	38		<sup>3</sup> ⁄4"-10		5 <sup>3</sup> / <sub>4</sub> "-12	45	58
NDAC 1006	100	43	160	2289	1155	358	518	177	135	95	38	71	80		1 <sup>3</sup> /4"-12			<sup>3</sup> ⁄4"-10		6 <sup>7</sup> /8"-12	50	59
NDAC 10013	100	43	330	4721	2383	528	858	177	135	95	38	71	80	5	1 <sup>3</sup> / <sub>4</sub> "-12	35	139.7	<sup>3</sup> /4"-10	25	6 <sup>7</sup> /8"-12	50	83





# BETEX NDAH series, hollow cylinder, double acting





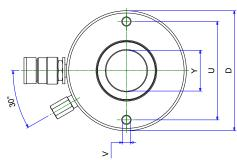
**Model: NDAH series** 

Capacity : 30-100 ton Stroke : 76-257 mm. Max. operating pressure : 700 bar

- · All cylinders are hollow and double acting
- Hard chromed pistons

**NDAH** series

- Cylinders inside roll-polished, outside blasted with black nitride coating.
- Perfect for construction, ship yards, utilities, mining and equipment maintenance



**Centre Hole** 

Туре	Ca to Push	'n	Stroke mm	10	cap m³ ı Pull	A Heigh Min.	B nt mm Max.	D ø mm	E ø mm	F ø mm			J ø mm	K mm	O ø un	P mm	mm	V mm	Z mm	W un	X mm	Ý ø mm	Weight Kg
NDAH 307	30	21	178	849	541	330	508	117	90	65	21.5	60.5	59.5	0.5	1 <sup>7</sup> /8 <u>"</u> -16	25	92	<sup>3</sup> /8 <u>"</u> 16	14	4 <sup>1</sup> /2 <sup>2</sup> 12	42	34	22
NDAH 3010	30	21	257	1226	782	431	688	117	90	65	21.5	60.5			1 <sup>7</sup> /8"-16	25	92	<sup>3</sup> /8 <u>"</u> -16	14	4 <sup>1</sup> /2"-12	42	34	27
NDAH 603	60	41	89	797	526	247.5	336.5	158.6	125	90	32	65			2 <sup>3</sup> /4"-16		130	<sup>1</sup> /2 <u>"</u> -13	14	6 <sup>1</sup> /4 <u>"</u> -12	50	54	28
NDAH 606	60	41	165	1477	975	323.5	488.5	158.6	125	90	32	65			2 <sup>3</sup> /4"-16		130	<sup>1</sup> /2"-13	14	6 <sup>1</sup> /4"-12	50	54	35
NDAH 6010	60	41	257	2300	1518	437.5	694.5	158.6	125	90	32	65	89	12.5	2 <sup>3</sup> /4"-16	25	130	<sup>1</sup> /2"-13	14	6 <sup>1</sup> /4"-12	50	54	45
NDAH 1003	100	64	76	1086	692	254	330	213	165	125	38	82	125	12	4"-16	30	178	<sup>5</sup> /8 <u>"</u> 11	19	8 <sup>3</sup> /8"-12	60	79	52
NDAH 1006	100	64	152	2172	1384	325	477	213	165	125	38	82	125	12	4"-16	30	178	<sup>5</sup> /8 <u>"</u> 11	19	8 <sup>3</sup> /8"-12	60	79	65
NDAH 10010	100	64	256	3656	2331	462	718	213	165	125	38	82	125	12	4"-16	30	178	<sup>5</sup> /8 <u>"</u> 11	19	8 <sup>3</sup> /8"-12	60	79	88





# **ALUMINIUM CYLINDERS**

#### BETEX SSA series, light weight aluminium cylinder, spring return, single acting





- 8 standard models available for 50 to 100 tons.
- Up to 60% lighter than steel cylinders.
- Heavy duty spring for easy and full retraction.
- Large saddle surface for angle load protection.
- High-flow quality couplers.
- Models are provided with carrying handles.
- Rod wiper protects inner rod from dirt.
- Black hard-anodized housing and piston reduce wear and corrosion.

Capacity : 20-100 ton Stroke : 50-250 mm. Max. operating pressure : 700 bar

#### **Base Plate Mounting holes dimensions (mm)**

Model cylinder/ cap. ton	Bolt circle U mm	Thread V mm	Thread Dept X mm
SSA-20	70	M6 x 1.0	10
SSA-30	80	M6 x 1.0	10
SSA-50	110	M6 x 1.0	10
SSA-100	160	M6 x 1.0	10

#### Custom stroke lengths and capacities are available.

#### **SSA** series

Туре	Cap. ton	Stroke mm	Oil cap cm³	A Overall Minimum	B height Maximum	D ø mm	E ø mm	F Ø mm	H ø mm	J ø mm	K mm	L mm	Weight Kg
SSA 202		50	166	168	218	92	65	55	25	40	3	9	4.3
SSA 204	20	100	332	218	318	92	65	55	25	40	3	9	5
SSA 206	20	150	498	268	418	92	65	55	25	40	3	9	5.7
SSA 208		200	664	318	518	92	65	55	25	40	3	9	6.5
SSA 302		50	221	175	225	110	75	60	25	40	3	9	6
SSA 304	30	100	442	225	325	110	75	60	25	40	3	9	6.9
SSA 306	30	150	663	275	425	110	75	60	25	40	3	9	7.9
SSA 308		200	884	325	525	110	75	60	25	40	3	9	8.8
SSA 502		50	354.5	171	221	135	95	80	30	70	6	12	7.7
SSA 504		100	709	221	321	135	95	80	30	70	6	12	9.1
SSA 506	50	150	1063.5	271	421	135	95	80	30	70	6	12	11.7
SSA 508		200	1418	321	521	135	95	80	30	70	6	12	13.5
SSA 5010		250	1772.5	371	621	135	95	80	30	70	6	12	16.4
SSA 1002		50	715	185	235	200	135	105	45	70	6	12	17.2
SSA 1004		100	1430	235	335	200	135	105	45	70	6	12	21
SSA 1006	100	150	2145	285	435	200	135	105	45	70	6	12	25.1
SSA 1008		200	2860	335	535	200	135	105	45	70	6	12	28.5
SSA 10010		250	3575	388	638	200	135	105	45	70	6	12	30.7





# **ALUMINIUM CYLINDERS**

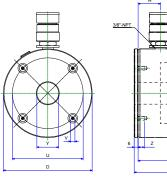
BETEX ACHC series, light weight aluminium cylinder, hollow, spring return, single acting

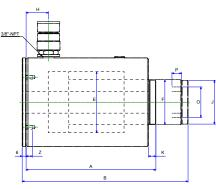






Model ACHC 30-60T





#### Model: ACHC series

- · Half the weight of steel cylinders
- Heavy duty spring for fast & full return
- Chrome plated centre hole for extra protection
- Large bearing surfaces for side load protection
- Carrying handles standard on some models
- Black hard-anodized coating reduces wear & corrosion
- Stop rings for piston blow-out protection
- Rod wiper protects inner rod from dirt

Capacity : 30 & 60 ton Stroke : 50-150 mm. Max. operating pressure : 700 bar

#### Base Plate Mounting holes dimensions (mm)

Model cylinder/ cap. ton	Bolt circle U mm	Thread V mm	Thread Dept Z mm	Centre hole Y ø mm
ACHC-30	110	M6 x 1.0	10	34
ACHC-60	160	M6 x 1.0	10	54

Туре	Cap. ton	Stroke mm	Oil cap cm³	A Overall h Min.	B eight mm Max.	D ø mm	E ø mm	F ø mm	H mm	J ø mm	K mm	O Ø un	P mm	Weight Kg
ACHC 302	30	50	275	202	252	138	95	70	35	68	11.5	1 <sup>7</sup> /8"-16	25	10
ACHC 306	30	150	825	327	477	138	95	70	35	68	11.5	-	25	14
ACHC 602	60	50	447.5	250	300	200	125	100	50	89	14	2 <sup>3</sup> /4"-16	25	19.5
ACHC 606	60	150	1342	350	500	200	125	100	50	89	14	-	25	25





# **ALUMINIUM CYLINDERS**

BETEX ADHC series, light weight aluminium cylinder, hollow, double acting



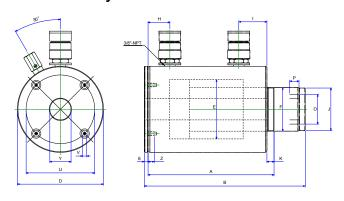
#### Model: ADHC series

**ADHC** series

- Half the weight of steel cylinders
- Steel piston for protection against load damage
- Cylinders inside roll-polished, outside blasted with black nitride coating
- All models are provided with carrying handles
- Black hard-anodized coating reduces wear and corrosion
- Stop rings for piston blow-out protection
- · Rod wiper protects inner rod from dirt



Model ADHC cylinders 30-60T



Capacity : 30-60 ton Stroke : 50-250 mm. Max. operating pressure : 700 bar

#### **Base Plate Mounting holes dimensions (mm)**

Model cylinder/ cap. ton	Bolt circle U mm	Thread V mm	Thread Dept Z mm
ADHC-30	110	M6 x 1.0	10
ADHC-60	160	M6 x 1.0	10

<b>-</b> .		
Centre	hΛ	Δ.
CEILLE	HU	

Туре	Cap. ton	Stroke mm	Cap. ton Push	Cap. ton Pull	Oil cap cm³ Push		A Overall h Min.	B eight mm   Max.	D ø mm	E ø mm	F ø mm	H mm	l mm	J ø mm	K	P mm	O ø un	Ý ø mm	Weight Kg
ADHC 302	30	50	38.5	22.7	275	162	202	252	138	95	70	35	45	68	11.5	25	1 <sup>7</sup> /8 <u>*</u> 16	34	9.3
ADHC 306	30	150	38.5	22.7	825	486	327	477	138	95	70	35	45	68	11.5	25	-	34	13
ADHC 3010	30	250	38.5	22.7	1374	810	430	680	138	95	70	35	45	68	11.5	25	-	34	16
ADHC 602	60	50	62.6	31	447.5	221	250	300	200	125	100	50	50	89	14	25	2 <sup>3</sup> /4"-16	54	15.5
ADHC 606	60	150	62.6	31	1342	662	350	500	200	125	100	50	50	89	14	25	-	54	23
ADHC 6010	60	250	62.6	31	2237	1104	433	683	200	125	100	50	50	89	14	25	-	54	30.5





# **ALUMINIUM CYLINDERS WITH LOCK NUT**

BETEX ALNC series, light weight aluminium-cylinder, load return, single acting

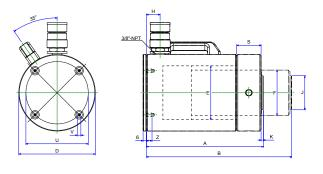




- Half the weight of steel cylinders
- Locknut for positive and safe load holding over a long period of time.
- Large bearing surfaces for side load protection
- All models are provided with carrying handles
- Black hard-anodized coating reduces wear & corrosion
- Stop rings for piston blow-out protection

# BETEX!

Model ALNC cylinders 50-100T



Capacity : 20-100 ton Stroke : 50-250 mm. Max. operating pressure : 700 bar

#### **Base Plate Mounting holes dimensions (mm)**

Model cylinder/ cap. ton	Bolt circle U mm	Thread V mm	Thread Depth X mm
ALNC-20	70	M6 x 1.0	10
ALNC-30	80	M6 x 1.0	10
ALNC-50	110	M6 x 1.0	10
ALNC-100	160	M6 x 1.0	10

**TIP!** Use in combination with hand and foot pumps, pages 93-105. Accessories, pages 108-112

#### **ALNC** series

							1 0						
Туре	Cap. ton	Stroke mm	Oil cap cm³	A Overall he Min.	B eight mm   Max.	D ø mm	E ø mm	F ø mm	H ø mm	J ø mm	K mm	L mm	Weight Kg
ALNC 202		50	166	212	262	92	65	Tr55×3	25	40	3	25	4.8
ALNC 204	20	100	332	262	362	92	65	Tr55×3	25	40	3	25	5.5
ALNC 206	20	150	498	312	462	92	65	Tr55×3	25	40	3	25	6.3
ALNC 208		200	664	412	612	92	65	Tr55×3	25	40	3	25	6.9
ALNC 302		50	221	205	255	110	75	Tr60×3	25	40	3	30	6.9
ALNC 304	30	100	442	255	355	110	75	Tr60×3	25	40	3	30	7.7
ALNC 306	30	150	663	305	455	110	75	Tr60×3	25	40	3	30	7.6
ALNC 308		200	884	355	555	110	75	Tr60×3	25	40	3	30	9.6
ALNC 502		50	354	212	262	135	95	Tr80×4	30	60	3	43	9.3
ALNC 504		100	708	262	362	135	95	Tr80×4	30	60	3	43	10.7
ALNC 506	50	150	1062	312	462	135	95	Tr80×4	30	60	3	43	13.7
ALNC 508		200	1418	362	562	135	95	Tr80×4	30	60	3	43	14.5
ALNC 5010		250	1770	412	662	135	95	Tr80×4	30	60	3	43	16.5
ALNC 1002		50	715	235	285	200	135	Tr105×6	45	70	3	51	21.7
ALNC 1004		100	1430	285	385	200	135	Tr105×6	45	70	3	51	25.2
ALNC 1006	100	150	2145	335	485	200	135	Tr105×6	45	70	3	51	29.2
ALNC 1008		200	2860	385	585	200	135	Tr105×6	45	70	3	51	33
ALNC 10010		250	3575	435	685	200	135	Tr105×6	45	70	3	51	35.4





#### BETEX PB / HC SERIES, STEEL HAND PUMPS, HEAVY DUTY, 700 BAR



- The rugged welded construction effectively prevents collision damage and deformation.
- The professional choice for a wide range of industrial applications.
- Automatic overload-relief valve (700 bar) protects components in hydraulic systems and ensures safe operation.
- External control and locking of maximum pressure.
- Carrying handles for easy portability.

#### Also available as **HAND PUMP SET**, including:

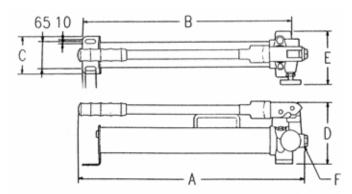
- T-adapter
- gauge
- hose 1.5 mtr
- high-flow quality couplers
- steel storage case
- except HC 2500, this is not available as a set

#### **PB/HC** series

Hand pum	p	Hand pum	p set
Туре	Art. no.	Туре	Art. no.
PB 350	7262350	PB 350	7262351
PB 600	7262600	PB 600	7262601
PB 700	7262700	PB 700	7262701
HC 1500	72621500	HC 1500	72621501
HC 2000	72622000	HC 2000	72622001
HC 2500	72622500		



Combi-set PB 700



TIP! Use in combination with accessories page 108 -112

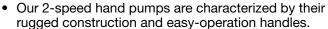
Туре		re rating ar) 2nd stage	Usable oil capacity cm <sup>3</sup>	Oil volume cr 1st stage	per stroke n³ 2nd stage	A mm	B mm	C mm	D mm	E mm	Oil port thread F	Weight Kg
PB 350	13.8	700	350	13.0	2.8	335	303	90	146	128	3/8"-NPT	5.5
PB 600	13.8	700	600	13.0	2.8	543	480	90	146	142	3/8"-NPT	7.3
PB 700	13.8	700	700	13.0	2.8	632	541	90	146	128	3/8"-NPT	7.6
HC 1500	13.8	700	1500	13.0	2.8	633	551	106	200	142	3/8"-NPT	11.2
HC 2000	13.8	700	2000	13.0	2.8	580	523	140	189	148	3/8"-NPT	11.5
HC 2500	13.8	700	2500	13.0	2.8	713	632	106	200	142	3/8"-NPT	12





#### BETEX AHP SERIES, LIGHTWEIGHT ALUMINIUM HAND PUMPS, 700 BAR





- Aluminium alloy construction and handy release knobs with locking mechanism are perfect for industrial applications and daily operations.
- The lightweight design makes it an easily portable and portability
- Double-acting design on AHP703D is ideal for double-acting cylinders, without the need for extra control valve and adaptors.
- Automatic overload-relief valve (700 bar) protects components in hydraulic systems and ensures safe operation.

#### Also available as **HAND PUMP SET**, including:

- T-adapter
- gauge
- hose 1.5 mtr
- couplings
- steel storage case


#### **AHP** series

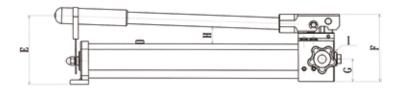
Hand	pump	Hand pump set						
Туре	Art. no.	Туре	Art. no.					
AHP 701	7265500	AHP 701	7265501					
AHP 702	7265700	AHP 702	7265701					
AHP 703	7265750	AHP 703	7265751					
AHP 703D	7265760	AHP 703D	7265761					





Combi-set AHP 702





TIP! Use in combination with accessories page 108 -112

Туре	(b	re rating ar) 2nd stage	Usable oil cap. cm <sup>3</sup>	strok	ume per e cm³ 2nd stage	A mm	B mm	C mm	D mm	E mm	F mm	G mm	H mm	I	Weight Kg
AHP 701	13.8	700	350	12.9	1	391	361	110	77	140	127	42.5	37	<sup>3</sup> /8" -NPT	2.3
AHP 702	13.8	700	1000	12.9	2.3	542	513	110	77	130	127	42.5	-	3/8" -NPT	3.5
AHP 703	13.8	700	2000	12.9	2.3	623	556	150	102	135	135	50	-	3/8" -NPT	6
AHP 703D	13.8	700	2000	12.9	2.3	623	556	150	102	135	135	24/37	-	3/8" -NPT	7.0





#### BETEX HP 35 SERIES, STEEL HAND PUMPS, HEAVY-DUTY, 3.5 LITER, 700 BAR



Max. working pressure: 700 bar.

**HP 35 series** 

Art. no.

7200056

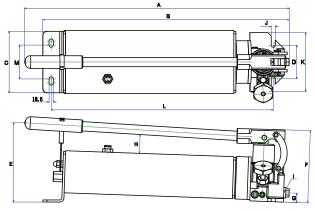
7200057

Туре

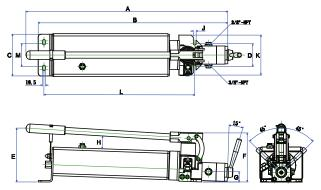
HP 35

**HP 35D** 

- Large 3/8" pressure port for maximum flow. Low handle effort for easy operation.
- Two-speed pump provides rapid pumping to load the cylinder quickly.
- Our hand pumps are characterized by their rugged steel construction and easy-operation handles.
- The handy release knobs with locking mechanism are perfect for industrial applications and daily operations.
- Specially designed HP 35D for double-acting cylinders without the need for extra control valve and adapters.
- Automatic overload-relief valve (700 bar) protects components in hydraulic systems and ensures safe operation.



HP 35 model



HP 35D model (double-acting)

TIP! Use in combination with accessories page 108 -112

Туре	(b	re rating ar) 2nd stage	Usable oil cap. cm³		ime per e cm³ 2nd stage	A mm	B mm	C	D mm	E mm	F mm	G mm	H mm	I	Weight Kg
HP 35	28	700	3500	40	3	629	586	146	79.7	79.7	79.7	22.35	45	3/8" -NPT	16.5
HP 35D	28	700	3500	40	3	706	663	146	79.7	79.7	79.7	36	45	<sup>3</sup> /8" -NPT	16.8

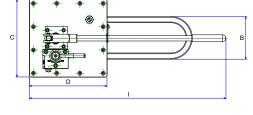


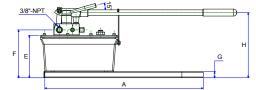


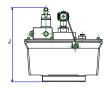
# BETEX HP 80 SERIES, STEEL HAND PUMPS, HEAVY-DUTY, 8 LITER, 700 BAR



- Forged construction made of steel
- Automatic overload-relief valve (700 bar) protects components in hydraulic systems and ensures safe operation.
- New inlet/outlet design features slow deflation function reducing noise, and allows multi-directional operation.
- Two-speed pumps provide rapid pumping to load the cylinder quickly
- Specially designed HP 80D for double-acting cylinders without the need for extra control valve and adapters.







#### **HP 80 series**

Туре	Art. no.
HP 80	7200063
HP 80D	7200064

TIP! Use in combination with accessories page 108 -112

Туре		re rating ar) 2nd stage	Usable oil cap. cm³	Oil volu strok 1st stage	ime per e cm³ 2nd stage	A mm	B mm	C	D mm	E mm	F mm	G mm	H mm	l mm	J mm	Weight Kg
HP 80	27.5	700	8000	113	4	635	171	310	310	170	192	25	261	787	298	25
HP 80D	27.5	700	8000	113	4	635	171	310	310	170	194	25	261	787	318	25





# **FOOT PUMPS**

# BETEX FHB SERIES, STEEL FOOT PUMPS, 700 BAR



- Max. working pressure: 700 bar
- Large 3/8" pressure port for maximum flow.
  Betex® innovative foot pumps are not only attractively designed, but are also durable and stable.
- Foot-operated pump and release pedal, providing accurate control for operating in different conditions
- Available as two-speed operation in forged steel construction.
- Spring-loaded foot pedal is convenient and easy to
- Automatic overload-relief valve (700 bar) protects components in hydraulic systems and ensures safe operation.

#### **FHB** series

Туре	Art. no.
FHB 350	7200058
FHB 600	7200059
FHB 700	7200060

TIP! Use in combination with accessories page 108 -112

Туре		re rating ar) 2nd stage	Usable oil cap. cm³		ime per e cm³ 2nd stage	A mm	B mm	C mm	D mm	E ø mm	F mm	G mm	H mm	I	Weight Kg
FHB 350	20	700	350	13	2.8	474	174	192	414	10.6	30	158	17	3/8"-NPT	8.5
FHB 600	20	700	600	13	2.8	660	174	192	600	10.6	30	158	17	3/8" -NPT	10.8
FHB 700	20	700	700	13	2.8	708	174	192	648	10.6	30	160	17	3/8"-NPT	11.1





# **AIR PUMPS**

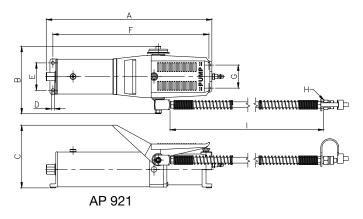
#### BETEX AP 921 SERIES, AIR-HYDRAULIC FOOT PUMP, 700 BAR



- The air-driven hydraulic pump is designed for use with single-acting cyinders and tools like the Betex cylinder series.
- Rugged construction: most components are made of aluminium alloy and are built for long service life, easy operation and portability
- Automatic overload-relief valve (700 bar) protects components in hydraulic systems and ensures safe operation.
- New inlet/outlet design features slow deflation function reducing noise.

#### **AP** series

Туре	Art. no.
AP 921	7200061



TIP! Use in combination with accessories page 108 -112

Туре	Pressure rating max. (bar)	Usable oil cap. cm³		ume per /min 2nd stage	Air pres- sure bar	A mm	B mm	C	D ø mm	E mm	F mm	G mm	Н	l m	Weight Kg
AP 921	700	750	700	100	7 -10	423	170	160	8	70	399	59	<sup>1</sup> / <sub>4"</sub> -NPT	1.5	5.4





# **AIR PUMPS**

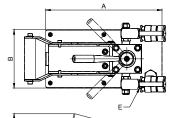
#### BETEX AP 1600/3000 SERIES, AIR-HYDRAULIC FOOT PUMP, 700 BAR

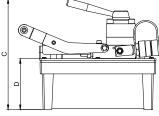


- The air-driven hydraulic pump is designed for use with single-acting cyinders and tools like the Betex cylinder serie.
- Rugged construction: most components are made of aluminium alloy and are built for long service life, easy operation and portability
- Automatic overload-relief valve (700 bar) protects components in hydraulic systems and ensures safe operation
- New inlet/outlet design features slow deflation function reducing noise,
- The D models have been specially designed for double-acting cylinders without the need for extra control valve and adapters.
- The AP 1600S is also available as set.



Туре	AP 1600D	AP 3000S	AP 3000D	AP 1600S Set
Art. no.	72000621	72000622	72000623	72000626





TIP! Use in combination with accessories page 108 -112

Туре	Function	Pressure rating max. (bar)	Usable oil cap. cm <sup>3</sup>		ıme per /min 2nd stage	Air supply (bar)	A mm	B mm	C mm	D mm	E	Weight Kg
AP 1600S	single	700	1600	1250	193	7 -10	257	129	205	112.6	3/8"-NPT	7.5
AP 1600D	double	700	1600	1250	193	7 -10	257	129	245	112.6	3/8"-NPT	8.3
AP 3000S	single	700	3000	1250	193	7 -10	325	160	205	113.5	3/8"-NPT	10.0
AP 3000D	double	700	3000	1250	193	7 -10	325	160	246	113.5	3/8"-NPT	10.3





# **AIR PUMPS**

# BETEX AP 8000 SERIES, AIR-HYDRAULIC PUMPS, 700 BAR

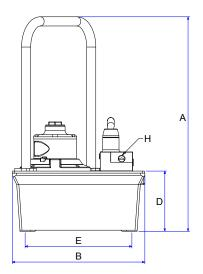


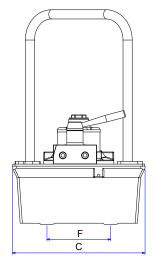


- Two speed operation for fast cylinder advance
- 8L durable aluminium reservoir
- Air motor capable of starting under full load
- Automatic overload-relief valve (700 bar) protects components in hydraulic systems and ensures safe operation
- ensures safe operation
  Specially designed AP 8000D is for double-acting cylinders without the need for extra control valve and adapters

# AP series

Туре	Art. no.
AP 8000S	72000624
AP 8000D	72000625





TIP! Use in combination with accessories page 108 -112

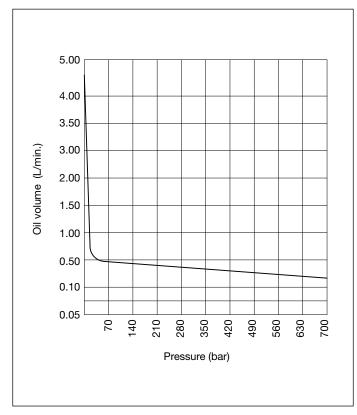
Туре	Function	Pressure rating max. (bar)	Usable oil cap. cm <sup>3</sup>		ume per /min 2nd stage	A mm	B mm	C mm	D mm	E mm	F mm	Н	Weight Kg
AP 8000S	single	700	8000	4700	280	505	312	312	142	251	149	<sup>3</sup> ⁄8"-NPT	20
AP 8000D	double	700	8000	4700	280	505	312	312	142	251	149	<sup>3</sup> ⁄8"-NPT	20





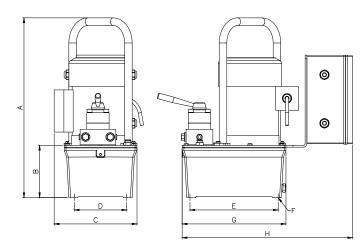
# BETEX EP 13 SERIES, ELEKTRIC HYDRAULIC PUMPS, 3 LITER, 700 BAR





**EP 13S** 

- Electric pump, 120/230V, 5A, 50/60Hz universal motor, thermal protection
- Very quiet (about 80dBA at 700 bar)
- Remote control incl. cord (3 mtr)
- Automatic overload-relief valve (700 bar) protects components in hydraulic systems and ensures safe operation
- Specially designed EP 13D for double-acting cylinders without the need for extra control valve and adapters



#### EP 13 series

Туре	Art. no.	Voltage	Valve	Valve function	Motor
EP 13S	8300010	120V	2 pos./	Hold / return	0.37kW,
EP 13S	8300012	230V	2-way		120V/10A-230V/5A
EP 13D	8300011	120V	3 pos./	Advance / hold	50/60Hz,
EP 13D	8300013	230V	4-way	return	single phase

TIP! Use in combination with accessories page 108 -112

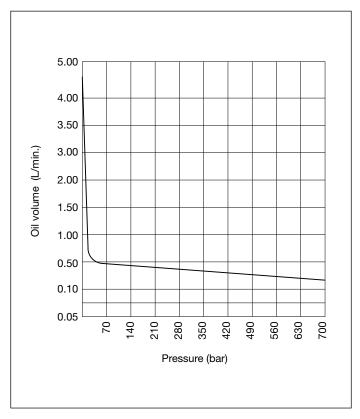
Туре	Function	Content reservoir (liter)	Usable oil (liter)	Max. pressure (bar)	0 bar		olume n.@60Hz) 350 bar			B mm	C mm	D mm	E mm	F	G mm	H mm	Weight Kg
EP 13S	single	3	2.8	700	4200	2800	330	300	512	149	236	149.5	251	<sup>1</sup> / <sub>4</sub> "- 20UNF	296	485	26.5
														10 deep			
EP 13D	double	3	2.8	700	4200	2800	330	300	512	149	236	149.5	251	<sup>1</sup> / <sub>4</sub> "- 20UNF	296	485	26.5
														10 deep			





# BETEX EP 18 SERIES, ELECTRO-HYDRAULIC PUMPS, 8 LITER, 700 BAR



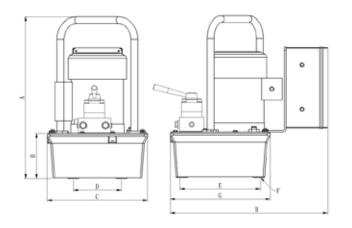


#### EP18DS

- Electric pump, 120/230V, 5A, 50/60Hz universal motor, thermal protected
- Very quiet (about 80dBA at 700 bar)
- Remote control incl. cord (3 mtr)
- Automatic overload-relief valve (700 bar) protects components in hydraulic systems and ensures safe operation
- The EP 18D has been specially designed for double-acting cylinders without the need for extra control valve and adapters
- Type EP 18SS and EP 18DS are fitted with a solenoid valve

#### EP 18 series

Туре	Valve	Valve function	Motor
EP 18S(S)*	2 pos./ 2-way	Hold / return	0.37kW, 120V/10A-230V/5A
EP 18D(S)*	3 pos./ 4-way	Advance / hold return	50/60Hz, single phase



TIP! Use in combination with accessories page 108 -112

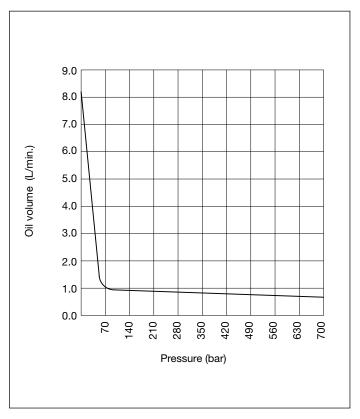
Туре	Art. no.	Voltage*	Function	Content reservoir (liter)	Usable oil (liter)	Max. pressure (bar)	C	min.@	ne (cm3 60Hz) bar	s/	A mm	B mm	C mm	D mm	E mm	F	G mm	H mm	Weight kg
				,,	,,	( , ,	0	7	350	700									
EP 18S EP 18S	8300021 8300031	120V 230V	single	8	6	700	4200	2800	330	300	505	142	312	149.5	251	1/4"-20UNF 15 deep	312	492	31
EP 18D EP 18D	8300023 8300033	120V 230V	double	8	6	700	4200	2800	330	300	505	142	312	149.5	251	1/4"-20UNF 15 deep	312	492	31
EP 18SS** EP 18SS**	8300022 8300032	120V 230V	single	8	6	700	4200	2800	330	300	505	142	312	149.5	251	1/4"-20UNF 15 deep	312	492	31
EP 18DS** EP 18DS**	8300024 8300034	120V 230V	double	8	6	700	4200	2800	330	300	505	142	312	149.5	251	1/4"-20UNF 15 deep	312	492	31

 $<sup>^{\</sup>star}$  120V models also available  $^{\star\star}$  model with solenoid valve



# BETEX EP 211 SERIES, ELECTRO-HYDRAULIC PUMPS, 11 LITER, 700 BAR



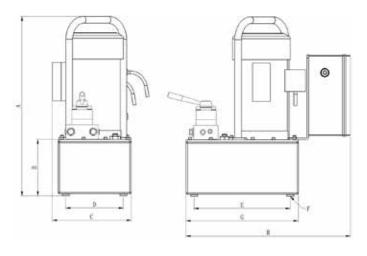


#### **EP 211D**

- Electric pump, 120/230V, 5A, 50/60Hz universal motor, thermal protection
- Very quiet (about 80dBA at 700 bar)
- Remote control incl. cord (3 mtr)
  Automatic overload-relief valve (700 bar) protects components in hydraulic systems and ensures safe operation
- The EP 211D has been specially designed for double-acting cylinders without the need for extra control valve and adapters
- Type EP 211SS and EP 211DS are fitted with a solenoid valve

#### EP 211 series

Туре	Valve	Valve function	Motor
EP 211S(S)*	2 pos./ 2-way	Hold / return	1.12kW, 120V/23A-230V/12A
EP 211D(S)*	3 pos./ 4-way	Advance / hold return	50/60Hz, single phase



TIP! Use in combination with accessories page 108 -112

Туре	Art. no.	Voltage*	Function	Content reservoir (liter)	Usable oil (liter)	Max. pressure (bar)	Ó		ne (cm3 60Hz) bar	3/	A mm	B mm	C mm	D mm	E mm	F	G mm	H mm	Weight kg
				(,	(,	(52.7)	0	7	350	700									
EP 211S EP 211S	8300041 8300051	120V 230V	single	11	8.5	700	8200	7400	840	750	560	176	247	180	300	1/2"-20UNF 15 deep	350	512.5	37
EP 211D EP 211D	8300043 8300053	120V 230V	double	11	8.5	700	8200	7400	840	750	560	176	247	180	300	1/2"-20UNF 15 deep	350	512.5	37
EP211SS** EP211SS**	8300042 8300052	120V 230V	single	11	8.5	700	8200	7400	840	750	560	176	247	180	300	1/2"-20UNF 15 deep	350	512.5	37
EP211DS** EP211DS**	8300044 8300054	120V 230V	double	11	8.5	700	8200	7400	840	750	560	176	247	180	300	1/2"-20UNF 15 deep	350	512.5	37

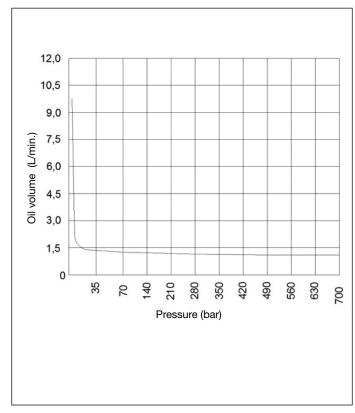
<sup>\* 120</sup>V models also available \*\* model with solenoid valve





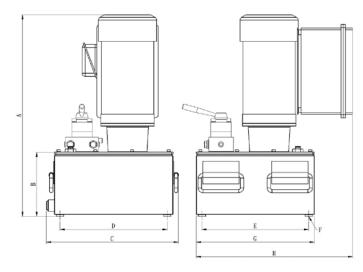
# BETEX EP 320 SERIES, ELECTRO-HYDRAULIC, 20 LITER, 700 BAR





**EP 320S** 

- Electric pump, 230/400V, 5A, 50/60Hz universal motor, thermal protection
- Very quiet (about 80dBA at 700 bar)
- Remote control incl. cord (3 mtr)
- Automatic overload-relief valve (700 bar) protects components in hydraulic systems and ensures safe operation
- Specially designed EP 13D for double-acting cylinders without the need for extra control valve and adapters



#### EP320 series

Туре	Art. no.	Valve	Valve function	Motor
EP 320S	8300061	2 pos./ 2-way	Hold / return	1.49kW 230V/7.5A-400V/5A
EP 320D	8300063	3 pos./ 4-way	Advance / hold return	50/60Hz 3 phase

**TIP!** Use in combination with accessories page 108 -112

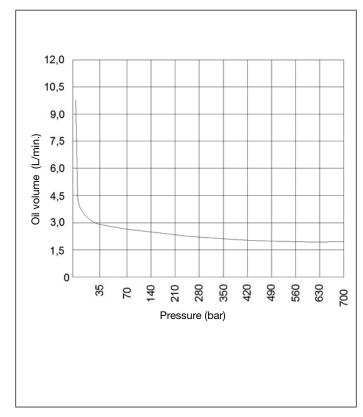
Туре	Function	Content reservoir (liter)	Usable oil (liter)	Max. pressure (bar)	7 bar	(cm³/mii	olume n.@60Hz) 350 bar			B mm	m O m	D mm	E mm	F	G mm	H	Weight Kg
EP 320S	single	20	15	700	9500	1100	1060	980	630	199	407	330	330	<sup>1</sup> / <sub>2"</sub> - 20UNF	365	483	54
														19 deep			
EP 320D	double	20	15	700	9500	1100	1060	980	630	199	407	330	330	<sup>1</sup> /2"- 20UNF	365	483	54
														19 deep			





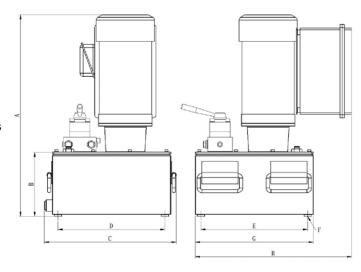
# BETEX EP 420 SERIES, ELECTRO-HYDRAULIC PUMPS, 20 LITER, 700 BAR





**EP 420D** 

- Electric pump, 230/400V, 6A, 50/60Hz universal motor, thermal protection
- Very quiet (about 80dBA at 700 bar)
- Remote control incl. cord (3 mtr)
- Automatic overload-relief valve (700 bar) protects components in hydraulic systems and ensures safe operation
- Specially designed EP 420D for double-acting cylinders without the need for extra control valve and adapters



#### EP 420 series

Туре	Art. no.	Valve	Valve function	Motor
EP 420S	8300081	2 pos./ 2-way	Hold / return	2.24kW 230V/10A-400V/6A
EP 420D	8300083	3 pos./ 4-way	Advance / hold return	50/60Hz 3 phase

**TIP!** Use in combination with accessories page 108 -112

Туре	Function	Content reservoir (liter)	Usable oil (liter)	Max. pressure (bar)	7 bar	(cm³/mii	olume n.@60Hz) 350 bar			B mm	C mm	D mm	E mm	F	G mm	H mm	Weight Kg
EP 420S	single	20	15	700	9500	2600	2100	1950	630	199	407	330	330	<sup>1</sup> / <sub>2"</sub> - 20UNF	365	483	59
														19 deep			
EP 420D	double	20	15	700	9500	2600	2100	1950	630	199	407	330	330	<sup>1</sup> /2"- 20UNF	365	483	59
														19 deep			





# **ULTRA HIGH PRESSURE PUMPS**

# BETEX AHP/UHP SERIES, ULTRA HIGH PRESSURE - ALUMINIUM HAND PUMPS: 1000 / 1500 / 2800 BAR



**AHP 704** 



Hand pump set UHP 2800



**UHP 2800** 



AHP 705

- AHP704: high working pressure up to 1000 / 1500 bar
- UHP 2800 light weight model for ultra high working pressure of 2800 bar for special applications
- Automatic overload-relief valve protects components in hydraulic systems and ensures safe operation

# Also available as HAND PUMP SETS, which are supplied complete with:

- T-adapter
- gauge
- hose 1.8 mtr
- couplings
- steel storage case

# A B

#### **AHP/UHP** series

Туре	Art. no.
AHP 704	7265800
AHP 705	7265900
UHP 2800	7292800

|--|

Туре	(b	e rating ar) 2nd stage	Usable oil cap. cm <sup>3</sup>		ime per e cm³ 2nd stage	A mm	B mm	C mm	D mm	E mm	F mm	G mm	H mm	_	Weight Kg
AHP 704	13.8	1000	1000	12.9	1.65	539	501	110	77	145	127	42.5	37	<sup>3</sup> / <sub>8"</sub> - NPT	3.5
AHP 705	13.8	1500	2700	6.5	1.00	699	629	150	102	152	157	50	37	<sup>3</sup> / <sub>4</sub> " -16UNF	6.7
UHP 2800	14.0	2800	1000	12.9	0.65	620	488	80	140	108	157	26	37	<sup>3</sup> ⁄4"-16UNF	5.3





# **ULTRA HIGH PRESSURE AIR PUMPS**

#### BETEX UHAP SERIES, ULTRA HIGH PRESSURE ALUMINIUM AIR PUMPS, 2800 BAR



General purpose air driven ultra high pressure hydraulic pump. Suitable for pumping water and oil up to 2800 bar.

- Portable, compact
- Single acting
- Max. working pressure: 7 bar
- Max. output pressure: 2800 bar
- With easy to connect bayonet coupler and flexible hose (3 mtr)
- Automatic overload-relief valve
- Including air filter and gauge

Optional: trolley

Model: UHAP 2800
Capacity: 2800 bar
Oil capacity: 5 liter

Max. cap.: **0.43** liter p/min,

at 7 bar air pressure

Model: UHAP 2800 ULTRA

Capacity: 2800 bar Oil capacity: 5 liter

Max. cap.: **0.75** liter p/min,

at 7 bar air pressure

#### Both pumps are inclusive:

- gauge (0-3000 bar scale)
- flexible HD hose (3 mtr, incl extra coupler set)
- coupler 1/4"



Туре	Art. no.	Capacity	Oil capacity	Max. capacity	Weight Kg
UHAP 2800	7292803	2800 bar	5 liter	0.43 Liter p/min, at 7 bar air pressure	29
UHAP 2800 ULTRA	7292802	2800 bar	5 liter	0.75 Liter p/min, at 7 bar air pressure	32



#### **ACCESSORIES** Max. working pressure, 700 bar

With this simple yet complete line of accessories, consisting of hydraulic hoses, couplings, manifolds, pressure gauges, Betex has the right accessory for a secure and optimally functioning system.

#### **COUPLER SETS**

**HPHS 3330** 

<sup>3</sup>/<sub>8</sub>" NPT

BETEX supplies a variety of screw-set quick couplers in four different sizes. These can also be used with

<ul><li>n four differ existing hyd</li><li>All couplers have an anti and/or high-</li></ul>	CP 330B CP 331B CP 332B CP 430 CP 431 CP 432				
Type hoses	End one	End two	Length (mm)	ID (mm)	
Rubber					CP 4
HS 332	<sup>3</sup> /8" NPT	3/8" NPT	600	6.4	
HS 333	<sup>3</sup> /8" NPT	3/8" NPT	900	6.4	HOSES
HS 335	<sup>3</sup> /8" NPT	3/8" NPT	1500	6.4	Heavy-du
HS 336	3/8" NPT	3/8" NPT	1800	6.4	safety sta
HS 338	<sup>3</sup> /8" NPT	3/8" NPT	2400	6.4	<ul> <li>Hoses are</li> </ul>
HS 3310	<sup>3</sup> /8" NPT	<sup>3</sup> / <sub>8"</sub> NPT	3000	6.4	steel brai
HS 3312	³%" NPT	<sup>3</sup> / <sub>8</sub> " NPT	3600	6.4	Flexible h
HS 3315	<sup>3</sup> / <sub>8</sub> " NPT	<sup>3</sup> / <sub>8</sub> " NPT	4500	6.4	Available
HS 3320	<sup>3</sup> /8" NPT	<sup>3</sup> / <sub>8</sub> " NPT	6000	6.4	Available
HS 3330	<sup>3</sup> / <sub>8</sub> " NPT	<sup>3</sup> /8" NPT	9000	6.4	
HS 3350	<sup>3</sup> ⁄8" NPT	<sup>3</sup> /8" NPT	15000	6.4	
Rubber High-flow					
HFHS 332-BG	<sup>3</sup> /8" NPT	<sup>3</sup> /8" NPT	600	9.4 High-flow	
HFHS 333-BG	<sup>3</sup> /8" NPT	<sup>3</sup> /8" NPT	900	9.4 High-flow	
HFHS 335-BG	<sup>3</sup> /8" NPT	3/8" NPT	1500	9.4 High-flow	1
HFHS 336-BG	<sup>3</sup> / <sub>8"</sub> NPT	3/8" NPT	1800	9.4 High-flow	All I
HFHS 338-BG	<sup>3</sup> / <sub>8</sub> " NPT	<sup>3</sup> / <sub>8</sub> " NPT	2400	9.4 High-flow	*
HFHS 3310-BG	<sup>3</sup> / <sub>8"</sub> NPT	<sup>3</sup> / <sub>8"</sub> NPT	3000	9.4 High-flow	
HFHS 3312-BG	3/8" NPT	<sup>3</sup> /8" NPT	3600	9.4 High-flow	// PHS

ПО 331Z	78" INF I	78" INF I	3000	0.4
HS 3315	3/8" NPT	3/8" NPT	4500	6.4
HS 3320	<sup>3</sup> / <sub>8</sub> " NPT	<sup>3</sup> / <sub>8</sub> " NPT	6000	6.4
HS 3330	3/8" NPT	3/8" NPT	9000	6.4
HS 3350	<sup>3</sup> ⁄8" NPT	<sup>3</sup> /8" NPT	15000	6.4
Rubber High-flow				
HFHS 332-BG	<sup>3</sup> /8" NPT	<sup>3</sup> /8" NPT	600	9.4 High-flow
HFHS 333-BG	³⁄8" NPT	<sup>3</sup> ⁄8" NPT	900	9.4 High-flow
HFHS 335-BG	<sup>3</sup> /8" NPT	<sup>3</sup> / <sub>8"</sub> NPT	1500	9.4 High-flow
HFHS 336-BG	³⁄8" NPT	<sup>3</sup> / <sub>8"</sub> NPT	1800	9.4 High-flow
HFHS 338-BG	³⁄8" NPT	3/8" NPT	2400	9.4 High-flow
HFHS 3310-BG	<sup>3</sup> / <sub>8"</sub> NPT	³⁄8" NPT	3000	9.4 High-flow
HFHS 3312-BG	<sup>3</sup> ⁄8" NPT	<sup>3</sup> /8" NPT	3600	9.4 High-flow
HFHS 3315-BG	<sup>3</sup> / <sub>8"</sub> NPT	<sup>3</sup> / <sub>8"</sub> NPT	4500	9.4 High-flow
HFHS 3320-BG	<sup>3</sup> /8" NPT	3/8" NPT	6000	9.4 High-flow
Polyurethane				
PHS 332	3 <sub>8"</sub> NPT	3/8" NPT	600	6.4
PHS 333	3/8" NPT	<sup>3</sup> /8" NPT	1000	6.4
PHS 335	<sup>3</sup> /8" NPT	3/8" NPT	1500	6.4
PHS 336	<sup>3</sup> /8" NPT	3 <sub>8"</sub> NPT	1800	6.4
PHS 338	3/8" NPT	3/8" NPT	2400	6.4
PHS 3310	<sup>3</sup> /8" NPT	3 <sub>/8"</sub> NPT	3000	6.4
PHS 3312	<sup>3</sup> /8" NPT	3/8" NPT	3600	6.4
PHS 3315	3/8" NPT	<sup>3</sup> ⁄8" NPT	4500	6.4
PHS 3320	3/8" NPT	<sup>3</sup> /8" NPT	6000	6.4
PHS 3330	<sup>3</sup> /8" NPT	<sup>3</sup> /8" NPT	9000	6.4
PHS 3350	<sup>3</sup> /8" NPT	<sup>3</sup> /8" NPT	15000	6.4
Polyurethane High	n-flow			
HPHS 332	<sup>3</sup> /8" NPT	<sup>3</sup> /8" NPT	600	9.7 High-flow
HPHS 333	<sup>3</sup> / <sub>8</sub> " NPT	<sup>3</sup> / <sub>8</sub> " NPT	1000	9.7 High-flow
HPHS 335	<sup>3</sup> ⁄8" NPT	<sup>3</sup> /8" NPT	1500	9.7 High-flow
HPHS 336	<sup>3</sup> /8" NPT	<sup>3</sup> /8" NPT	1800	9.7 High-flow
HPHS 338	<sup>3</sup> ⁄8" NPT	<sup>3</sup> /8" NPT	2400	9.7 High-flow
HPHS 3310	<sup>3</sup> /8" NPT	<sup>3</sup> /8" NPT	3000	9.7 High-flow
HPHS 3312	<sup>3</sup> /8" NPT	<sup>3</sup> ⁄8" NPT	3600	9.7 High-flow
HPHS 3315	<sup>3</sup> / NPT	<sup>3</sup> / <sub>8</sub> " NPT	4500	9.7 High-flow
HPHS 3320	<sup>3</sup> /8" NPT	<sup>3</sup> /8" NPT	6000	9.7 High-flow
	34	34	l	

9000

<sup>3</sup>/<sub>8</sub>" NPT







**CP 331B** 

Couplers	End one	
CP 330B	<sup>3</sup> /8" NPT	Standard coupler set
CP 331B	<sup>3</sup> ⁄8" NPT	Standard coupler female
CP 332B	<sup>3</sup> ⁄8" NPT	Standard coupler male
CP 430	<sup>3</sup> ⁄8" NPT	No-spill coupler set
CP 431	<sup>3</sup> /8" NPT	No-spill coupler female
CP 432	3/8" NPT	No-spill coupler male



- uty hoses rated at 700 bar meet worldwide andards
- e black rubber coated with two layers of ided reinforcement
- noses with spring guards at both ends.
- to special lengths upon request.



#### **MANOMETER**

Туре	Description	Dimensions mm
M0031B		Liquid-filled, dampens needle vibration. Calibrated to read in bar, psi.  External diameter gauge – 2½";  Accuracy meets  DIN standard, ±1.6% of full scale.
M0040		All functions similar to M0031B ex- cept the dial 100 mm

9.7 High-flow





# ACCESSORIES Max. working pressure, 700 bar

## **Accessories**

Туре	Description	Dimensions mm
JP64	Manifold valve	SE-SETURA SEA SEA SEA SEA SEA SEA SEA SEA SEA SE
JP65	Manifold valve	
JP65	Manifold valve	S I I I I I I I I I I I I I I I I I I I
VB66	Control valve	22 2 2 2 2 2 2 2 2 2 2 2 2 2 2 2 2 2 2
VB101	Control valve	\$3.5 22 23 38 38.1 38.1 38.1 38.1 38.1 38.1 38.1
VC331	Control valve	
VB201	Manifold valve	
VB401	Manifold valve	
E0567	T-adapter for gauge	
E1336	T-adapter for gauge	
E1343	T-adapter for gauge	
E1745	T-adapter for gauge	

Туре	Description		Dimensions mm
ADG323	T-adapter for gauge high-flow		357-A97 28.5 (14'-A97') 357-A97')
ADL101	Corner		18°-NPT
ADL202	Corner		16°-HPT 8
ADL303	Corner		21.5 ST.APT
ADC303	Corner		23.5 30°-N°
ADE303	Corner		27.5 347-1497
ADT101	T-piece		167-N27
ADT202	T-piece		MANNET
ADT303	T-piece		367-NPT
ADG303	T-piece	-	
ADF102	Adapter	9	35 1/4*-NPT





# ACCESSORIES Max. working pressure, 700 bar

## **Accessories**

Туре	Description		Dimensions mm
ADF203	Adapter	9	35 365-NPT.
ADF302	Adapter	9	35 1/4"-NPT
ADF303	Adapter	9	36 NPT 38 NF-NPT
ADF304	Adapter		50 HOT.
ADI202	Connector		165-NPT 35 165-NPT
ADI203	Connector		35 38T-NPT
ADI303	Connector		367-4471
ADO2031	Reducing connector		141-98P 36 36T-NPT
ADO203	Reducing connector	0	36 114'-NPT
ADO101	Hexagon nipple		18°-NPT 34 18°-NPT
ADO202	Hexagon nipple	0	14°-NPT 35 14°-NPT

Туре	Description		Dimensions mm
ADO204	Hexagon nipple		14'-88P
ADO205	Hexagon nipple	•	1/4"-NPT 34 1/4"-88P
ADO303	Hexagon nipple		36°-NET 35 36°-NET
BG9623	Pressure reg- ulator	1	
BG9705	High-flow swivel con- nector	-	





# ACCESSORIES Max. working pressure, 700 bar

## 3-way directional control valve

Туре	Description	Dimensions mm
BP2	700 bar; 17 l/min manual, 2-position, advance/retract for single-acting cylinders	120 BP2 40 40 8 127 145

## 4-way directional control valve

Туре	Description		Dimensions mm
BP421	For use with double- acting cylinder or two single-acting cylinders	<b>5</b>	38-NPT(20) 38-NPT(20) 38-NPT(20) 38-NPT(20) 38-NPT(20) 38-NPT(20) 38-NPT(20)
BP422	700 bar; 17 l/min manual, advance/hold/ retract		367-NPT 35 387-NPT 55 53.5
BP423 *BP425	manual, advance/hold/ retract; Lock for load holding		381, 38.1 38.1, 38.1 38.1, 38.1 38.1, 38.1 70 101.8 120°





# **BETEX HYDRAULIC OIL**

## Premium hydraulic oil - GRADE NO. LPS 78

- High quality hydraulic oil with low pour point
  Contains anti-wear, anti-rust, anti-oxidant and anti-foaming additives with high viscosity index
  For pumps and cylinders, 700 bar
- Available in 4 different cans containing 1, 2, 4 or 5 liters



	Art. no.	Description	Liter
	789106	Hydraulic Oil LPS 78	1.0
Γ	789107	Hydraulic Oil LPS 78	2.0
Γ	789108	Hydraulic Oil LPS 78	4.0
	789109	Hydraulic Oil LPS 78	5.0

Grade no.	LPS 78
Gravity, API, 15.6°C	29.5
Viscosity, Kin, cSt @ 40°C	70.0
@ 100°C	11.30
Viscosity Index	155
Pour Point, °C	-39
Flash Point, COC, °C	244
Color, D1500	L2.0
TAN, mgKOH/g	0.60
Carbon Residue, Rams.,%	0.17
Emulsion, 54°C, 40-37-3, min	15
	LA68068





## **JACKS**

## BETEX CJ series, with integrated pump + cylinders, with low build-in height



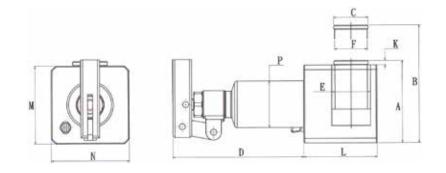
## Spring-loaded

Available in 10 or 20 ton

Stroke : 41 mm Max. operating pressure : 700 bar

## **Model: CJ series**

- Hard chromed piston.
- Ram inside roll-polished.
- Perfect for jobs with limited space, like positioning machines, mounting tools or load tests.



#### **CJ** series

Туре	Art. no.	Cap. ton	Stroke mm	Oil cap cm³	A Hei Min.	B ght Max.	C ø mm	D mm	E ø mm	F Ø mm	H mm mm	K mm	L mm	M mm	N mm	P ø mm		Weight Kg
CJ 100	7270100	10	41	155	95	136	40	152.5	45	37.95	407.5	4.9	85	90	90	53.8	-	5.5
CJ 200	7270200	20	41	250	95	136	40	152.5	65	50.8	407.5	4.9	110	90	110	69.5	-	8

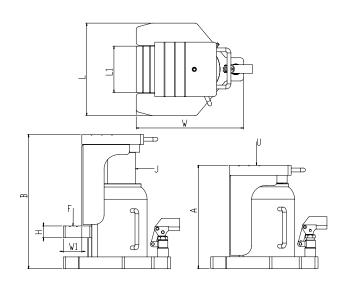


## **TOE JACKS**



- Heat-treated and chrome-plated hydraulic rod provides longer seal life and optimum performance.
- Internal safety valve prevents toe jack being used beyond its rated capacity.
  Leakages are prevented by welding the housing onto the forged base.
  Low toe heights for tight spaces.
  Swivel sockets for easy operation.

- Toe jacks can be operated quickly by hand.
- Removable handle makes unit easier to operate.



## Toe jacks

Туре	Art. no.	Top cap. U (tons)	Top-lift cap. F (tons)	Stroke mm	Min. height A mm	Max. height B mm	Piston rod diam. J mm	Base dimensions LxW mm	Height H mm	Top-lift L1xW1 mm	Weight kg
TOE-025	731025	2.5	1.2	100	194	294	19	140x190	19	65x50	6.5
TOE-040	731040	4	2	110	204	314	25	150x200	19	65x50	8
TOE-060	731060	6	3	110	212	322	36	160x217	19	65x50	10
TOE-100	731100	10	5	130	258	388	40	189x242	22	75x55	11.9
TOE-160	731160	16	8	131	275	406	52	211x256	25	90x55	23
TOE-200	731200	20	10	140	303	443	56	228x274	25	100x60	31
TOE-300	731300	30	15	147	322	469	70	259x305	32	110x60	47.3
TOE-500	731500	50	25	148	333	481	90	299x347	38	150x60	77.5





## PORTABLE POWER KITS

**BETEX PPK series, Portable Power Kits** 



#### Set PPK 4

incl. 4 tons cylinder, 100 mm stroke in handy carrying case

#### Set PPK 10

incl. 10 tons cylinder, 150 mm stroke in handy carrying case on wheels

**TIP!** Use in combination with Betex shims, page 140-142

- 'Snap-on' design for quick and easy assembly and disassembly.
- Extra thick extension rods designed for strength prevent bending.
- Single acting pump, 700 bar with safety valve to prevent overloading.
- Flexible hydraulic hose, 1,8 mtr with spring guards at both ends.
- Versatile through many different accessories!
- All parts are made of forged steel.

Type: PPK 4 Art.no.: 7560804	•		Description 10 t
PA351	heavy duty hydraulic hand pump	PA603	heavy duty hydraulic hand pump
HS236	HD slang, 1.8 mtr	HS236	HD slang, 1.8 mtr
PA404	4-tons cylinder with 101,6 mm stroke	PA106A	10-tons cylinder with 152,4 mm stroke
SR05A	spreader 0,5 ton	SR05A	spreader 0,5 ton
B0523	extension rod 406.4 mm	B0519	extension rod 482.6 mm
B0524	extension rod 304.8 mm	B0520	extension rod 355.6 mm
B0525	extension rod 203.2 mm	B0521	extension rod 254 mm
B0526	extension rod 101.6 mm	B0522	extension rod 127 mm
B0467	male connector	B0406	male connector
F0180	flat base	F0174	flat base
F0181	90 degree V base	F0175	90 degree V base
F0182	spreader	F0176	spreader
F0183	plunjer toe	F0177	plunjer toe
F0184	ram toe	F0178	ram toe
B0540	rubber flexible head	B0541	rubber flexible head
F0179	serrated saddle	F0173	serrated saddle
G0026	transport case	G0021	transport case on wheels





## **HYDRAULIC SPREADERS / LIFTING WEDGES**

## BETEX 15 TL / 15 TLS / 25 TLS HYDRAULIC SPREADERS / LIFTING WEDGES



These patented Special Tools are easy to use and designed to spread or lift loads such as motors, gearboxes and flanges with ease and superior accuracy.

- Loads are lifted perpendicularly.
- Ideal for numerous industrial maintenance repair jobs
- Accurate height adjustments (shaft alignment) can easily be executed by one person
- Easy, light and very practical to use
- Suitable for spaces of 5 to 43 mm.
- Due to the reduced thickness of the jaws, made of high quality hardened steel, these wedges can be used for jobs where working space is extremely limited
- Including safety block to secure the load and remove the lifting wedge/spreader







#### **Sets**

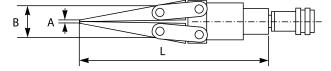
Various combination sets are available in a carrying case. All sets are pre-mounted, you can get started right away!

- Hydraulic spreaders or lifting wedge
- Lightweight, 2-stage hand pump
- Hose, 1.5 mtr
- Stepped safety block
- Manometer, T-adapter
- Male (hose) half coupler, complete quick coupler
- Steel storage case

#### **Duo-sets**

For more working accuracy, we supply duo-sets with two flange spreaders and a pump with manifold for separate oil flow.

- The lifting and spreading capacity is doubled
- The lifting force is divided evenly and more accurately, thus preventing loads to be pressed askew or lopsided burdening
- Safe: Perfect straight lifting movement prevents the load from tilting



TIP! Use in combination with Betex shims, page 140 -142

Туре	Art. no.	Function	Max. cap ton	Pump type	Max. pressure bar	A mm	B mm	L mm	Weight Kg
15 TL	789170	spreading	15	single-acting	700	5	40	235	4
15 TL SET	789180	spreading	15	single-acting	700	5	40	235	16
15 TL duo-set	789181	spreading	2 x 15	single-acting	700	5	40	235	28
15 TLS	789150	lifting & spreading	15	single-acting	700	5	40	235	4
15 TLS set	789160	lifting & spreading	15	single-acting	700	5	40	235	16
15 TLS duo-set	789162	lifting & spreading	2 x 15	single-acting	700	5	40	235	28
25 TLS	789250	lifting & spreading	25	single-acting	700	8	43	342	8
25 TLS set	789260	lifting & spreading	25	single-acting	700	8	43	342	20
25 TLS duo-set	789261	lifting & spreading	2 x 25	single-acting	700	8	43	342	36





**HLW 18T** 

## **HYDRAULIC LIFTING WEDGE**

**BETEX HLW 18T HYDRAULIC VERTICAL LIFTING WEDGE - 18 TON** 

Specially designed to raise or lower heavy loads in one fluent, straight, vertical movement. The HLW series guarantees a safe and solid grip. For use on flanges with a minimum opening of 9.5 mm.

- Lifting heavy loads, placing and moving machines, and machine alignment.
- Maintenance, mounting and dismounting activities.
- Steady lift movement, fluent, straight, vertical lifting.
- Robust and exact, solid fixed grip at every stage by using the stepped blocks.
- Safe, saves time and costs, ergonomic design.
- Single-acting piston, spring return.
- Applicable at minimum openings of 9.5 mm.
- Lifting capacity: per step 19 mm lifting height.
- Maximum lift when using a multi-stage block of 67.5 mm.
- Lifting power: max. 36 tons (using 2 pcs. HLW 18T(I) or duo-set).
- With safety block to secure the load and remove the lifting wedge







#### Sets

Various combination sets available in carrying case. All sets are premounted, you can get started right away!

- Hydraulic lifting wedge
- 2-stage hand pump
- Hose 2.1 mtr
- Stepped safety block + multi-stage block
- Manometer, T-adapter
- Male (hose) half coupler, complete quick coupler
- PE case

#### **Duo-sets**

For more working accuracy, we supply duo-sets with two lifting wedges and a pump with manifold for separate oil flow:

- The lifting capacity is doubled
- The lifting force is divided evenly and more accurately, thus preventing loads to be pressed askew or lopsided burdening
- Safe: Perfect straight lifting movement prevents the load from tilting

## **HLW 18TI hydraulic lifting wedge with integrated pump**

Type HLW 18TI has a built-in hydraulic system for which a separate hose, coupler and hand pump are not necessary. The spreader is supplied in a case. Not available as duo-set.

#### Lifting height:

9.5 mm – 29.5 mm by using the first step 9.5 mm – 51 mm using 4 steps (without multi-stage blocks) 39.5 – 67.5 mm (using multi-stage blocks)

#### **BETEX HLW 18T**

Туре	Art. no.	max. cap.: ton	Spread mm	Pump type	Max. pressure bar	Weight Kg
HLW 18T	789501	18	9.5 – 67.5*	single-acting	700	10.8
HLW 18T set (complete in case)	789502	18	9.5 – 67.5*	single-acting	700	24.6
HLW 18T duo-set (complete in case)	789503	2 x 18	9.5 – 67.5*	single-acting	700	37
HLW 18TI with integrated pump (complete in case)	789504	18	9.5 – 67.5*	single-acting	700	16

<sup>\*</sup> using multi-stage block





## **MECHANICAL FLANGE SPREADER**

## **BETEX MFS 7T MECHANICAL FLANGE SPREADER**



For use on small flanges with a minimum opening of 2.0 mm. This flange spreader generates a spreading force of 7 ton.

- Innovative design with reversible claws gives a greater range of applications.
- Ergonomic design, lightweight but robust.
- Minimum access gap of 2.0 mm.





Innovative design with reversible claws

## Advantages

Locks onto the flanged joint

- · Safe to use
- Easy to operate
- · Saves time and costs
- Portable
- In compact PE-case

## Capacity

- Use as single piece: 7 ton
- Use in pair (2 pieces): 14 ton (recommended, larger spreading force)
- Flange opening: min. 2.00 mm
- Weight incl. case: 7 kg





## **BETEX MFS 7T**

Туре	Art. no.	Spreading force ton	Bolt size	Standard wedge mm	Claw width mm	Weight incl. case Kg:
MFS 7T	789400	7	M16 / M20	2 - 27	91 - 152	7





## HYDRAULICAL FLANGE SPREADERS

## **BETEX PFS 10T HYDRAULIC FLANGE SPREADERS**



- For safe and easy flange spreading.
- No more use of hammer and chisel, so less strenuous, time saving and most of all safe working.
- Use flange spreaders in sets for an even higher spreading force.
- Adjustable claw widths from 104 mm to 216 mm for a large number of applications.
- Special wedge for lager spread.
- Usable up to a max. flange width of 2 x 92 mm. The flange bolt has a min. diameter of 31.75 mm.
- Including safety block to remove the spreader and carry the load.





#### Sets

Various combination sets available in carrying case.

All sets are pre-mounted, you can get started right away!

- Hydraulic flange spreader
- 2-stage hand pump
- Hose 1.5 mtr
- Safety block
- Manometer, T-adapter
- · Male (hose) half coupler, complete quick coupler
- Steel storage case

### **Duo-sets**

For more working accuracy, we supply duo-sets with two flange spreaders and a pump with manifold for separate oil flow:

- · The spreading capacity is doubled
- Parallel spreading: the spreading force is divided evenly and more accurately

# PFS 10TI hydraulic flange spreader with integrated pump

Type PFS 10TI has a built-in hydraulic system for which a separate hose, coupler and hand pump are not necessary. The spreader is supplied in a case. Not available as duo-set.

#### **BETEX PFS 10T**

Туре	Art. no.	Spreading force ton	Bolt size	Standard wedge	Claw width mm	Pump type	Weight Kg
PFS 10T	789410	10	M33	3.3 - 28.7	104 - 216	single-acting	15
PFS 10T Set (case included)	789411	10	M33	3.3 - 28.7	104 - 216	single-acting	25.2
PFS 10T Duo-set (case included)	789412	2 x 10	M33	3.3 - 28.7	104 - 216	single-acting	46.6
PFS 10TI Integrated pump (case included)	789413	10	M33	3.3 - 28.7	104 - 216	single-acting	17.5





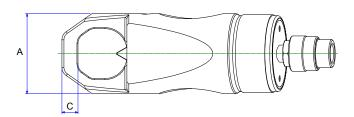


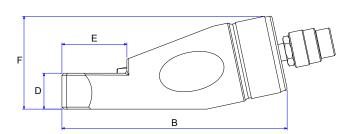
## **NUT SPLITTERS**

## **BETEX HNS SERIES**



- Compact design used in confined space with enough force to split rusted nuts.
- All models feature a rugged one-piece cutting frame coupled to a heavy-duty hydraulic cylinder.
- Specially designed "tool steel" cutter blade cuts the nut to the precise point where it cracks.
- Unique angled head design to keep full contact with the nut being penetrated.
- Unique angled cutter blade with radius to have greater resistance to cutting and breaking nuts.
- 5 popular models applicable to cover the largest range of nut sizes.





**TIP!** Use in combination with hand pumps, page 93 -95

Туре	Art. no.	Bolt size	Bolt range mm	Cap. ton	Oil cap cm³	A mm	B mm	C mm	D mm	E mm	F mm	Weight Kg
HNS 1924	781924	19 -24	M12-M16	10	20	60	167.2	10	25	40	68	2.1
HNS 2432	782432	24 -32	M16-M22	15	60	70	178	13	30	52	76	3.1
HNS 3241	783241	32 -41	M22-M27	20	80	80	226	15	36	65	93	4.2
HNS 4150	784150	41 -50	M27-M33	35	155	95	244	21	45	76	106	8.0
HNS 5060	785060	50 -60	M33-M39	50	240	106	269	24	55	92	125	11.5





## BETEX WSP, PROFESSIONAL WORKSHOP PRESSES WITH HAND, AIR OR ELECTRIC PUMP

- Robust steel frame ensures maximum stability and prevents bending.
- Multiple working positions for press bed.
- Steel crossbars prevent the frame from bending when loaded.
- Available in 2 models: 10 and 25 tons.

- Includes gauge for precise control of the press force.
- Single-acting and spring-return ram with 10" stroke is horizontally moveable on head channel.
- · Also available with hand, electric- or air-hydraulic pump.



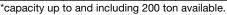
#### **BETEX WSP 10 ton**

Ideal for mounting and dismantling jobs,like repairing motors, transmissions, removal and installation of gears, bearings and other parts.

#### **BETEX WSP 25 ton**

Ideal for heavy duty pressing jobs, in garages, industrial work shops, for mounting and dismantling of couplings, hearings and other parts.

Туре	Art. no.	Cap.*	Stroke mm	Type pump	Pressure rating bar	Type cylinder	Weight kg
WSP10	7511301	10	250	manual	700	single-acting	87
WSPA10	7511302	10	250	air	700	single-acting	88
WSP10HD	7511401	10	250	manual	700	single-acting	87
WSPA10HD	7511402	10	250	air	700	single-acting	88
WSPE10HD	7511403	10	250	electric	700	single-acting	90
WSP25	7512201	25	250	manual	700	single-acting	145
WSPA25	7512202	25	250	air	700	single-acting	146
WSPE25	7512203	25	250	electric	700	single-acting	148





С

D

WSP shop presses are including adapters and accessories to support work.

1900	740	610	225 -1065	120	540	50 -490	100 125
	1900 1880						





## BETEX WSPM WORKSHOP PRESSES, WITH HAND OR FOOT PUMP, 15, 30, AND 50 TON

These robust hydraulic workshop presses are suited for professional assembly work, or for professional testing of a wide range of components. They are used for pressing, straightening, bending, punching, assembly, disassembly, etc.

The piston is easy to operate using the hand pump. While operating the press, operation can be switched from hand pump to foot pump.

Models	
WSPM15	15 ton, fixed cylinder
WSPM30	30 tons, movable cylinder
WSPM50	50 tons, movable cylinder

- High quality! The robust steel frame is welded for maximum stability and a long life span.
- The worktable offers easy height adjustability.
- Extremely suitable for high-precision work.
- The 50-ton version of the press is equipped with a hoist.
- Chrome-plated piston with automatic return.
- Single-acting and spring-return cylinder can be moved horizontally on the upper frame.
- Includes gauge for exact press force readings.
- Includes a set of V adapters.



Betex WSPM50





## BETEX WSPM WORKSHOP PRESSES, WITH HAND OR FOOT PUMP, 15, 30, AND 50 TON





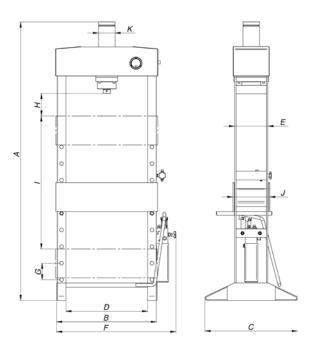




- 1 Hand and foot pedal for double
- operation

  2 Height-adjustable work surface with hoist
- 3 Integrated press force gauge4 Set of V adapters

Dimensions (mm)	WSPM15	WSPM30	WSPM50
Α	1880	2010	2025
В	680	685	910
С	600	643	764
D	560	565	750
E	190	230	300
F	828	836	1085
G	100	115	115
Н	118	162	140
I	900	920	920
J	214	255	336
K	82	115	140



Туре		WSPM15 S160 W560	WSPM30 S160 W565	WSPM50 S160 W750
Art. no.		7513001	7513002	7513003
Capacity	ton	15	30	50
Maximum pressure	bar	382.2	374.6	399.5
Cylinder stroke	mm	160	160	160
Oil tank capacity	ltr	1.65	1.65	2.5
Fixed cylinder		yes	no	no
Movable cylinder		no	yes	yes
Work surface width	mm	560	565	750
Weight	kg	117	165	340
Cylinder inner diameter	mm	82	115	140
Piston rod diameter	mm	40	40	50
Piston bottom diameter	mm	50	50	60





## BETEX WSPE WORKSHOP PRESSES, ELECTRIC, 30 - 300 TON

These electric hydraulic workshop presses are suited for general assembly work, straightening, and for testing a wide range of components.

Unique! You have a choice of two different piston speeds: as soon as the rapidly lowering piston detects counter pressure, it will automatically switch back to a lower speed.

- High quality! The robust steel frame is welded for maximum stability and a long life span.
- Extremely well suited for high-precision work, manual or electric operation.
- Work surface height is easy to adjust.
- Cylinder can be moved horizontally on the upper frame
- Two piston speeds, chrome-plated piston with removable piston head.
- Includes gauge for exact press force readings.
- Joystick for high-precision piston operation.
- Double-acting hand pump (except for 300-ton version) for high-precision piston operation.
- 220V CEE connector to connect a lamp or drill, if required.

#### **Optional:**

- Foot pedal (30-300 t)
- · Set of V blocks

Betex WSPE60





Dimensions mm	V block 30-60 t	V block 100 t	V block 160 t	V block 200 t
Length	350	440	505	560
Width	60	80	100	60
Height	120	140	170	120
Weight (kg)	15	25	35	50

Models	
WSPE30	30 tons, fixed cylinder, electric and manual operation, 2 speeds
WSPE60	60 tons, moveable cylinder, electric and manual operation, 2 speeds
WSPE100	100 tons, moveable cylinder, electric and manual operation, 2 speeds
WSPE100 D=1500 mm	100 tons, moveable cylinder, electric and manual operation, 2 speeds and extra-wide work surface
WSPE160	160 tons, moveable cylinder, electric and manual operation, 2 speeds
WSPE160 D=1500 mm	160 tons, moveable cylinder, electric and manual operation, 2 speeds and extra wide work surface
WSPE200	200 tons, moveable cylinder, electric and manual operation, 2 speeds
WSPE300 D=1750mm	300 tons, moveable cylinder, electric operation, 2 speeds





## BETEX WSPE WORKSHOP PRESSES, ELECTRIC, 30 - 300 TON



#### **OPERATION:**

## Press force regulation:

Regulate the press force using this knob.



### Work surface adjustment:

Adjust the work surface height by placing the horseshoe (and the chain) around the piston. The chain is attached to the work table. Use the joystick to raise or lower the work surface, using the pins to lock the work surface in place.



#### Cylinder position:

Positioning the cylinder is extremely fast (takes under 10 seconds). Move the cylinders to the left or the right by turning the levers and gripping the handle with your hand. Tighten the levers as soon as the cylinder is positioned the way you want it.



#### Speed:

Unique: WSPE presses offer two operating speeds! At speed 1, the piston will move at  $\pm$  2.3 mm/sec. At speed 2, the piston will move at  $\pm$  9.5 mm/sec.

As soon as the fast-lowering piston detects counter pressure, it will automatically switch back to the lower speed of 2.3 mm/sec. Exact speeds depend on the type of WSPE press.



#### Joystick:

Use the joystick to operate the WSPE presses, moving them up or down.

#### Hand pump:

The hand pump lets you perform high-precision work (in combination with the joystick). Note: the 300-ton press comes with a foot pedal or remote control.





## BETEX WSPE WORKSHOP PRESSES, ELECTRIC, 30 - 300 TON

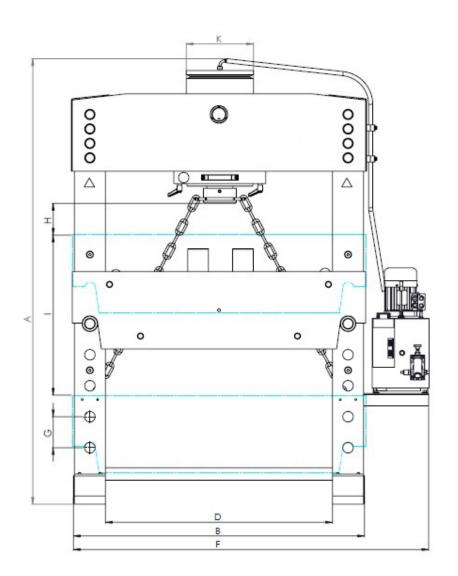


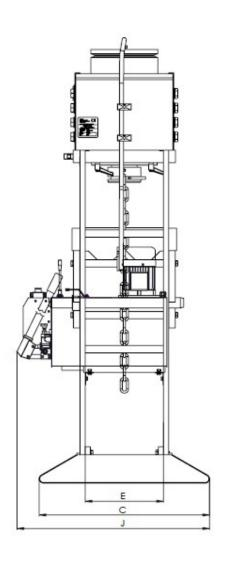
Туре		WSPE30 S380 W750	WSPE60 S380 W750	WSPE100 S380 W1100	D=1500 WSPE100 S380 W1500	WSPE160 S400 W1100	D=1500 WSPE160 S400 W1500	WSPE200 S400 W1300	D=1750 WSPE300 S480 W1750
Art. nr. 400 Volt		7513004	7513005	7513006	7513007	7513008	7513009	7513010	7513011
Art. nr. 220 Volt	USA	7513016	7513017	7513018	7513019	7513020	7513021	7513022	7513023
Capacity	ton	30	60	100	100	160	160	200	300
Maximum pressure	Bar	221	259	258	258	255	255	243	260
Cylinder stroke	mm	380	380	380	380	400	400	400	480
Oil delivery	ltr/min	2.82/11.84	2.82/11.84	5.64/17.2	5.64/17.2	7.1/27.6	7.1/27.6	7.1/27.6	12/33
Oil (tank and system) capacity	ltr	37	41	46	46	57	57	64	100
Working speed	mm/sec	3.57	2.07	2.47	2.47	2.40	2.40	1.84	1.80
Approaching speed	mm/sec	9.80	8.69	7.54	7.54	7.48	7.48	5.73	4.9
Return speed	mm/sec	18.11	10.79	9.06	9.06	9.35	9.35	7.08	6.2
Motor	kW	1.5	1.5	2.2	2.2	3	3	3	5.5
Voltage	V/Ph	400/3 220/3	400/3 220/3	400/3 220/3	400/3 220/3	400/3 220/3	400/3 220/3	400/3 220/3	400/3 220/3
Frequency	Hz	50/60	50/60	50/60	50/60	50/60	50/60	50/60	50/60
Nominal torque	rpm	3000	3000	3000	3000	3000	3000	3000	2800
Level of protection	IP	54	54	54	54	54	54	54	54
Safety class	I	I	I	I	I	1	I	I	I
Fixed cylinder		yes	no	no	no	no	no	no	no
Movable cylinder		no	yes	yes	yes	yes	yes	yes	yes
Speeds		2	2	2	2	2	2	2	2
Work surface width	mm	750	750	1100	1500	1100	1500	1300	1750
Weight	kg	385	540	970	1145	1195	1430	1690	3150
Cylinder inner diameter	mm	130	170	220	220	280	280	320	380
Piston rod diameter	mm	55	75	90	90	125	125	140	180
Piston bottom diameter	mm	80	100	120	120	160	160	175	215





## BETEX WSPE WORKSHOP PRESSES, ELECTRIC, 30 - 300 TON





Туре		WSPE30 S380 W750	WSPE60 S380 W750	WSPE100 S380 W1100	WSPE100 S380 W1500	WSPE160 S400 W1100	WSPE160 S400 W1500	WSPE200 S400 W1300	WSPE300 S480 W1750
Α	mm	2120	2120	2140	2080	2200	2270	2270	2250
В	mm	1000	1000	1350	1750	1410	1810	1610	2120
С	mm	695	695	755	755	825	825	865	985
D	mm	750	750	1100	1500	1100	1500	1300	1750
Е	mm	260	260	300	300	380	380	410	500
F	mm	1315	1315	1665	2065	1725	2125	1925	2550
G	mm	150	150	150	150	150	150	150	177
Н	mm	200	197	180	130	180	180	180	180
- 1	mm	750	750	750	750	750	750	750	531
J	mm	805	805	865	865	935	935	975	1085
К	mm	160	200	250	250	325	325	368	420





## **BETEX PFPE PORTAL PRESSES, 80 - 300 TON**

These robust hydraulic portal presses are made of high-grade steel and extremely suitable for the shaping, straightening, or bending of large sheets and heavy materials.

The frame can be moved lengthwise and the cylinder can be moved sideways, enabling access to the material from all sides.

All portal presses are equipped with a double-acting cylinder with a chrome-plated piston and anti-wear guideways to protect the cylinder. This press bushing has been designed especially so that different attachments can be fitted to it. The piston stroke is easy to set using the dedicated switches.

The two-speed electric hydraulic pump automatically switches to the lower speed when it detects counter pressure. The hydraulic pump is also equipped with a pressure controller and a gauge.

Made of ST-52 3 steel.

#### PFPE80:

- Frame and cylinder can be adjusted manually.
- Operate the piston using a lever on the electric panel (this panel also includes an emergency stop with interlock).

## Options:

- · Flat lower table.
- Custom dimensions, versions, and tonnages available on request



Туре		PFPE80 S500 W1050	PFPE150 S450 W1565	PFPE220 S450 W2060	PFPE300 S450 W2560
Art. no.		7513012	7513013	7513014	751305
Press force	ton	80	150	220	300
Motor power	kW	4	4	5,5	7,5
Working speed	mm/sec	3,8	2	2,2	2
Approaching speed	mm/sec	10	9,9	9	9,9
Return speed	mm/sec	17	15,4	16,2	14,7
Maximum pressure	bar	315	315	315	315
Cylinder stroke	mm	500	450	450	450
Work surface dimensions [l x w]	mm	1730 x 1015	3000 x 1550	3500 x 2045	4000 x 2545




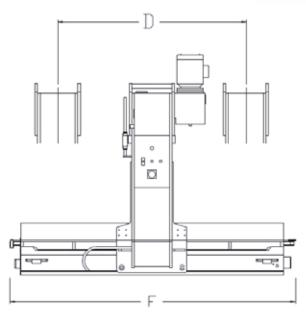


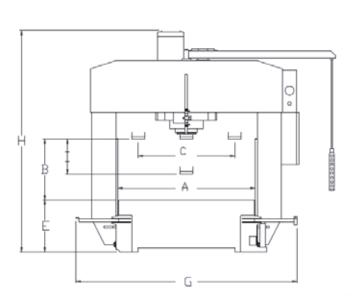
## **BETEX PFPE PORTAL PRESSES, 80 - 300 TON**

## PFPE150, PFPE220, and PFPE300:

- Frame and cylinder (double-acting) can be moved using an electric motor. The frame is moved lengthwise by a motor equipped with a frequency controller for highly precise positioning.
- Operate the piston using a "hanging" remote control. The remote control also lets you move the frame and the cylinder. It is also equipped with an emergency stop with interlock. The control panel (on the right side of the machine) includes a switch for the required work type (manual or semiautomatic) and a switch for the required work speed (with 1 or 2 different speeds).







Туре		PFPE80	PFPE150	PFPE220	PFPE300
Table size (l x w)	mm	1730 x 1015	3000 x 1550	3500 x 2045	4000 x 2545
А	mm	1050	1565	2060	2560
В	mm	600	700	700	700
С	mm	730	1100	1550	2000
D	mm	1100	2150	2500	3000
Е	mm	800	600	700	750
F	mm	1730	3260	3860	4360
G	mm	1726	2520	3430	3930
Н	mm	2350	2640	3000	3100
Weight	kg	1240	6500	13000	16000





## **SPECIALS - RAIL WORKSHOP TOOLS**

## UNIVERSAL HYDRAULIC WHEELSET PRESS BETEX HWS 150 T

Wheel press for pressing on and off wheelsets and other components of wheelsets (bearings, brake discs, gears, etc.)

- Pressing force of 150 tons
- Stroke: 460 mm
- With press cylinders on opposite sides
- With 2 adapter jaws for dismounting when little space is available
- Positioning of the wheelset by means of overhead crane
- Manual centering of the wheelset
- Flexible supports for the positioning the wheel set
- Automatic recording of the course of the force, stroke and speed for each mounting/dismounting job
- · With remote control
- Other tonnage, design and functionality on request















## **SPECIALS - RAILWAY WORKSHOP TOOLS**

## **HYDRAULIC WHEEL RIM PRESS**

#### Assembly of wheel rims for metro and tram.

This hydraulic wheel rim press was developed to client specifications. The press is used to assemble wheels in wheel rims with intermediate rubber blocks fitted. These blocks are for travel comfort.

At assembly, a large cone is used to pull the wheel into the wheel rim hydraulically. The cone ensures that the rubber blocks are pressed together in a controlled manner after which the wheel fits easily.

**Objective:** The wheel and wheel rim must align perfectly to prevent vibrations in the vehicle.

- 3 Clamping arms
- · Automatic centring
- · Operation: from separately placed operating panel
- · Other tonnage, design and functionality on request













# BETEX®

# Notes



## WORKBENCH

## **BETEX MOBILIFT**



A correct working height and room for the feet allows for a good working posture, with back straight, the worktop close to the body.

Workbench too low. No room for feet under the worktop.

The Betex Mobilift is a modern design adjustable bench with a unique one-arm lifting principle.

The bench is mobile yet stable.

The use of a hydraulic pump means no cables on the work floor

All these characteristics make the Mobilift very popular in workshops, so that it soon becomes indispensable.

# The Mobilift work benches are available in 2 types: capacity 400 or 1000 kg.

## **ADVANTAGES:**

- Very stable, therefore very suitable as a workbench.
- Extra safe due to the lack of a 'scissors' movement.
- Wooden worktop prevents work from slipping.
- 2 lockable drawers.
- Easy operation
- Promotes a good working posture!

# THE IDEAL WORKBENCH IN YOUR WORKSHOP

Type Art. no.	H400 260400	H1000 261000		
Carrying capacity	400 kg	1000 kg		
Dimensions in lowest position (lxwxh)	1500x950x620	1450x860x620		
Worktop dimensions (lxw)	1220x800	1220x800		
Working height: minimum	620	670		
maximum	1160	1160		
Height adjustment	Hydraulic foot pump	Hydraulic foot pump		
Security devices	check valve	check valve		
Base/frame	2 castors with brake 2 rigid casters Ø 160, wheel width 50	2 castors with brake 2 rigid casters Ø 160, wheel width 50		
Wheel basis width length	630 1080	630 1080		
Tool drawers (lxwxh) (2 pcs with padlock)	500x300x100	500x300x100		
(dimensions in mm)				

# BETEX

# BETEK SE HYDRAULIC POWERS

## **SAFETY TIPS**

1. Choose the right ram.



You must know the weight of what you intend to lift and choose a ram with at least 20% more capacity. Be aware of possible load shift requiring more capacity at any particular lifting point.

2. Check each component.





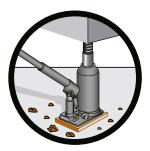
Check each component before you set up your hydraulic system. Do not use damaged or worn components. Turn them in for repair or replacement.

3. Safety instructions



Read all warning labels and instructions. Operating instructions must be understood before using equipment. Never remove labels from equipment. Replace missing, worn or damaged labels. Always wear safety goggles and protective clothing when using hydraulic equipment.

4. Fully support each jack or ram at its base.





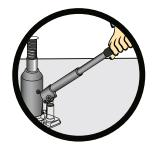
Every jack or ram, whether used individually or in a system, should be completely supported on a solid, firm, non-sliding foundation capable of supporting the load.

5. Fill oil reservoirs with cylinder retracted.



Fill pump to recommended level. Only fill when connected cylinder is fully retracted.

6. Know how your hydraulics work.





Do not use extensions or cheater bars on hydraulic jacks or hand pumps to raise a load.

7. Centre the load on the lifting point.





The load must be centred on the ram, or equally distributed on multiple rams. Off-centre loading can result in the ram slipping out and loss of the load.

8. Distribute load evenly when using multiple rams.





For multiple ram lifts, you must be able to determine the location and number of lifting points that will allow the load to be evenly distributed to all the rams. This is called load balance. Size, centre of gravity and load geometry must be considered in order to correctly determine load balance.

# BETEX

# BETEX SON

## **SAFETY TIPS**

### 9. Support load.



Place blocking or cribbing under the load as you raise it. Each time you raise it higher, insert more blocking. Position yourself in a manner that will keep you clear of the load, and will not allow your hands or other body parts between the load and the cribbing.





**10.** Do not use rams as permanent supports. Hydraulic rams are not meant to be used as permanent supports, but are designed to lift and lower. If you need to hold the load for any length of time, cribbing or Betex locknut cylinders should be used.





11. Connecting the hydraulics.

When making connections with quick couplers, make sure the couplings are fully engaged. Threaded connections, such as fittings, gauges, etc., must be securely tightened and leak free. Never use excessive tightening force that may distort the fittings or strip the thread profile.





12. Avoid extreme heat or weld splatter.
Weld splatter will damage plunger rods and hoses.
Hydraulic fluid can ignite if vaporized or exposed to high temperatures.

## 13. Disconnecting the hydraulics.





Never attempt to disconnect hydraulic hoses, fittings or couplers under pressure. Unload the ram, open the release screw on the hand pump and shift or open all hydraulic controls several times. If the system includes a gauge, double check the gauge to ensure pressure has been completely released

## **14.** Do not carry or drag pumps and rams by their hoses.





Dragging or carrying rams or pumps by a connected hose can damage the couplers and hoses. Using damaged couplers and hoses can be dangerous.

#### 15. Keep hydraulic hoses free of obstructions.





Do not drop sharp or heavy objects on hose. Keep hose out of heavy traffic areas. Avoid internal damage to hose wire strands. Applying pressure to a damaged hose may cause it to rupture. Avoid sharp bends and kinks when routing hydraulic hoses.





STEP 1: Choose a hydraulic cylinder that suits the application best. What you need to consider:

- How many cylinders are required for this application?
   What push or pull tonnage is required per cylinder?
   Note: always choose a cylinder with a tonnage rating of 20% or more than what is required.
- 2. Does the cylinder need to be massive or hollow?
- 3. What stroke length is required?
- 4. Does the cylinder need to fit within limited-clearance work areas? What is the installation phase?
- 5. Must the cylinder push, pull or both?
  - Single acting cylinders push
  - Double acting cylinders push and pull
- 6. Is the weight of the cylinder important and affecting material choice: steel or aluminium?
- Cylinders with swivel caps are available if the cylinder needs to withstand off-center loads. (JLLC series, NSSS 10, 25 ton)
- Locking collars are available if the lifted load needs to be supported for longer periods of time.

## STEP 2: Choose a hydraulic pump, that matches the selected cylinder, consider:

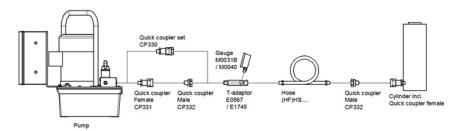
- 1. Do you prefer a hand, foot, air, or electric powered pump?
- 2. How much oil capacity is required? (= oil capacity x no. of cylinders)
- 3. How fast must the pump be?
- 4. What is the frequency of the application?
- 5. Single- or double-acting?
- 6. Is the weight of the pump important?
- 7. Available air- or electric supply?

#### **STEP 3:** Choose necessary hydraulic accessories, consider:

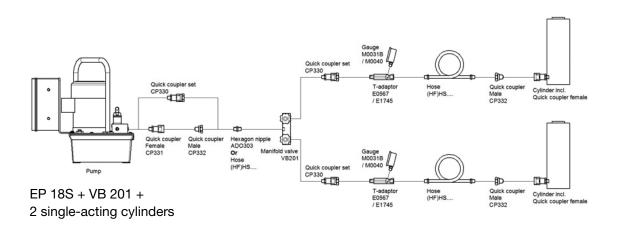
- 1. Required hose length and number
- 2. Coupling sets for coupling and uncoupling
- 3. Gauge with T-adapter
- 4. Manifold valve
- 5. Extra hydraulic oil

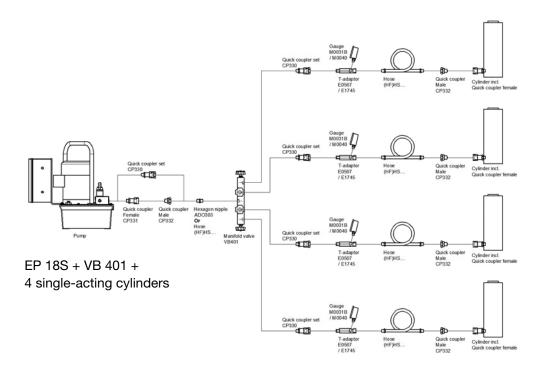






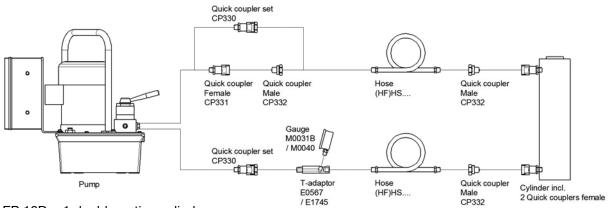
EP 18S + single-acting cylinder



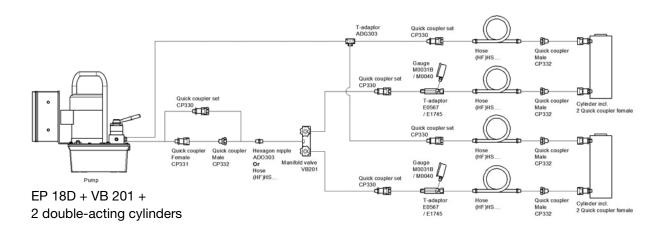


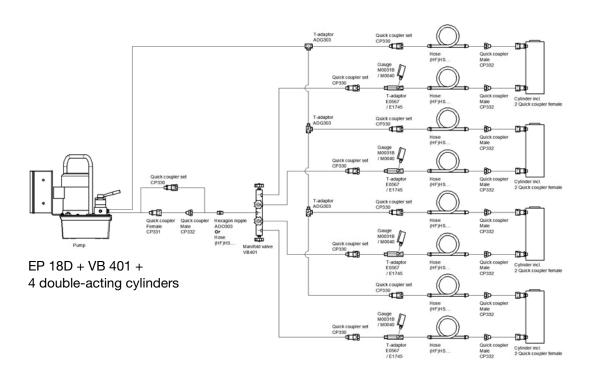






EP 18D + 1 double-acting cylinder









											Cylii	nder cap	pacity (t	ons)								
Туре	Oil cap. (cm3)	pressure stage	5	10	12	15	20	25	30	50	60	75	100	150	200	250	300	400	500	600	800	1000
PB 350	350	two stage																				
PB 600	600	two stage																				
PB 700	700	two stage																				
HC 1500	1500	two stage																				
HC 2000	2000	two stage																				
HC 2500	2500	two stage																				
AHP 701	350	two stage																				
AHP 702	1000	two stage																				
AHP 703	2000	two stage																				
AHP 703D	2000	two stage																				
HP 35	3500	two stage																				
HP 35D	3500	two stage																				
HP 80	8000	two stage																				
HP 80D	8000	two stage																				
FHB 350	350	two stage																				
FHB 600	700	two stage																				
FHB 700	700	two stage																				
AP 921	750	two stage																				
AP 1600S	1600	two stage																				
AP 1600D	1600	two stage																				
AP 3000S	3000	two stage																				
AP 3000D	3000	two stage																				
AP 8000S	8000	two stage																				
AP 8000D	8000	two stage																				
EP 13S	3000	two stage																				
EP 13D	3000	two stage																				
EP 18S	8000	two stage																				
EP 18D	8000	two stage																				
EP 18SS	8000	two stage																				
EP 18DS	8000	two stage																				
EP 211S	11000	two stage																				
EP 211D	11000	two stage																				
EP 211SS	11000	two stage																				
EP 211DS	11000	two stage																				
EP 320S	15000	two stage																				
EP 320D	15000	two stage																				
EP 420S	15000	two stage																				
EP 420D	15000	two stage																				

Generally recommended Marginal, check requirements Not recommended for most applications

# BETEX



## **SHIMS**

## BETEX SOLID STAINLESS STEEL SHIMS Precut stainless steel shims for fast, simple and precise machine alignment.

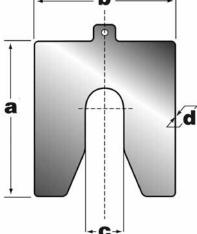
- Available in 6 difference sizes and 11 thicknesses.
- Packed in sets of 10 shims.
- High-quality, non-corroding material.
- The shim's thickness is etched on each shim.
- 31 standard combinations in handy carrying cases.
- Suitable for reuse.

### Your advantages:

- You have the right size available for immediate use.
- The shims have been smoothed and have no burrs.
- Precise machine alignment helps you get the best machine performance.
- Stock control is now simpler and easier to verify.
- Now also available in 2 and 3 mm thickness!



Packed in sets of 10 shims.



# Sizes of solid shims (AISI 304)

	Art. no. p	ackage	a mm	b mm	c mm	d mm	bolt size
	B035005Mn	10	35	30	9	0.05	M8
	B035010Mp	10	35	30	9	0.10	M8
M	B035020Mr	10	35	30	9	0.20	M8
1	B035025Ms	10	35	30	9	0.25	M8
N	B035040Mt	10	35	30	9	0.40	M8
l i	B035050Mu	10	35	30	9	0.50	M8
_	B035070Mv	10	35	30	9	0.70	M8
	B035100Mw	10	35	30	9	1.00	M8
	B0500025Ak	10	50	50	13	0.025	M12
	B050005An	10	50	50	13	0.05	M12
	B050010Ap	10	50	50	13	0.10	M12
	B050020Ar	10	50	50	13	0.20	M12
<b> </b>	B050025As	10	50	50	13	0.25	M12
A	B050040At	10	50	50	13	0.40	M12
	B050050Au	10	50	50	13	0.50	M12
	B050070Av	10	50	50	13	0.70	M12
	B050100Aw	10	50	50	13	1.00	M12
	B050200Ax	10	50	50	13	2.00	M12
	B050300Ay	10	50	50	13	3.00	M12
	B0750025Bk	10	75	75	21	0.025	M20
	B075005Bn	10	75	75	21	0.05	M20
	B075010Bp	10	75	75	21	0.10	M20
	B075020Br	10	75	75	21	0.20	M20
В	B075025Bs	10	75	75	21	0.25	M20
	B075040Bt	10	75	75	21	0.40	M20
	B075050Bu	10	75	75	21	0.50	M20
	B075070Bv	10	75	75	21	0.70	M20
	B075100Bw	10	75	75	21	1.00	M20
	B075200Bx	10	75	75	21	2.00	M20
	B075300By	10	75	75	21	3.00	M20

	Art. no. pa	ackage	а	b	С	d	bolt
	Art. 110. pe	ackaye	a mm	mm	mm	mm	size
	B1000025Ck	10	100	100	32	0.025	M30
	B100005Cn	10	100	100	32	0.05	M30
	B100010Cp	10	100	100	32	0.10	M30
	B100020Cr	10	100	100	32	0.20	M30
	B100025Cs	10	100	100	32	0.25	M30
C	B100040Ct	10	100	100	32	0.40	M30
	B100050Cu	10	100	100	32	0.50	M30
	B100070Cv	10	100	100	32	0.70	M30
	B100100Cw	10	100	100	32	1.00	M30
	B100200Cx	10	100	100	32	2.00	M30
	B100300Cy	10	100	100	32	3.00	M30
	B1250025Dk	10	125	125	45	0.025	M42
	B125005Dn	10	125	125	45	0.05	M42
	B125010Dp	10	125	125	45	0.10	M42
	B125020Dr	10	125	125	45	0.20	M42
	B125025Ds	10	125	125	45	0.25	M42
D	B125040Dt	10	125	125	45	0.40	M42
	B125050Du	10	125	125	45	0.50	M42
	B125070Dv	10	125	125	45	0.70	M42
	B125100Dw	10	125	125	45	1.00	M42
	B125200Dx	10	125	125	45	2.00	M42
	B125300Dy	10	125	125	45	3.00	M42
	B200005En	10	200	200	55	0.05	M52
	B200010Ep	10	200	200	55	0.10	M52
	B200020Er	10	200	200	55	0.20	M52
_	B200025Es	10	200	200	55	0.25	M52
E	B200040Et	10	200	200	55	0.40	M52
	B200050Eu	10	200	200	55	0.50	M52
	B200070Ev	10	200	200	55	0.70	M52
	B200100Ew	10	200	200	55	1.00	M52
	B200200Ex	10	200	200	55	2.00	M52
	B200300Ey	10	200	200	55	3.00	M52

# BETEX®











## 31 standard combinations in handy carrying case (other combinations on request)

	Number of shir	ns per seri	es / case i	n various	sizes in m	m							Total
Art. no	Thickness:	0.025 C	0.05 ase type:	0.10	0.20	0.25	0.40	0.50	0.70	1.00	2.00	3.00	Total per case
B020210	AB 10/9		10	10	10	10	10	10	10	10	10		180
B020230	AB 10/10		10	10	10	10	10	10	10	10	5	5	180
B020240	AB 10/11	10	10	10	10	10	10	10	10	10	5	5	200
B020220	AB 20/9		20	20	20	20	20	20	20	20	10		340
B020250	AB 20/10		20	20	20	20	20	20	20	10	5	5	320
B020260	AB 20/11	20	20	20	20	20	20	20	20	10	5	5	360
B020310	BC 10/9		10	10	10	10	10	10	10	10	10		180
B020330	BC 10/10		10	10	10	10	10	10	10	10	5	5	180
B020340	BC 10/11	10	10	10	10	10	10	10	10	10	5	5	200
B020320	BC 20/9		20	20	20	20	20	20	20	20	10		340
B020350	BC 20/10		20	20	20	20	20	20	20	10	5	5	320
B020360	BC 20/11	20	20	20	20	20	20	20	20	10	5	5	360
B020410	CD 10/9		10	10	10	10	10	10	10	10	10		180
B020430	CD 10/10		10	10	10	10	10	10	10	10	5	5	180
B020440	CD 10/11	10	10	10	10	10	10	10	10	10	5	5	200
B020420	CD 20/9		20	20	20	20	20	20	20	20	10		340
B020450	CD 20/10		20	20	20	20	20	20	20	10	5	5	320
B020460	CD 20/11	20	20	20	20	20	20	20	20	10	5	5	360
B020110	ABC 10/9		10	10	10	10	10	10	10	10	10		270
B020100	ABC 10/10		10	10	10	10	10	10	10	10	5	5	270
B020140	ABC 10/11	10	10	10	10	10	10	10	10	10	5	5	300
B020120	ABC 20/9		20	20	20	20	20	20	20	20	10		510
B020130	ABC 20/10		20	20	20	20	20	20	20	10	5	5	480
B020150	ABC 20/11	20	20	20	20	20	20	20	20	10	5	5	540
B020019	ABCD 10/9		10	10	10	10	10	10	10	10	10		360
B020030	ABCD 10/10		10	10	10	10	10	10	10	10	5	5	360
B020040	ABCD 10/11	10	10	10	10	10	10	10	10	10	5	5	400
B020029	ABCD 20/9		20	20	20	20	20	20	20	20	10		680
B020031	ABCD 20/10		20	20	20	20	20	20	20	10	5	5	640
B020032	ABCD 20/11	20	20	20	20	20	20	20	20	10	5	5	720
B020600	E 10/10		10	10	10	10	10	10	10	10	5	5	90





## **SHIMS**

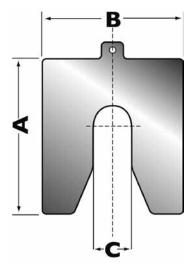
## BETEX PEEL-OFF HARD BRASS OR STAINLESS STEEL SHIMS

- Laminated pre-cut shims (peel-off)
  Made of high-quality hard brass or stainless steel to prevent corrosion
  Available in 7 sizes
- 12 peel-off layers (8 x 0.1 mm and 4 x 0.05 mm)
- Burr-free with specially rounded corners
- They always fit! Simply peel off until the right thickness is obtained

## Size of peel-off shims in mm

Art. no.	Material	Package	A mm	B mm	C mm	Bolt size
8125005	HMS	10	35	30	9	M8
812502	HMS	10	50	50	13	M12
8125035	HMS	10	75	75	21	M18
812504	HMS	10	100	100	32	M27
8125045	HMS	10	125	125	45	M36
812506	HMS	10	200	200	55	M52

Art. no.	Material	Package	A mm	B mm	C mm	Bolt size
8125505	STAINLESS STEEL	10	35	30	9	M8
812552	STAINLESS STEEL	10	50	50	13	M12
812553	STAINLESS STEEL	10	75	75	21	M18
812554	STAINLESS STEEL	10	100	100	32	M27
8125545	STAINLESS STEEL	10	125	125	45	M36
812556	STAINLESS STEEL	10	200	200	55	M52



## Size of peel-off shims in mm

Art. no.	Material	Dimensions mm
812508	HMS	610 x 1220 x 1.00
812558	STAINLESS STEEL	610 x 1220 x 1.00



TIP!

Use in combination with: Toe jacks, page 113-114 Spreaders, page 116





## SHAFT ALIGNMENT COMPUTERS

## LASER KIT SHAFT ALIGNMENT SYSTEM

The Fixturlaser Laser Kit consists of two wireless sensor units utilizing two line lasers. The use of line lasers minimizes setup time. To make it even easier, the sensors come pre-mounted on its fixtures and are pre-set to the most common setup.

The free software runs on an iOs or Android tablet, or phone, guiding the user through the entire alignment process. The user interface is entirely graphical and uses no text, no language barriers to overcome.

The software leaves you without any doubt how your machine is aligned and when your job is completed. Reporting is automatic and contains all relevant information.

The Fixturelaser is designed to be used with the free Laser Kit App.





Technical details	
Art. nr.:	780328
Case:	
Weight incl. all parts case	2.75 kg
Dimensions mm (lxwxh)	357x305x96 mm
Displayed resolution	0.01 mm
Sensor units:	
Weight	156 g
Dimensions mm (lxwxh)	139x79x40 mm
Measurement distance	70 mm - 850 mm
Detector	PSD (single axis)
Detector area	8.5 x 0.9 mm (0.3 x 0.4 inch)
Measurement accuracy	3% +/- 0.01 mm
Inclinometer accuracy	+/- 2°
Wireless communication	Bluetooth tranceiver with multi-drop capability
Shaft brackets:	
Shaft diameter	ø 30 - 150 mm
Rods	2 pcs 150 mm

## TIP!

Use in combination with: Betex toe jacks, page 113 -114 Betex spreaders, page 116 Betex shims, page 140 -142



## SHAFT ALIGNMENT COMPUTERS

## **EASY-LASER® E420**

Easy-Laser® is used to align pumps and motors for all types of installations in a variety of industries. Correctly set-up and aligned machines are necessary to reduce energy consumption and achieve optimum service life.

#### Easy-Laser® E420 sets a new standard

in entry level laser systems for shaft alignment. Wireless measuring units, a large 5.7" colour display and an IP65-rated design that withstands harsh environments. These are the features you would normally only find in more expensive systems. Simply put, Easy-Laser® E420 has everything an entry level system should have, and more. Take the next step into wireless freedom!

Using Easy-Laser® E420 makes it easy to measure both horizontal and vertical/flange-mounted machines.



#### What you can measure and align:

**Horizontal machines:** horizontally mounted machines often consist of a pump and a motor, but can also include other types of machines such as gearboxes and compressors.

**Vertical/flange-mounted machines:** vertical and flange-mounted machines, e.g. pumps, motors, gear boxes.

Art nr.: 780326



### Advantages E420 and E540:

- · Easy to learn and use.
- Compact measuring units for use on most machine designs.
- All wireless units with integrated rechargeable battery.
- Large 5.7" colour display.
- Programs with both symbols and text = easy to understand.
- TruePSD technology with unlimited resolution.
- Dual PSD, dual laser beams and dual inclinometers for superior control and accuracy.

- 3 year warranty gives assurance.
- Fast service and support. 48-hours Express service if necessary.
- Low overall costs during the entire lifecycle of the product, for example calibration, accessories, etc.

#### Extra E540:

- Produce PDF reports directly from the Display unit and save to USB memory.
- Expandable / Adaptable. A range of accessories means that you can adapt the measurement system to your needs, now and in the future.

#### EASY-LASER® E540 wireless

Easy-Laser® is a cost effective investment that will pay itself back quickly by eliminating unplanned downtime, and reducing energy consumption and the need for spare parts. Simply efficient!

Easy-Laser® E540 is a precise and competent alignment system for your rotating machinery. Easy-Laser® E540 provides the ideal balance between performance and price allowing you to create the best conditions to operate your machinery economically and problem-free:

- Alignment of horizontal and vertical/flange mounted machines.
- Keep track of machinery status with vibration level check\*.
- Check the prerequisites for a correct alignment before aligning, e.g. bearing play and soft foot.
- Measure and align in three easy steps.
- Document the result.
- Art nr.: 780317







#### **BELT ALIGNMENT COMPUTERS**

#### **BTA EASY-LASER D90**

Easy-Laser® D90 pulley alignment system is installed in a few seconds, and the laser line that is projected on the targets clearly shows how to adjust the machines. The laser line allows you to quickly ascertain and correct the misalignment. The tool has targets that can be read out "visually" and which give excellent degrees of accuracy that are sufficient for most users. If, in the future, you wish to have the option of digital readouts with the corresponding advantages, you can add a digital detector.

Applications: Suitable for most types of belts/chain drives			
Art. no.	7803103		
Dimensions (wxdxh)	145 x 86 x 30 mm		
Material	ABS plastic		
Weight	270 grams		
Pulley diameters	60 mm diameter and bigger		
Operating range	maximum 10 metres		



#### **BTA DIGITAL EASY-LASER E180**

#### Wireless and digital system for the alignment of pulleys

The Easy-Laser® E180 allows even more accurate and efficient alignment of sheaves/pulleys! Easy-Laser® is unique to the market in being able to offer digital read off. Digital readings allow greater precision, and combined with one of our display units\*, make it easier to follow the belt manufacturer's tolerances and results are documented directly as PDF. This is a unique characteristic that gives advantages in the long term, not least in the service life of belts and sheaves/pulley.

- Compared with old measurement methods, it is this way of more accurately and efficiently align, since both the horizontal and the vertical alignment take place at the same time.
- Easily operated by one person.
- For all types of drives/pulleys, such as:
   V-belts, flat belts, timing belts and chain drives.
- Measure range: up to 3 meter between transmitter and detector.



# TIP! Use in combination with Betex toe jacks, page 113 -114 Betex spreaders, page 116 Betex shims, page 140 -142

Technical data Easy-Laser E180 BTA		Art. no. 7803180	
1 Laser transmitter	1 Detector		
2 Targets	1 Charger (100-240V AC)		
1 Carrying case	270 x 225 x 80 mm (10.6"x8.8"x3.1) + 1 Manual		
Laser transmitter		Detector unit	
Sheave diameters	Ø60 mm (2.5") and larger	Measurement distance	Up to 3 m (9.8") between Transmitter + Detector
Laser class	2	Measurement range	Axial offset: ±3 mm (0.12"). Angular value: ±8°
Output power	< 1mW	Display type	Yellow OLED 96x96 pixels
Laser wavelength	635 - 670mm	Connection	Bluetooth Wireless Technology
Beam angle	60°	Battery type / operation	Li-Po / 5 hours continuously
Accuracy	Laser plane - Reference plane	Material	ABS-plastics / Anodized Aluminium
	Parallelity: <0.05°, Offset <0,2 mm (0.008")	Dimensions	WxHxD: 95x95x36 mm (3.7x3.7x1.4")
Battery type	1xR6 (AA) 1,5 V (8 h battery operation)	Weight (without Batteries)	190 g (6.7 oz)
Material	ABS-plastics/Hard anodized Aluminium		
Dimensions	WxHxD: 145x86x30 mm		
Weight	270 g (9.5 oz)		

<sup>\*</sup>The display unit is not supplied as standard with the Easy-Laser E180.



#### **BELT ALIGNMENT COMPUTERS**

#### PAT PULLEY ALIGNMENT LASER

The PAT pulley alignment laser is the definitive solution for all your pulley alignment jobs!

Because the belts' grooves are used as reference points, you can see instantly whether the pulleys are correctly aligned or not.

The PAT is supplied with two spring-loaded laser units that can be mounted in the pulley grooves.

The PAT also has standard tapers allowing the lasers to be mounted on most standard gauges (A-E 6 mm - 40 mm). Other gauges are available as accessories.

The use of two laser units makes it very easy for the user to determine the adjustment required, e.g. whether to correct a parallel error or an angular error. You can see in no time whether your pulleys are correctly aligned.





Specifications:		
Art. no.	780700	
Material	anodised aluminium	
Dimensions	61 x 76 x 60 mm (lxhxw)	
Weight	0.64 kg	
Battery type	2) AAA batteries	
Operating range	from 15.2 mm to 609.6 mm	
Laser	class 2	
Pulley diameters	76 mm diameter and bigger	

TIP!
Use in combination with
Betex toe jacks, page 113 -114
Betex spreaders, page 116
Betex shims, page 140 -142



# BETEX

# BETEX

### **Monitoring**

#### **BETEX BEARING CHECKER**





#### **ADVANTAGES:**

- Proactive approach to maintenance
- Useful and economical complement to your maintenance toolbox
- No specialized training
- Potential problem sources can be detected well before damage is detectable by heat or vibration
- Easy-to-operate with clear symbols on display
- Art nr.: 80322

### An economic three- in-one-instrument for on-site condition monitoring.

Bearing Checker is unique, being the first portable, pocketsize instrument (weight 185 g, size 158 x 62 x 30 mm) for evaluated shock pulse measurement. It can be operated using push buttons and you can enter the required data manually. Besides shock pulses, Bearing Checker measures machine surface temperature with infrared light, and can also be used as an electronic stethoscope for listening to machine sounds.

The instrument can be used on most rotating machinery, in a diversity of industrial environments,

#### such as:

- · electric motors
- fans
- pumps

#### Bearing Checker - your affordable expert

Take your maintenance to the next level with this easy to use and affordable instrument for checking bearing condition.



# BETEX®



### **Monitoring**

#### BETEX VIBCHECKER VIBRATION MONITORING



### VibChecker: portable and user friendly vibration measurement

VibChecker is a light and compact-sized instrument for vibration measurement in the 10-1000 Hz. Measurement results are immediately and automatically evaluated against ISO standards. Green - yellow - red LEDs indicate vibration severity and a real time FFT spectrum is produced for easy pattern recognition. Results can be stored for documentation and follow-up.

With its built-in probe, easy button operation and clear symbols, VibChecker is an all set to go instrument; just point the probe and measure to locate vibration-related problems.

# Vibration monitoring: a cost-effective strategy Vibration monitoring is a cost-effective predicative maintenance tool. In most cases, vibration measurement can detect a problem long before damage to the machine is done. The repair of equipment failing while in service is many times costlier than planned repairs made possible through vibration monitoring.

#### VibChecker: minding your machinery

Machine vibration is the cause of many problems in industrial equipment. Integrated in your normal maintenance activities, periodic vibration measurement with VibChecker will go a long way to help keep your equipment operational. VibChecker combines handiness and ease of use with cost effectiveness and durability. Suited to both new and experienced users, VibChecker covers the basic vibration monitoring needs of your maintenance organization.

Art nr.: 780201











### **Monitoring**

#### LASER THERMOMETERS

Our digital laser thermometers are ideal for fast and safe measurement of liquids, gases, and many other substances, also suitable for temperature measurements of motors, brake systems, heating systems, etc. The built-in laser pointer can determine the correct measuring point distance, measured value can then be within half a second read and recorded automatically.

#### The thermometers all have:

- · Backlit display
- Precision 0.1°C
- Automatic "hold" function
- Readable temperature of 0.1°C
- · Measurement in Celsius or Fahrenheit

#### BETEX 1220 - LASER THERMOMETER UP TO 300°C

- Measurement range: -50°C 300°C
- Fast response time (within 0.9 sec.)
- Dimensions: 155 x 50 x 72mm
- Battery type: 2 AAA batteries (incl.)
- Weight: 68 grArt nr.: 610020

#### BETEX 1230 - LASER THERMOMETER UP TO 380°C

- Measurement range: -50°C 380°C
- Max. height: 1500mm
- Fast response time (within 0.5 sec.)
- Dimensions: 153 x 101 x 43 mm Incl. batteries
- Weight: 147.50 grArt nr.: 610030

#### BETEX 1250 - LASER THERMOMETER UP TO 1000°C

- Measurement range: -50°C 1000°C
- Max. height: 1500mm
- Fast response time (within 0.1 sec.)
- Dimensions: 260 x 155 x 54 mm
- Incl. 9V battery, carrying case, instruction manual
- Weight: 295 grArt nr.: 610030

#### BETEX 1300 - LASER THERMOMETER UP TO 1370°C

- Measurement range: -100°C 1370°C
- · Also suitable for surface measurements
- Dimensions: 120 x 68 x 31mm
- Incl. 9V battery, canvas bag, instruction manual
- Weight: 112 grArt nr.: 610002





### **Monitoring**

#### **DECIBEL METER / TACHOMETER / STETHOSCOPE**

#### **DECIBEL METER - SOUND METER**

With this professional microprocessor controlled sound level meter you can accurately measure the volume. The meter is carried out in a robust ABS housing and is designed such that it is to handle comfortably. The instruments feature an extra large display with digit height 20 mm. The meters also have a hold function to hold the measurement data on the display and has the capability to carry out measurement interval, wherein the time between each measurement can be set up. In these measurements, the time, and sensitivity to be selected independently. Also, it is possible to store the highest value automatically.

#### **BETEX 1500**

Measuring range: 30 - 130 dB (A)
Frequency: 31.5 Hz - 8500 Hz

Resolution: 0.1 dBAC adapter connector

Dimensions: 260 x 69 x 32 mm

Weight: 270 grArt nr.: 610150

#### Includes:

Microprocessor controlled sound meter

Wind cap for microphone

 PE storage case and instruction guide

Battery

#### RFTFX 1510

• Measuring range: 40 - 130 dB (A)

• Frequency: 31.5 Hz - 8500 Hz

Resolution: 0.1 dBAC adapter connector

• Dimensions: 260 x 69 x 32 mm

Weight: 350 grArt nr.: 610151

#### Includes:

Microprocessor controlled sound meter

Wind cap for microphone

 PE storage case and instruction guide

Standard

Battery

#### **Betex 1620 - DIGITAL LASER TACHOMETER**

This digital laser tachometer is very suitable for maintenance and servicing of engines, rotating equipment and machines.

- 5-digit 10 mm LCD display.
- Test range of measurement: 5 to 99,999 rpm.
- Display: 0.1 r.p.m. at 0.5 to 999,99 r.p.m.
- Display:1.0 r.p.m. above 1000 r.p.m.
- Reading: 1 x second.
- Accuracy: +/- 0.5 %
- Measuring distance 50 to 300 mm.
- Memory: last, maximum and minimum measured value.
- Dimensions: 72 x 190 x 37 mm.

Weight 250 grArt nr.: 520820

#### Includes:

- 3 reflective strips.
- Carrying case and instruction manual.
- 9V battery

#### **BETEX ELS14 ELECTRONIC STETHOSCOPE SET**

A simple method to detect machine failure in a noisy environment. For preventive system maintenance with stethoscope. Applications include checking the operational status of valves, injectors, electric relays, pumps, lubrication systems, shafts, drivetrains and bearings.

The meausuring probe tip is placed against the machine housing. The sound level can be adjusted. The speakers are integrated in a headphone which reduces the ambient noise effectively.

- Temperature range: 0°C to + 55°C.
- Strong housing in black ABS moulding.
- Lightweight, with 290 mm measuring probe tip, only 300 grams.
- Alkaline 9V battery provides a long operating time, approx. 30 hours in normal use.
- Includes: headphone and bag
- Meausuring rod: 60 mm and 290 mm
- Dimensions: 205 x 50 x 40 mm
- Art nr.: 6500015





# BHHX®



# BHHX®





